Leading Age Ziegler CAPITAL :: INVESTMENTS :: ADVICE Z 6

The nation's 200 largest not-for-profit senior living multi-sites, government-subsidized housing multi-sites and single campuses



2019

16th Anniversary Edition



0 200 200 200 200 200 200 200 200



Producing the LZ 200


Our 6,000+ members and partners include not-for-profit organizations representing the entire field of aging services, 38 state partners, 100s of businesses, consumer groups, foundations, and research partners. LeadingAge is also a part of the Global Ageing Network (formerly IAHSA), which spans 30 countries across the globe. LeadingAge is a 501(c)(3) tax exempt charitable organization focused on education, advocacy, and applied research. Ziegler is one of the nation's leading underwriters of financing for notfor-profit senior living providers. Ziegler offers creative, tailored solutions to its senior living clientele, including investment banking, financial risk management, merger and acquisition services, investment management, seed capital, FHA/HUD, capital and strategic planning, sponsorship transitions, as well as senior living research, education, and communication.

LeadingAge 2519 Connecticut Avenue, NW Washington, DC 20008-1520 (202) 783-2242 www.LeadingAge.org

Ziegler One North Wacker Drive, Suite 2000 Chicago, IL 60606 (800) 366-8899 www.ziegler.com

LeadingAge Ziegler 200. The nation's 200 largest not-for-profit multi-site senior living organizations. ISBN 1-930599-13-7 Inclusion in this publication does not indicate endorsement or support of a particular organization, product, or service by LeadingAge. Report Issued October 2019. ©2019 LeadingAge. All rights reserved. ©2019 Ziegler, a division of B. C. Ziegler and Company. All rights reserved.

Table of Contents



2019 LZ 200 5

Welcome Letters Objective

Chapter 1

Understanding the LeadingAge Ziegler 200 Importance of Not-for-Profits The LZ 200 Development

Chapter 2

| The Largest 200 | 14 | Joint Ventures |
|------------------------|----|----------------|
| A Quantitative Listing | 14 | |
| Methodology | 14 | Chapter 5 |
| Key Findings | 16 | Growth and Ch |

100 104

Chapter 3

The LZ 200 Not-for-Profit Multi-site Senior Living Organization Rankings Primary Rankings Over 200

Chapter 4

| Analysis of the Data |
|---------------------------------------|
| Units |
| Communities |
| System Headquarters |
| Metropolitan Statistical Areas (MSAs) |
| Classifications |
| Corporate Name Changes |
| Ratings |
| Revenues |

| 7,9 | Corporate Staff | 112 |
|-----|---|-----|
| 10 | Accreditation | 116 |
| | Staffing | 119 |
| | Affiliations | 122 |
| 11 | Affordable Housing | 126 |
| 11 | Managed Units and Communities | 128 |
| 12 | Assisted and Skilled Composition | 140 |
| | Home and Community-Based Services (HCBS) | 143 |
| | Technology Adoption | 149 |
| 14 | Joint Ventures | 154 |
| 14 | | |
| 14 | Chapter 5 | |
| 16 | Growth and Change | 157 |
| | Pace of Growth: The Largest 25 | 169 |
| | Aggregate Growth | 190 |
| | Future Growth Plans | 194 |
| 18 | Type of Growth: Expansion, New Communities, | |
| 22 | Merger/Acquisition/Affiliation, Disposition | 198 |
| 54 | Growth Charts & Graphs | 215 |
| | Chapter 6 | |
| 58 | Additional Listings | 226 |

| 58 | Additional Listings | 226 |
|----|---|-----|
| 60 | Single-Campus Senior Living Communities | 228 |
| 72 | Largest Individual Campuses | 238 |
| 90 | Affordable Housing Providers | 244 |
| 93 | Systems by Total Market-Rate and Affordable Units | 248 |
| 94 | | |
| 99 | | |

C Leading Age

LeadingAge members take responsibility for raising the bar in our field, as not-for-profit aging services providers. Our mission is to be the trusted voice for aging. We strive to fulfill that commitment through innovation, quality, and excellence. LeadingAge offers a variety of programs and resources, including this report, based on the latest senior living field-related research and knowledge.

A Note from LeadingAge



LeadingAge is pleased to partner with Ziegler to bring you the 16th edition of the LeadingAge Ziegler 200 ("LZ 200").

This publication has become an eagerly anticipated annual report of the largest, most complex, not-for-profit senior living organizations since its inception in 2004. Our 2019 report demonstrates the significant role that LeadingAge member not-for-profit organizations play in the aging services field. From the oldest to the newest, the largest to the smallest, each organization has a unique story that includes commitment, community engagement, stewardship, resilience, and a reputation for going above-and-beyond.

Today, LeadingAge members are creatively addressing complex challenges. Governing boards and senior leaders are engaging in effective strategic planning to reposition, grow, change, partner, innovate, and venture into new service possibilities. The following pages present a snapshot of the longstanding story of our members' enlightened leadership, transformation, and good works. By telling their stories, these organizations are engaged in shared learning – offering their experiences and strategies to the entire field. At the same time, they are helping to increase public understanding of the older adult services provided by our sector.

The LeadingAge Ziegler 200 is not designed to be a qualitative report, nor an endorsement of any specific organization. Each organization ranking represents strong governance and powerful leadership dedicated to quality services and long-term success.

LeadingAge is committed to serving as the trusted voice for aging for all providers in the older adult services field. I thank you for your interest and on-going support of this report.

AMORA DITE

Katie Sloan President and CEO LeadingAge









A Note from Ziegler

We are excited to be celebrating the LeadingAge Ziegler publication's 16th year, as we present data from the largest 200 not-for-profit senior living providers in the country. This year's report, highlighting the 200 largest not-for-profit providers, represents more than 300,000 market-rate units and nearly 1,600 market-rate communities across the entire country. LeadingAge has been the ideal partner for this research initiative and we look forward to seeing providers, industry professionals, and key stakeholders take full advantage of the wealth of information this publication provides.

Each year, we strive to stay on top of the latest trends impacting notfor-profit senior living providers. This year's publication continues to include the core sections with the number of units and communities, but also reveals insight into additional trends in home andcommunity-based services, third-party management, rental Life Plan Communities (LPCs), technology adoption, joint ventures, and future growth plans, to name a few. Growth through campus reinvestment and the continued pace of consolidation are two examples of trends that come to the forefront in the publication data. We would sincerely like to thank the teams at LeadingAge and Ziegler who make this publication possible. We would also like to give a special thanks to all the providers who take the time to share their information and who embrace this publication year after year. As always, if you have any questions or feedback regarding the publication, we encourage you to reach out to us.

Enjoy the 2019 LeadingAge Ziegler 200 publication!



Daniel J. Hermann President & CEO Head of Investment Banking Ziegler



Lin Metracken

Lisa McCracken Director Senior Living Research & Development Ziegler

The Leading Age Ziegler 200



The LeadingAge Ziegler 200 ("LZ 200") began when two organizations recognized the need to examine and better understand the not-for-profit senior living sector: LeadingAge, the nation's largest association of not-for-profit aging service providers in the country, and Ziegler, one of the nation's leading underwriters of financing for not-for-profit senior living providers.¹

In response to the growing industry and the value of this report, in 2014, it grew from the LZ 100 to the LZ 150 and to the LZ 200 in 2018. The combined expertise of LeadingAge and Ziegler yields a reliable, useful, and valuable source of information.

The 2019 LeadingAge Ziegler 200 lists the largest not-for-profit systems providing aging services through senior living in the United States, in order of total owned market-rate units, as of **December 31, 2018.**

By sharing this current data, our goal is to illustrate the size of the notfor-profit segment of the senior living sector, in order to better raise awareness of the characteristics and overall trends of growing systems. Through this data, we also hope to further the understanding and delivery of successful senior living.

¹2018 ranking data and amounts provided by Thomson Reuters as of 12/31/18.

Chapter 1

Understanding the LeadingAge Ziegler 200

Importance of Not-for-Profits

A crucial difference between not-for-profits and other businesses is the approach of not-for-profits in decision-making and ongoing reinvestment of revenue back into the organizations. Many businesses begin with questions such as: how do we ensure a reasonable return for our shareholders?

A properly focused not-for-profit organization asks, how can we reinvest revenues for the betterment of the entire community and what is best for the residents and clients we serve?

Not-for-profits can be found practically everywhere in America–rural communities, suburban communities, metropolitan areas, and inner-city neighborhoods. Founded to address unmet social needs in the broader community, most not-for-profits have a common willingness to find a way to meet the needs of their communities. Not-for-profits seek to provide outreach programs that deal with the most pressing–and often changing–social issues of a diverse population, including older adults, at-risk children and families, unmet needs in surrounding communities, and others who are facing challenges.



LeadingAge believes not-for-profit services are some of the best social services in the country because of their passion and commitment to the not-for-profit philosophy. This dedicated enthusiasm of not-for-profits has inspired boards of directors, attracted volunteers and devoted staffs, and led to groundbreaking innovations in the way we care for the elderly. A mission-driven philosophy of service with dignity and respect for the person is the inherent benefit the families, residents, and clients of not-forprofit senior living communities have found (whether independent living, assisted living, nursing care, memory support, or home and communitybased services).

Many not-for-profit providers rose from modest beginnings more than a century ago into vital community resources today. In fact, listed in the LeadingAge Ziegler 200 rankings are nearly 50 organizations that were founded more than 100 years ago! These organizations continue to build legacies of caring, giving, and selflessness while expanding their capabilities and honing their skills -- striving to provide quality service for generations to come.




The LeadingAge Ziegler 200 (LZ 200)

The genesis of the LZ 200 research was to quench a thirst for answers related to the growth of not-for-profit systems. Ziegler had compiled extensive, but primarily anecdotal, information about not-for-profit senior living, gleaned through its experience in working with specific organizations. While useful, this information did not represent the not-forprofit senior living sector collectively. Ziegler had a host of questions it wished to answer for itself, its clients, and those interested in investing in the senior living sector, such as who are the largest senior living providers in the nation, how quickly are systems growing, and what trends are taking place with the type of growth.

By assembling and presenting the combined data and knowledge of LeadingAge and Ziegler, the LZ 200 publication answers many of these questions. From its inception, the creation of the LZ 200 was an innovative move for those involved with not-for-profit senior living. To our knowledge, listing the largest not-for-profit senior living systems by the number of units they own and operate, representing the number of residents they serve, rather than by their financial success, created a new way of ordering systems, providing a fresh perspective on what was previously understood as a known market. The journey in creating and updating the LZ 200 annually has provided a wealth of data by which to understand and analyze the characteristics of senior living system providers' growth and change.

The organizations in the LZ 200 have made strategic decisions over the years, sometimes to expand to serve a broader community, while other times to dispose of communities and reposition a portfolio of properties and markets served. The LZ 200 is only the beginning of a profile of providers who are delivering services to the elderly community, both residential and home-based. Thousands of not-for-profit providers are playing an important role in the United States. We embrace each organization's contribution to the populations it serves. Regardless of an organizations size, not-for-profits are strong in numbers and bound by shared values.





Chapter 2



The Largest 200

A Quantitative Listing

LeadingAge and Ziegler are not the first to develop a listing of organizations or companies. Many common listings include qualitative factors, such as "best" or "worst" or "most successful." Other listings are based on quantitative, objective measures alone. Following the footsteps of other well-known listings, the LZ 200 also uses a quantitative means of listing. The LZ 200 lists not-for-profit multi-site organizations based on the total number of senior living units (excluding government-subsidized [affordable] units) that each system owns and operates. The **Primary Ranking** is ranked by size–based on total units–carrying no qualitative value judgment in the ranking. Size does not connote quality, nor does it connote financial strength. Both LeadingAge and Ziegler want users of the data to see the LZ 200 as a statement of fact, not as an endorsement.

Methodology

Defining a Multi-site Organization

For the purposes of the LZ 200 listing and analyses, a multi-site organization, or system, is defined as **a LeadingAge-member not-for**

profit organization that owns and operates senior living on more than one campus. While it is understood that systems may also manage units they do not own, these managed, non-owned units are subject to frequent change and are therefore not included in the total unit count compiled in the LZ 200 Primary Ranking. However, we offer an examination of the extent to which the LZ 200 organizations manage units they do not own. (Chapter 4: Analysis of Data)

It is also understood that an organization may consider itself a system if they own, for example, a nursing home on one side of the street with independent living units on the other; or an organization may have multiple community types nearby and may market these communities independent of one another. While these types of organizations–with properties contiguous or in close proximity–were not considered systems in the first publication (2004), upon reconsideration we began to include them in subsequent publications (e.g., Willow Valley Communities [PA]).

It should be noted that systems composed primarily of governmentsubsidized (affordable) housing have been intentionally excluded from the primary LZ 200 listing. Additional rankings of affordable housing providers are included in Chapter 6 of the report. In previous years, systems that were comprised primarily of acute or post-acute services or health care systems were also excluded. Beginning with the 2016 report, additional systems were included to reflect not-for-profit health systems that have a separate division, or ministry, with a distinct focus on operating as a senior living system. Two examples of such a system are Ascension Senior Living and Trinity Health Senior Communities.

Compiling the Listing

The LeadingAge Directory of Members was a critical source in compiling the first ranking in the 2004 publication. Using the list of multi-community sponsors in the directory, Ziegler compiled a listing of providers and ranked the list by each organization's total senior living units (excluding government-subsidized (affordable) housing units, which are, as mentioned earlier, ranked in a list of their own later in this publication).

For each organization, Ziegler attempted to trace its history of growth, starting with the date of inception. The pattern of growth for each system is created by recording the year in which change occurred-by expanding existing communities, building new communities, acquiring existing communities, or disposing of communities or units. Websites, official statements from bond offerings, ratings reports, and marketing materials were consulted to determine these changes in the first publication. The LeadingAge membership database is a resource for compilation of the listing, as are other public resources, but subsequent publications have verified data through written confirmations by staff members of the organizations themselves.

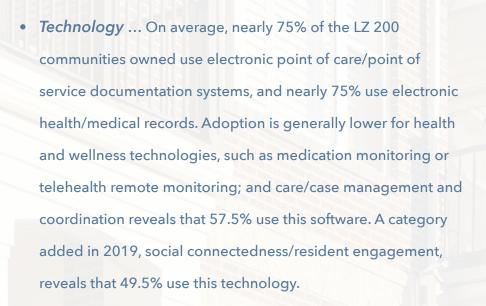
Data used for ranking the 2019 LZ 200 were provided and confirmed ("confirmation") by 177 of the 200 organizations. Eight confirmations were received from the "Over 200," the organizations ranked from 201 to 211. Although the information used for the compilation of the LZ 200 was provided in the majority of cases by the organizations themselves, some organizations cannot trace their histories to the degree of accuracy preferred for the LZ 200 analyses. In such cases, historical information has been extrapolated and the current information validated. For those analyses where detail was unavailable, unit mix in prior years with uncertain histories was approximated based on the most recent current data mix. The LZ 200's listing can be tabulated by any one of the variables tracked for the systems. Again, in no way should readers construe the ranking in any of the categories as a measure of quality, value, or endorsement.

Key Findings

- An understanding of size ... The systems range from 20,513 units to 402 units.
- Information on unit mix ... The 10 largest providers of senior living represent nearly 30% of the total number of units for all systems in LZ 200.
- An appreciation of the rate of growth ... In the last 10 years, the average annual growth rate in total units was 2.8%, with independent living and assisted living growth each year, but a decline in the number of nursing care beds. Memory care units are becoming an increasingly important component of the annual unit counts, with 75% of the LZ 200 offering specialized memory care units.
- Insights into type of growth ... The LZ 200 have grown primarily through expansion within existing campuses. At the same time, organizations continue to dispose of dated nursing homes or financially stressed communities.

Recent years have also seen an uptick in the number of organizations growing through affiliation, acquisition or merger.

- Home and community-based services ... Growth is also taking place in the form of home-based services, such as home health, home care, adult-day care, continuing care at home (CCaH) programs, and PACE (Program for All-Inclusive Care for the Elderly). Of the LZ 200, approximately 50% offer some type of home and community-based services to non-residents. This year, the CCaH model, is now offered by slightly more than 10% of the LZ 200 (2% less than last year).
- A glimpse of the geography ... The systems provide market-rate senior living in 48 states. Pennsylvania hosts the highest number of system headquarters in the LZ 200 with 29. Minnesota has the largest total number of communities, with 233.



Joint Ventures and Partnerships ... Slightly more than 30% of LZ 200 organizations are engaged in a formal joint venture, most commonly with another provider, a health system, or a home health/home care agency. This is slightly less than the 33% reported in 2017. Four out of 10 providers also indicated that they are engaged in a formal health care reform contract, whether it be an Accountable Care Organization (ACO) or a Bundled Payment Agreement (BPA). This figure has grown steadily over the past few years from roughly 24% in 2014 to 41% in 2018.

Chapter 3

The LZ 200 Not-for-Profit Multi-Site Senior Living Organization Rankings

Data can be 'analyzed' across a variety of time periods: one year, five years, 10 years, or more. The growth of some LZ 200 organizations may be most dramatic across a five-year period; others may have changed more across a 10-year period. However, nearly every listing of this sort focuses on annual change. Therefore, the **Primary Ranking** (Chart 3-1a) of the LZ 200 is by total senior living units with the 2019 and 2018 rank shown. (Charts 3-1b-d rank the organizations by market-rate independent living units, assisted living units, and nursing care beds). When the 2019 Rank is referenced in subsequent charts, this refers to the Primary Ranking of multi-site organizations.

Additionally, given the increase to the largest 200 in the 2018 publication, the "Over 200" connotes a different meaning than in previous years when the rankings ended at 100. The "Over 200" in the current publication represent organizations ranked 201 through 211 as of 12/31/2018. The 2019 Rank column displays the numerical ranking of each system according to its 12/31/18 data within the LZ 200 for each of the four listings: 1) Total Senior Living Units, i.e., the **Primary Ranking** (Chart 3-1a); 2) Total Independent Living Units (Chart 3-1b); 3) Total Assisted Living Units (Chart 3-1c); and 4) Total Nursing Care Beds (Chart 3-1d). An organization's ranking in each respective listing may change depending on the composition of its mix of independent living units to assisted living units to nursing care beds within its system of communities.

The 2018 Rank shows the numerical ranking of the listed organization in last year's publication (according to its 12/31/17 data) listing of the same type. The organizations that show "**NR**" (Not Ranked) were not included in the LZ 200 rankings for 2018. Also note that with the increase to the largest 200 in the 2018 publication, the "Over 200" connotes a different meaning than in previous years when the rankings ended at 100. The "Over 200" in the current publication represent organizations ranked 201 through 217 as of 12/31/2018. **System Name**. The **Primary Ranking** uses the system name at the time of the publication. The listings throughout identify organizations who have had name changes. These are displayed with the new name '**fka**' (formerly known as) or '**nka**' (now known as) and then previous name. See Chapter 4 for additional information on these specific organizations.

State. This field notes the location of the system's corporate headquarters.For example, Volunteers of America provides senior living in multiple states.The state shown for this organization is Virginia (VA), the location of its headquarters.

Units (as of 12/31/18). The systems listed in the 2019 LZ 200 are ranked by totaling the units owned by the system in each of three primary types of senior living as of 12/31/18. Managed communities that are not owned are discussed later in the publication (Chapter 4) and are not included in the total community count compiled in the LZ 200 Primary Ranking. Government-subsidized (affordable housing) units are also excluded from this count, but are presented for each of the LZ 200 organizations in subsequent listings (Chapter 6). 200

Total. The Total column is the sum of the units listed in each of the three different levels of care (described in more detail below). This total is the variable by which the LZ 200 is ranked for the **Primary Ranking**.

Independent living units (ILU) units may be composed of apartments, duplexes, triplexes, quadplexes, villas, or single-family homes. Typically, residents in independent living units pay a combination of a monthly fee and one-time entrance fee. (Note: some residents own these units, but this type of equity model represents a very small number of the independent living units within the LZ 200.) Those who pay a monthly fee will usually receive services such as housekeeping, maintenance, dining, security, and lawn maintenance.

Assisted living units (ALU) bridge the gap between independent living and nursing home care. Trained employees provide supportive care to residents who are unable to live independently and require assistance with activities of daily living (ADLs), including management of medications, bathing, dressing, toileting, ambulating, and eating. Personal Care or Residential Care Units (PCU/RCU) are included in the overall ALU total for LZ 200 organizations. These units share similarities with ALUs but are not licensed as such.

Nursing care beds (NCB) provide care for those who need rehabilitative care or can no longer live independently because of a chronic physical or mental condition that requires round-the-clock nursing care. Meals, laundry, housekeeping, and medical services are provided. In most cases, these units are licensed for Medicaid and/or Medicare reimbursement.

Many of the not-for-profit organizations have combined independent living, nursing, and/or assisted living on one campus. These campuses are typically called continuing care retirement communities, or Life Plan Communities (LPCs) (described in more detail below). Most of the organizations in the LZ 200 have Life Plan Communities within their portfolios; however, for purposes of unit rankings, the units within Life Plan Communities are counted by level of care.



Communities (as of 12/31/18). Over the years, various terms have been used to describe a senior living property: site, location, facility, campus, and community. A high rise on a limited acreage parcel does not fit the term "campus." A scattering of buildings, offering various levels of care, across extended acreage does not fit the term "facility." We believe the best all-encompassing word to use is "community." The communities examined are life plan communities (**LPC**), independent living communities (**IL**), assisted living communities (**AL**), and nursing homes (**NH**). It is important to note that a single Life Plan Community may include ILU (independent living units), and/or ALU (assisted living units), and/ or NCB (nursing care beds), but will contain at least independent living and nursing care. The Life Plan Community's resident payment plans may

include entrance fees, condo/co-op, and/or rental programs. Generally the majority of the Life Plan Community's units are not NCB. The systems listed in the LZ 200 are ranked by totaling the communities owned by the system in these four key areas: LPCs, IL, AL, and NH.

The Over 200. The LZ 200 stops at the 200th largest not-for-profit system, leaving some senior living systems just beyond the list's cut-off. The "Over 200" is a listing of the systems tracked by Ziegler and sorted alphabetically and determined by size.

| 2019 Rank | 8 Rank | | | | Uni (as of 12/ | | | | | nmunitie 12/31/ | | |
|-----------|--------|---|-------|--------|-------------------|-------|-------|-------|-----|--------------------|----|----|
| 2019 | 2018 | System Name | State | Total | ILU | ALU | NCB | Total | LPC | IL | AL | NH |
| 1 | 1 | National Senior Campuses | MD | 20,513 | 17,764 | 1,556 | 1,193 | 16 | 16 | 0 | 0 | 0 |
| 2 | 2 | The Evangelical Lutheran Good Samaritan Society | SD | 16,557 | 5,038 | 2,179 | 9,340 | 153 | 59 | 8 | 9 | 77 |
| 3 | 3 | Acts Retirement Services, Inc. | PA | 8,626 | 6,121 | 980 | 1,525 | 23 | 23 | 0 | 0 | 0 |
| 4 | 4 | Presbyterian Homes and Services | MN | 7,824 | 3,994 | 2,352 | 1,478 | 45 | 15 | 27 | 0 | 3 |
| 5 | 8 | Ascension Living | MO | 7,722 | 1,957 | 1,203 | 4,562 | 32 | 8 | 2 | 3 | 19 |
| 6 | 6 | Trinity Health Senior Communities | MI | 6,377 | 2,228 | 1,102 | 3,047 | 45 | 6 | 17 | 2 | 20 |
| 7 | 5 | Covenant Retirement Communities | IL | 4,901 | 3,116 | 842 | 943 | 17 | 12 | 2 | 2 | 1 |
| 8 | 7 | HumanGood | CA | 4,714 | 2,911 | 887 | 916 | 18 | 17 | 1 | 0 | 0 |
| 9 | 9 | Benedictine Health System | MN | 4,561 | 720 | 1,398 | 2,443 | 34 | 24 | 1 | 4 | 5 |
| 10 | 10 | Retirement Housing Foundation | CA | 4,097 | 2,645 | 841 | 611 | 18 | 9 | 8 | 1 | 0 |
| 11 | 11 | Lifespace, Inc. | IA | 4,014 | 3,011 | 174 | 829 | 12 | 12 | 0 | 0 | 0 |
| 12 | 15 | Westminster Communities of Florida | FL | 3,934 | 2,642 | 511 | 781 | 12 | 10 | 2 | 0 | 0 |
| 13 | 49 | Cassia fka Augustana Care/Elim Care | MN | 3,920 | 522 | 1,512 | 1,886 | 51 | 0 | 5 | 28 | 18 |
| 14 | 12 | The Kendal Corporation | PA | 3,640 | 2,516 | 612 | 512 | 15 | 13 | 2 | 0 | 0 |
| 15 | 13 | Presbyterian Senior Living | PA | 3,601 | 1,920 | 547 | 1,134 | 20 | 12 | 6 | 2 | 0 |
| 16 | 14 | Lutheran Senior Services | MO | 3,560 | 1,679 | 744 | 1,137 | 11 | 8 | 0 | 1 | 2 |
| 17 | 16 | Asbury Communities, Inc. | MD | 3,353 | 2,120 | 501 | 732 | 7 | 7 | 0 | 0 | 0 |
| 18 | 18 | Ohio Living | ОН | 3,309 | 1,747 | 575 | 987 | 13 | 13 | 0 | 0 | 0 |
| 19 | 19 | The Carmelite System, Inc. | NY | 3,129 | 144 | 421 | 2,564 | 17 | 0 | 1 | 2 | 14 |
| 20 | 20 | Pacific Retirement Services, Inc. | OR | 3,084 | 2,311 | 380 | 393 | 9 | 9 | 0 | 0 | 0 |
| 21 | 21 | Front Porch Communities and Services | CA | 2,819 | 2,108 | 193 | 518 | 10 | 5 | 5 | 0 | 0 |
| 22 | 35 | Concordia Lutheran Ministries | PA | 2,712 | 912 | 1,137 | 663 | 14 | 6 | 0 | 6 | 2 |
| 23 | 22 | Otterbein SeniorLife fka Otterbein Senior Lifestyle Choices | ОН | 2,626 | 1,123 | 476 | 1,027 | 15 | 6 | 0 | 0 | 9 |
| 24 | 23 | Springpoint Senior Living Inc. | NJ | 2,546 | 1,753 | 302 | 491 | 9 | 8 | 0 | 0 | 1 |
| 25 | 25 | Masonic Villages of the Grand Lodge of Pennsylvania | PA | 2,509 | 1,566 | 259 | 684 | 5 | 3 | 1 | 0 | 1 |

| Rank | Rank | | | | Uni (as of 12, | | | | | nmuniti 12/31/ | | |
|-----------|------|--|-------|-------|-------------------|-------|-------|-------|-----|-------------------|----|----|
| 2019 Rank | 2018 | System Name | State | Total | ILU | ALU | NCB | Total | LPC | IL | AL | NH |
| 26 | 24 | Volunteers of America | VA | 2,480 | 595 | 868 | 1,017 | 23 | 4 | 2 | 9 | 8 |
| 27 | 26 | Diakon Lutheran Social Ministries | PA | 2,410 | 918 | 531 | 961 | 9 | 9 | 0 | 0 | 0 |
| 28 | 33 | Christian Care | AZ | 2,399 | 1,911 | 420 | 68 | 7 | 0 | 6 | 0 | 1 |
| 29 | 28 | Presbyterian Manors of Mid-America, Inc. | KS | 2,325 | 920 | 563 | 842 | 17 | 16 | 0 | 1 | 0 |
| 30 | 32 | Shell Point Reitrement Community | FL | 2,183 | 1,406 | 449 | 328 | 2 | 2 | 0 | 0 | 0 |
| 31 | 29 | Christian Horizons | MO | 2,181 | 383 | 312 | 1,486 | 13 | 11 | 0 | 1 | 1 |
| 32 | 31 | Senior Quality Lifestyle Corporation | ТХ | 2,139 | 1,236 | 462 | 441 | 6 | 6 | 0 | 0 | 0 |
| 33 | 27 | Ecumen | MN | 2,109 | 376 | 1,391 | 342 | 30 | 0 | 5 | 20 | 5 |
| 34 | 34 | Willow Valley Communities | PA | 2,049 | 1,552 | 214 | 283 | 3 | 3 | 0 | 0 | 0 |
| 35 | 36 | Franciscan Communities, Inc. | IL | 1,945 | 739 | 436 | 770 | 8 | 4 | 1 | 3 | 0 |
| 36 | 37 | Homewood Retirement Centers | MD | 1,838 | 1,115 | 272 | 451 | 5 | 5 | 0 | 0 | 0 |
| 37 | 39 | Greencroft Communities | IN | 1,837 | 639 | 588 | 610 | 9 | 7 | 0 | 2 | 0 |
| 38 | 38 | Transforming Age | WA | 1,817 | 1,177 | 578 | 62 | 14 | 2 | 8 | 4 | 0 |
| 39 | 40 | ArchCare | NY | 1,782 | 0 | 59 | 1,723 | 6 | 0 | 0 | 1 | 5 |
| 40 | 54 | Loretto | NY | 1,684 | 210 | 551 | 923 | 9 | 1 | 2 | 4 | 2 |
| 41 | 44 | National Church Residences | ОН | 1,649 | 851 | 566 | 232 | 9 | 3 | 3 | 3 | 0 |
| 42 | 43 | Covenant Health, Inc. | MA | 1,636 | 0 | 364 | 1,272 | 12 | 0 | 0 | 3 | 9 |
| 43 | 45 | Bethesda Senior Living Communities | СО | 1,621 | 155 | 1,466 | 0 | 18 | 0 | 1 | 17 | 0 |
| 44 | 57 | WesleyLife | IA | 1,594 | 765 | 338 | 491 | 8 | 8 | 0 | 0 | 0 |
| 45 | 46 | Hebrew SeniorLife, Inc. | MA | 1,592 | 659 | 119 | 814 | 4 | 2 | 1 | 0 | 1 |
| 46 | 47 | Presbyterian SeniorCare Network | PA | 1,591 | 396 | 520 | 675 | 7 | 7 | 0 | 0 | 0 |
| 47 | 48 | Covia Communities | CA | 1,589 | 1,076 | 137 | 376 | 6 | 6 | 0 | 0 | 0 |
| 48 | 50 | Lutheran Life Communities | IL | 1,551 | 408 | 360 | 783 | 6 | 4 | 0 | 0 | 2 |
| 49 | 41 | Providence Life Services | IL | 1,526 | 725 | 801 | 0 | 8 | 1 | 4 | 1 | 2 |
| 50 | 53 | Baptist Village Communities | ОК | 1,521 | 939 | 257 | 325 | 12 | 3 | 8 | 1 | 0 |

| 2019 Rank | 8 Rank | | | Units Com (as of 12/31/18) (as of 1 | | | | | | | | |
|-----------|--------|---|-------|--|-----|-----|-----|-------|-----|----|----|----|
| 2019 | 2018 | System Name | State | Total | ILU | ALU | NCB | Total | LPC | IL | AL | NH |
| 51 | 52 | Eskaton | CA | 1,506 | 392 | 688 | 426 | 12 | 1 | 1 | 7 | 3 |
| 52 | 55 | Magnolia Manor, Inc. | GA | 1,483 | 339 | 335 | 809 | 8 | 2 | 4 | 1 | 1 |
| 53 | 56 | Mississippi Methodist Senior Services, Inc. | MS | 1,446 | 788 | 338 | 320 | 12 | 2 | 8 | 0 | 2 |
| 54 | 59 | Presbyterian Homes | IL | 1,411 | 854 | 196 | 361 | 4 | 3 | 1 | 0 | 0 |
| 55 | 61 | Buckner Retirement Services, Inc. | ТХ | 1,398 | 829 | 280 | 289 | 5 | 5 | 0 | 0 | 0 |
| 56 | 42 | Bethesda Health Group, Inc. | MO | 1,396 | 733 | 78 | 585 | 12 | 0 | 6 | 2 | 4 |
| 57 | 60 | United Church Homes, Inc. | ОН | 1,381 | 336 | 275 | 770 | 10 | 5 | 1 | 0 | 4 |
| 58 | 51 | Masonicare | СТ | 1,326 | 651 | 309 | 366 | 6 | 2 | 2 | 1 | 1 |
| 59 | 62 | SantaFe Senior Living Inc. | FL | 1,306 | 876 | 316 | 114 | 3 | 2 | 1 | 0 | 0 |
| 60 | 63 | Lutheran Service Carolinas | NC | 1,302 | 311 | 259 | 732 | 9 | 1 | 1 | 1 | 6 |
| 61 | 67 | Presbyterian Villages of Michigan | MI | 1,270 | 917 | 251 | 102 | 10 | 1 | 7 | 2 | 0 |
| 62 | NR | Immanuel | NE | 1,268 | 645 | 393 | 230 | 17 | 7 | 1 | 7 | 2 |
| 63 | 64 | Wesley Enhanced Living | PA | 1,235 | 629 | 246 | 360 | 6 | 5 | 0 | 1 | 0 |
| 64 | 68 | BHI Senior Living, Inc. | IN | 1,220 | 289 | 611 | 320 | 4 | 4 | 0 | 0 | 0 |
| 65 | 66 | SpiriTrust Lutheran | PA | 1,216 | 557 | 315 | 344 | 6 | 6 | 0 | 0 | 0 |
| 66 | 65 | Friendship Senior Options | IL | 1,215 | 751 | 181 | 283 | 2 | 2 | 0 | 0 | 0 |
| 67 | 69 | American Baptist Homes of the Midwest | MN | 1,200 | 374 | 209 | 617 | 8 | 4 | 1 | 2 | 1 |
| 68 | 78 | Heritage Ministries | NY | 1,195 | 293 | 183 | 719 | 10 | 3 | 2 | 1 | 4 |
| 69 | 58 | Holland Home | MI | 1,184 | 737 | 288 | 159 | 3 | 2 | 0 | 1 | 0 |
| 70 | 70 | Pinnacle Living | VA | 1,175 | 493 | 443 | 239 | 6 | 5 | 0 | 1 | 0 |
| 71 | 71 | LifeSpire of Virginia | VA | 1,171 | 735 | 219 | 217 | 4 | 4 | 0 | 0 | 0 |
| 72 | 72 | Phoebe Ministries | PA | 1,163 | 370 | 259 | 534 | 4 | 4 | 0 | 0 | 0 |
| 73 | 79 | Walker Methodist | MN | 1,140 | 579 | 212 | 349 | 9 | 1 | 4 | 4 | 0 |
| 74 | 73 | Integrace, Inc. | MD | 1,133 | 630 | 228 | 275 | 4 | 3 | 0 | 1 | 0 |
| 75 | 74 | Lutheran SeniorLife | PA | 1,123 | 489 | 192 | 442 | 5 | 2 | 3 | 0 | 0 |

| 2019 Rank | Rank | | | | Uni (as of 12/ | | 1 | Communities (as of 12/31/18) | | | | | | | |
|-----------|------|--|-------|-------|-------------------|-----|-----|---------------------------------|-----|----|----|----|--|--|--|
| 2019 | 2018 | System Name | State | Total | ILU | ALU | NCB | Total | LPC | IL | AL | NH | | | |
| 76 | 86 | Methodist Retirement Communities | ТΧ | 1,088 | 504 | 331 | 253 | 6 | 4 | 1 | 1 | 0 | | | |
| 77 | 75 | Lutheran Homes of South Carolina, Inc. | SC | 1,074 | 410 | 307 | 357 | 5 | 5 | 0 | 0 | 0 | | | |
| 78 | 76 | Eventide | MN | 1,067 | 71 | 442 | 554 | 6 | 5 | 0 | 1 | 0 | | | |
| 79 | 77 | United Methodist Homes | NY | 1,066 | 364 | 271 | 431 | 4 | 3 | 1 | 0 | 0 | | | |
| 80 | 80 | Presbyterian Communities of South Carolina | SC | 1,015 | 412 | 329 | 274 | 6 | 6 | 0 | 0 | 0 | | | |
| 81 | 90 | Saint Therese | MN | 1,009 | 466 | 133 | 410 | 5 | 3 | 0 | 1 | 1 | | | |
| 82 | 83 | Elant | NY | 995 | 148 | 144 | 703 | 6 | 1 | 0 | 1 | 4 | | | |
| 83 | NR | Felician Services, Inc. | IL | 990 | 177 | 268 | 545 | 8 | 2 | 2 | 1 | 3 | | | |
| 84 | 82 | Friendship Villages of St. Louis | МО | 982 | 691 | 83 | 208 | 2 | 2 | 0 | 0 | 0 | | | |
| 85 | 84 | Blue Skies of Texas | ΤX | 980 | 724 | 129 | 127 | 2 | 2 | 0 | 0 | 0 | | | |
| 86 | 87 | Liberty Lutheran Services | PA | 972 | 437 | 318 | 217 | 5 | 4 | 0 | 1 | 0 | | | |
| 87 | 88 | The Presbyterian Homes, Inc. | NC | 970 | 648 | 133 | 189 | 3 | 3 | 0 | 0 | 0 | | | |
| 88 | NR | Baruch Senior Ministries | MI | 957 | 2 | 955 | 0 | 24 | 0 | 0 | 24 | 0 | | | |
| 89 | 92 | Haverland Carter Lifestyle Group | NM | 954 | 414 | 442 | 98 | 4 | 2 | 0 | 2 | 0 | | | |
| 90 | 97 | Oakwood Lutheran Senior Ministries, Inc. | WI | 953 | 621 | 220 | 112 | 2 | 2 | 0 | 0 | 0 | | | |
| 91 | 89 | United Church Homes and Services | NC | 953 | 535 | 90 | 328 | 3 | 3 | 0 | 0 | 0 | | | |
| 92 | 101 | Western Home Services | IA | 950 | 526 | 229 | 195 | 4 | 1 | 2 | 0 | 1 | | | |
| 93 | 91 | Sequoia Living fka Northern California Presbyterian Homes & Services | СА | 946 | 702 | 103 | 141 | 3 | 3 | 0 | 0 | 0 | | | |
| 94 | 93 | The United Methodist Retirement Homes, Inc. | NC | 943 | 633 | 108 | 202 | 3 | 3 | 0 | 0 | 0 | | | |
| 95 | 139 | Wesley fka Wesley Homes | WA | 930 | 592 | 154 | 184 | 3 | 2 | 1 | 0 | 0 | | | |
| 96 | 200+ | Christian Care Communities | KY | 930 | 365 | 160 | 405 | 7 | 5 | 1 | 1 | 0 | | | |
| 97 | 95 | Menno Haven | PA | 918 | 484 | 178 | 256 | 2 | 2 | 0 | 0 | 0 | | | |
| 98 | 96 | Presbyterian Communities & Services | ΤX | 917 | 377 | 208 | 332 | 2 | 2 | 0 | 0 | 0 | | | |
| 99 | NR | St. John's | NY | 916 | 403 | 38 | 475 | 5 | 0 | 2 | 1 | 2 | | | |
| 100 | 94 | Presby's Inspired Life | PA | 915 | 463 | 192 | 260 | 4 | 2 | 0 | 1 | 1 | | | |

| 2019 Rank | Rank | | | | Uni (as of 12 | | | | | nmunitie 12/31/ | | |
|-----------|------|---|-------|-------|------------------|-----|-----|-------|-----|--------------------|----|----|
| 2019 | 2018 | System Name | State | Total | ILU | ALU | NCB | Total | LPC | IL | AL | NH |
| 101 | 147 | Masonic Homes of Kentucky | KY | 895 | 450 | 201 | 244 | 3 | 1 | 1 | 0 | 1 |
| 102 | 102 | Givens Estates | NC | 894 | 673 | 91 | 130 | 2 | 2 | 0 | 0 | 0 |
| 103 | 81 | United Methodist Communities | NJ | 878 | 88 | 542 | 248 | 4 | 1 | 0 | 3 | 0 |
| 104 | 103 | St. Ann's of Greater Rochester, Inc. | NY | 863 | 246 | 75 | 542 | 2 | 2 | 0 | 0 | 0 |
| 105 | 114 | Christian Living Communities | СО | 855 | 464 | 195 | 196 | 4 | 3 | 0 | 1 | 0 |
| 106 | 107 | Goodwin House Incorporated | VA | 850 | 580 | 121 | 149 | 2 | 2 | 0 | 0 | 0 |
| 107 | 104 | Living Branches | PA | 849 | 460 | 246 | 143 | 3 | 2 | 0 | 1 | 0 |
| 108 | 134 | St. Andrew's Resources for Seniors | MO | 839 | 379 | 179 | 281 | 6 | 1 | 2 | 1 | 2 |
| 109 | 109 | The New Jewish Home | NY | 838 | 24 | 0 | 814 | 3 | 0 | 1 | 0 | 2 |
| 110 | 108 | Lutheran Social Ministries of Maryland fka Carroll Lutheran Village | MD | 823 | 639 | 69 | 115 | 2 | 2 | 0 | 0 | 0 |
| 111 | 100 | Ingleside | MD | 820 | 606 | 79 | 135 | 3 | 3 | 0 | 0 | 0 |
| 112 | 106 | Sun Health Senior Living, LLC | AZ | 813 | 634 | 64 | 115 | 3 | 3 | 0 | 0 | 0 |
| 113 | 113 | Luthercare | PA | 810 | 473 | 126 | 211 | 3 | 2 | 0 | 0 | 1 |
| 114 | 115 | Messiah Lifeways | PA | 806 | 439 | 183 | 184 | 2 | 1 | 1 | 0 | 0 |
| 115 | 116 | Simpson Senior Services | PA | 802 | 454 | 170 | 178 | 3 | 3 | 0 | 0 | 0 |
| 116 | 130 | Life Enriching Communities | ОН | 800 | 522 | 134 | 144 | 2 | 2 | 0 | 0 | 0 |
| 117 | 118 | Mather LifeWays | IL | 798 | 665 | 56 | 77 | 3 | 2 | 1 | 0 | 0 |
| 118 | 122 | Wesley Willows | IL | 798 | 536 | 171 | 91 | 2 | 1 | 1 | 0 | 0 |
| 119 | 112 | National Lutheran Communities & Services | MD | 795 | 435 | 180 | 180 | 3 | 0 | 2 | 1 | 0 |
| 120 | 119 | The Ohio Masonic Home | ОН | 788 | 378 | 246 | 164 | 3 | 2 | 0 | 1 | 0 |
| 121 | 121 | Garden Spot Communities | PA | 774 | 569 | 86 | 119 | 2 | 1 | 0 | 0 | 1 |
| 122 | 129 | Sunnyside Communities | VA | 772 | 496 | 142 | 134 | 3 | 3 | 0 | 0 | 0 |
| 123 | 123 | Amsterdam Continuing Care Health System, Inc. | NY | 771 | 229 | 44 | 498 | 2 | 1 | 0 | 0 | 1 |
| 124 | 120 | Lutheran Social Ministries of New Jersey, Inc. | NJ | 769 | 277 | 182 | 310 | 3 | 1 | 0 | 0 | 2 |
| 125 | 127 | Christian Care Centers Inc. | ΤX | 768 | 409 | 232 | 127 | 3 | 3 | 0 | 0 | 0 |

| 2019 Rank | Rank | | | | Uni (as of 12/ | | | Communities (as of 12/31/18) | | | | | | |
|-----------|------|--|-------|-------|-------------------|-----|-----|---------------------------------|-----|----|----|----|--|--|
| 2019 | 2018 | System Name | State | Total | ILU | ALU | NCB | Total | LPC | IL | AL | NH | | |
| 126 | 124 | Samaritas | MI | 768 | 294 | 120 | 354 | 5 | 1 | 2 | 0 | 2 | | |
| 127 | 125 | Grace Inspired Ministries | PA | 767 | 451 | 151 | 165 | 2 | 2 | 0 | 0 | 0 | | |
| 128 | 126 | United Church of Christ Homes | PA | 766 | 267 | 124 | 375 | 6 | 0 | 2 | 0 | 4 | | |
| 129 | 133 | Landis Communities | PA | 748 | 496 | 149 | 103 | 3 | 1 | 1 | 1 | 0 | | |
| 130 | 196 | Brazos Presbyterian Homes Inc. | ТХ | 747 | 425 | 121 | 201 | 3 | 3 | 0 | 0 | 0 | | |
| 131 | 132 | The RiverWoods Group | NH | 742 | 531 | 124 | 87 | 2 | 2 | 0 | 0 | 0 | | |
| 132 | 117 | Cedar Community | WI | 740 | 411 | 203 | 126 | 8 | 0 | 3 | 4 | 1 | | |
| 133 | 111 | Vista Prairie Communities | MN | 736 | 100 | 636 | 0 | 8 | 0 | 0 | 8 | 0 | | |
| 134 | 138 | Moorings Park | FL | 731 | 511 | 114 | 106 | 2 | 2 | 0 | 0 | 0 | | |
| 135 | 136 | Methodist ElderCare Services | ОН | 726 | 337 | 283 | 106 | 3 | 1 | 2 | 0 | 0 | | |
| 136 | 137 | Emerald Communities | WA | 725 | 527 | 92 | 106 | 2 | 2 | 0 | 0 | 0 | | |
| 137 | 99 | Morningside Ministries | ТХ | 707 | 343 | 154 | 210 | 2 | 2 | 0 | 0 | 0 | | |
| 138 | 140 | Christian Health Care Center | NJ | 707 | 329 | 80 | 298 | 5 | 0 | 3 | 1 | 1 | | |
| 139 | 128 | United Methodist Memorial Home | IN | 699 | 188 | 255 | 256 | 3 | 3 | 0 | 0 | 0 | | |
| 140 | 141 | Lutheran Life Villages | IN | 692 | 150 | 115 | 427 | 3 | 1 | 0 | 0 | 2 | | |
| 141 | 143 | Maple Knoll Communities, Inc. | ОН | 686 | 388 | 91 | 207 | 2 | 2 | 0 | 0 | 0 | | |
| 142 | 144 | Sunset Retirement Communities & Services | MI | 681 | 299 | 268 | 114 | 4 | 2 | 0 | 1 | 1 | | |
| 143 | 145 | CRISTA Senior Living | WA | 680 | 382 | 131 | 167 | 2 | 1 | 1 | 0 | 0 | | |
| 144 | 146 | Vincentian Collaborative Services | PA | 675 | 66 | 82 | 527 | 4 | 2 | 0 | 0 | 2 | | |
| 145 | 142 | LifeStream Complete Senior Living, Inc. | AZ | 674 | 369 | 138 | 167 | 4 | 1 | 2 | 0 | 1 | | |
| 146 | 148 | Elder Care Alliance | CA | 658 | 135 | 464 | 59 | 5 | 1 | 1 | 3 | 0 | | |
| 147 | 149 | Albright Care Services | PA | 649 | 289 | 71 | 289 | 2 | 2 | 0 | 0 | 0 | | |
| 148 | 150 | Episcopal SeniorLife Communities | NY | 647 | 334 | 131 | 182 | 9 | 0 | 5 | 3 | 1 | | |
| 149 | NR | Community Wellness Partners, Inc. | NY | 640 | 124 | 0 | 516 | 4 | 0 | 1 | 1 | 2 | | |
| 150 | 131 | Wellspring Lutheran Services | MI | 635 | 125 | 169 | 341 | 9 | 1 | 2 | 2 | 4 | | |

| 2019 Rank | Rank | | | | Uni (as of 12, | | Communities (as of 12/31/18) | | | | | | |
|-----------|------|---|-------|-------|-------------------|-----|---------------------------------|-------|-----|----|----|----|--|
| 2019 | 2018 | System Name | State | Total | ILU | ALU | NCB | Total | LPC | IL | AL | NH | |
| 151 | 155 | United Methodist Retirement Communities, Inc. | MI | 631 | 330 | 216 | 85 | 3 | 2 | 1 | 0 | 0 | |
| 152 | 152 | Chelsea Jewish Lifecare, Inc. | MA | 623 | 3 | 256 | 364 | 6 | 0 | 1 | 2 | 3 | |
| 153 | 154 | Baptist Retirement Homes of North Carolina | NC | 621 | 272 | 140 | 209 | 4 | 2 | 0 | 2 | 0 | |
| 154 | 156 | Smith Senior Living | IL | 612 | 322 | 144 | 146 | 2 | 2 | 0 | 0 | 0 | |
| 155 | 157 | Deaconess Abundant Life Communities | MA | 598 | 377 | 138 | 83 | 5 | 3 | 1 | 1 | 0 | |
| 156 | 158 | Genacross Lutheran Services | ОН | 598 | 142 | 171 | 285 | 4 | 2 | 1 | 0 | 1 | |
| 157 | 159 | St. John's Lutheran Ministries, Inc. | MT | 588 | 145 | 257 | 186 | 5 | 4 | 0 | 1 | 0 | |
| 158 | 160 | Shepherd of the Valley Lutheran Retirement Services | ОН | 587 | 238 | 229 | 120 | 4 | 2 | 1 | 0 | 1 | |
| 159 | 161 | Baptist Homes Society | PA | 584 | 257 | 138 | 189 | 2 | 1 | 1 | 0 | 0 | |
| 160 | 163 | Episcopal Retirement Services | ОН | 576 | 267 | 115 | 194 | 3 | 3 | 0 | 0 | 0 | |
| 161 | 105 | Ebenezer Society | MN | 575 | 0 | 320 | 255 | 8 | 0 | 0 | 5 | 3 | |
| 162 | 164 | Friends Homes, Inc. | NC | 573 | 364 | 100 | 109 | 2 | 2 | 0 | 0 | 0 | |
| 163 | 153 | Porter Hills | MI | 571 | 338 | 132 | 101 | 3 | 0 | 1 | 1 | 1 | |
| 164 | 162 | Sholom | MN | 568 | 154 | 142 | 272 | 5 | 0 | 1 | 2 | 2 | |
| 165 | NR | Havenwood Heritage Heights | NH | 567 | 367 | 63 | 137 | 2 | 2 | 0 | 0 | 0 | |
| 166 | 165 | Episcopal Communities and Services for Seniors | CA | 564 | 436 | 80 | 48 | 3 | 3 | 0 | 0 | 0 | |
| 167 | NR | Bethel | NY | 563 | 170 | 130 | 263 | 5 | 1 | 1 | 1 | 2 | |
| 168 | 168 | Christian Village Communities | ОН | 559 | 221 | 190 | 148 | 2 | 2 | 0 | 0 | 0 | |
| 169 | 169 | Friendly Senior Living | NY | 554 | 298 | 56 | 200 | 3 | 0 | 2 | 0 | 1 | |
| 170 | 170 | Bethany Lutheran Homes, Inc. | WI | 545 | 170 | 252 | 123 | 10 | 2 | 1 | 6 | 1 | |
| 171 | 171 | Church Homes, Inc. | СТ | 542 | 319 | 24 | 199 | 2 | 2 | 0 | 0 | 0 | |
| 172 | NR | Cardinal Ritter Senior Services | МО | 541 | 205 | 90 | 246 | 4 | 1 | 1 | 1 | 1 | |
| 173 | 172 | Medford Leas | NJ | 536 | 393 | 119 | 24 | 2 | 1 | 1 | 0 | 0 | |
| 174 | 173 | Rockwood Retirement Communities | WA | 529 | 365 | 99 | 65 | 2 | 2 | 0 | 0 | 0 | |
| 175 | 174 | EHM Senior Solutions | MI | 529 | 112 | 70 | 347 | 8 | 1 | 3 | 2 | 2 | |

| 2019 Rank | Rank | | | | Uni (as of 12/ | | | Communities (as of 12/31/18) | | | | | | | |
|-----------|------|---|-------|-------|-------------------|-----|-----|---------------------------------|-----|----|----|----|--|--|--|
| 2019 | 2018 | System Name | State | Total | ILU | ALU | NCB | Total | LPC | IL | AL | NH | | | |
| 176 | 175 | The Lutheran Home Association | MN | 525 | 161 | 157 | 207 | 6 | 2 | 1 | 2 | 1 | | | |
| 177 | 178 | Redstone Presbyterian SeniorCare | PA | 507 | 296 | 134 | 77 | 3 | 1 | 2 | 0 | 0 | | | |
| 178 | 176 | United Methodist Homes | CT | 507 | 90 | 297 | 120 | 3 | 1 | 0 | 2 | 0 | | | |
| 179 | NR | Avinity fka Twin Cities City Christian Homes | MN | 505 | 341 | 164 | 0 | 7 | 0 | 5 | 2 | 0 | | | |
| 180 | 85 | Presbyterian Homes of Georgia | GA | 501 | 117 | 89 | 295 | 5 | 2 | 3 | 0 | 0 | | | |
| 181 | 179 | Judson Services, Inc. | ОН | 500 | 227 | 135 | 138 | 2 | 1 | 1 | 0 | 0 | | | |
| 182 | 151 | Bethany St. Joseph Corporation | WI | 497 | 135 | 158 | 204 | 12 | 0 | 5 | 5 | 2 | | | |
| 183 | 180 | The Eliza Jennings Senior Care Network | ОН | 486 | 175 | 89 | 222 | 3 | 1 | 0 | 1 | 1 | | | |
| 184 | 198 | Knute Nelson | MN | 484 | 211 | 180 | 93 | 6 | 0 | 2 | 3 | 1 | | | |
| 185 | 181 | United Methodist Services for the Aging | PA | 480 | 173 | 168 | 139 | 2 | 1 | 1 | 0 | 0 | | | |
| 186 | 182 | Wesley Woods Senior Living | GA | 477 | 361 | 93 | 23 | 10 | 2 | 8 | 0 | 0 | | | |
| 187 | 184 | Presbyterian Homes and Services of Kentucky | KY | 466 | 185 | 0 | 281 | 4 | 0 | 0 | 2 | 2 | | | |
| 188 | 185 | The Loomis Communities | MA | 459 | 359 | 58 | 42 | 3 | 3 | 0 | 0 | 0 | | | |
| 189 | 195 | Allegheny Lutheran Social Ministries | PA | 451 | 203 | 96 | 152 | 3 | 3 | 0 | 0 | 0 | | | |
| 190 | 186 | Beechwood Health Care Center, Inc. | NY | 447 | 110 | 65 | 272 | 3 | 0 | 1 | 1 | 1 | | | |
| 191 | 177 | Michigan Masonic Homes | MI | 442 | 38 | 155 | 249 | 2 | 1 | 0 | 0 | 1 | | | |
| 192 | 187 | Council for Jewish Elderly | IL | 441 | 36 | 165 | 240 | 3 | 0 | 1 | 1 | 1 | | | |
| 193 | 188 | Willow Brook Christian Communities | ОН | 437 | 230 | 123 | 84 | 3 | 2 | 0 | 1 | 0 | | | |
| 194 | NR | Baptist Life Communities | KY | 428 | 150 | 60 | 218 | 5 | 1 | 2 | 0 | 2 | | | |
| 195 | 189 | Skaalen Retirement Services | WI | 421 | 229 | 101 | 91 | 8 | 0 | 4 | 3 | 1 | | | |
| 196 | 192 | A.G. Rhodes | GA | 418 | 0 | 0 | 418 | 3 | 0 | 0 | 0 | 3 | | | |
| 197 | 194 | Parker Health Group, Inc. fka Francis E. Parker Memorial Home, Inc. | NJ | 407 | 0 | 60 | 347 | 5 | 0 | 0 | 1 | 4 | | | |
| 198 | 197 | Colonial Senior Services, Inc. | ОН | 403 | 175 | 100 | 128 | 3 | 2 | 0 | 0 | 1 | | | |
| 199 | 183 | Clark Retirement Community | MI | 402 | 110 | 253 | 39 | 2 | 2 | 0 | 0 | 0 | | | |
| 200 | 190 | SCBMA fka South Carolina Baptist Ministries for the Aging | SC | 402 | 94 | 134 | 174 | 2 | 2 | 0 | 0 | 0 | | | |

| - Rank | IL Rank | | | | Uni (as of 12/ | | | Communities (as of 12/31/18) | | | | | | |
|---------|---------|---|-------|--------|-------------------|-------|-------|---------------------------------|-----|----|----|----|--|--|
| 2019 IL | 2018 | System Name | State | Total | ILU | ALU | NCB | Total | LPC | IL | AL | NH | | |
| 1 | 1 | National Senior Campuses | MD | 20,513 | 17,764 | 1,556 | 1,193 | 16 | 16 | 0 | 0 | 0 | | |
| 2 | 3 | Acts Retirement Services, Inc. | PA | 8,626 | 6,121 | 980 | 1,525 | 23 | 23 | 0 | 0 | 0 | | |
| 3 | 2 | The Evangelical Lutheran Good Samaritan Society | SD | 16,557 | 5,038 | 2,179 | 9,340 | 153 | 59 | 8 | 9 | 77 | | |
| 4 | 4 | Presbyterian Homes and Services | MN | 7,824 | 3,994 | 2,352 | 1,478 | 45 | 15 | 27 | 0 | 3 | | |
| 5 | 5 | Covenant Retirement Communities | IL | 4,901 | 3,116 | 842 | 943 | 17 | 12 | 2 | 2 | 1 | | |
| 6 | 11 | Lifespace, Inc. | IA | 4,014 | 3,011 | 174 | 829 | 12 | 12 | 0 | 0 | 0 | | |
| 7 | 7 | HumanGood | CA | 4,714 | 2,911 | 887 | 916 | 18 | 17 | 1 | 0 | 0 | | |
| 8 | 10 | Retirement Housing Foundation | CA | 4,097 | 2,645 | 841 | 611 | 18 | 9 | 8 | 1 | 0 | | |
| 9 | 15 | Westminster Communities of Florida | FL | 3,934 | 2,642 | 511 | 781 | 12 | 10 | 2 | 0 | 0 | | |
| 10 | 12 | The Kendal Corporation | PA | 3,640 | 2,516 | 612 | 512 | 15 | 13 | 2 | 0 | 0 | | |
| 11 | 20 | Pacific Retirement Services, Inc. | OR | 3,084 | 2,311 | 380 | 393 | 9 | 9 | 0 | 0 | 0 | | |
| 12 | 6 | Trinity Health Senior Communities | MI | 6,377 | 2,228 | 1,102 | 3,047 | 45 | 6 | 17 | 2 | 20 | | |
| 13 | 16 | Asbury Communities, Inc. | MD | 3,353 | 2,120 | 501 | 732 | 7 | 7 | 0 | 0 | 0 | | |
| 14 | 21 | Front Porch Communities and Services | CA | 2,819 | 2,108 | 193 | 518 | 10 | 5 | 5 | 0 | 0 | | |
| 15 | 8 | Ascension Living | MO | 7,722 | 1,957 | 1,203 | 4,562 | 32 | 8 | 2 | 3 | 19 | | |
| 16 | 13 | Presbyterian Senior Living | PA | 3,601 | 1,920 | 547 | 1,134 | 20 | 12 | 6 | 2 | 0 | | |
| 17 | 33 | Christian Care | AZ | 2,399 | 1,911 | 420 | 68 | 7 | 0 | 6 | 0 | 1 | | |
| 18 | 23 | Springpoint Senior Living Inc. | NJ | 2,546 | 1,753 | 302 | 491 | 9 | 8 | 0 | 0 | 1 | | |
| 19 | 18 | Ohio Living | ОН | 3,309 | 1,747 | 575 | 987 | 13 | 13 | 0 | 0 | 0 | | |
| 20 | 14 | Lutheran Senior Services | MO | 3,560 | 1,679 | 744 | 1,137 | 11 | 8 | 0 | 1 | 2 | | |
| 21 | 25 | Masonic Villages of the Grand Lodge of Pennsylvania | PA | 2,509 | 1,566 | 259 | 684 | 5 | 3 | 1 | 0 | 1 | | |
| 22 | 34 | Willow Valley Communities | PA | 2,049 | 1,552 | 214 | 283 | 3 | 3 | 0 | 0 | 0 | | |
| 23 | 32 | Shell Point Reitrement Community | FL | 2,183 | 1,406 | 449 | 328 | 2 | 2 | 0 | 0 | 0 | | |
| 24 | 31 | Senior Quality Lifestyle Corporation | TX | 2,139 | 1,236 | 462 | 441 | 6 | 6 | 0 | 0 | 0 | | |
| 25 | 38 | Transforming Age | WA | 1,817 | 1,177 | 578 | 62 | 14 | 2 | 8 | 4 | 0 | | |

| 2019 IL Rank | IL Rank | | | | Uni (as of 12/ | | | Communities (as of 12/31/18) | | | | | | |
|--------------|---------|--|-------|-------|-------------------|-------|-------|---------------------------------|-----|----|----|----|--|--|
| 2019 | 2018 | System Name | State | Total | ILU | ALU | NCB | Total | LPC | IL | AL | NH | | |
| 26 | 22 | Otterbein SeniorLife fka Otterbein Senior Lifestyle Choices | ОН | 2,626 | 1,123 | 476 | 1,027 | 15 | 6 | 0 | 0 | 9 | | |
| 27 | 37 | Homewood Retirement Centers | MD | 1,838 | 1,115 | 272 | 451 | 5 | 5 | 0 | 0 | 0 | | |
| 28 | 48 | Covia Communities | CA | 1,589 | 1,076 | 137 | 376 | 6 | 6 | 0 | 0 | 0 | | |
| 29 | 53 | Baptist Village Communities | ОК | 1,521 | 939 | 257 | 325 | 12 | 3 | 8 | 1 | 0 | | |
| 30 | 28 | Presbyterian Manors of Mid-America, Inc. | KS | 2,325 | 920 | 563 | 842 | 17 | 16 | 0 | 1 | 0 | | |
| 31 | 26 | Diakon Lutheran Social Ministries | PA | 2,410 | 918 | 531 | 961 | 9 | 9 | 0 | 0 | 0 | | |
| 32 | 67 | Presbyterian Villages of Michigan | MI | 1,270 | 917 | 251 | 102 | 10 | 1 | 7 | 2 | 0 | | |
| 33 | 35 | Concordia Lutheran Ministries | PA | 2,712 | 912 | 1,137 | 663 | 14 | 6 | 0 | 6 | 2 | | |
| 34 | 62 | SantaFe Senior Living Inc. | FL | 1,306 | 876 | 316 | 114 | 3 | 2 | 1 | 0 | 0 | | |
| 35 | 59 | Presbyterian Homes | IL | 1,411 | 854 | 196 | 361 | 4 | 3 | 1 | 0 | 0 | | |
| 36 | 44 | National Church Residences | ОН | 1,649 | 851 | 566 | 232 | 9 | 3 | 3 | 3 | 0 | | |
| 37 | 61 | Buckner Retirement Services, Inc. | TX | 1,398 | 829 | 280 | 289 | 5 | 5 | 0 | 0 | 0 | | |
| 38 | 56 | Mississippi Methodist Senior Services, Inc. | MS | 1,446 | 788 | 338 | 320 | 12 | 2 | 8 | 0 | 2 | | |
| 39 | 57 | WesleyLife | IA | 1,594 | 765 | 338 | 491 | 8 | 8 | 0 | 0 | 0 | | |
| 40 | 65 | Friendship Senior Options | IL | 1,215 | 751 | 181 | 283 | 2 | 2 | 0 | 0 | 0 | | |
| 41 | 36 | Franciscan Communities, Inc. | IL | 1,945 | 739 | 436 | 770 | 8 | 4 | 1 | 3 | 0 | | |
| 42 | 58 | Holland Home | MI | 1,184 | 737 | 288 | 159 | 3 | 2 | 0 | 1 | 0 | | |
| 43 | 71 | LifeSpire of Virginia | VA | 1,171 | 735 | 219 | 217 | 4 | 4 | 0 | 0 | 0 | | |
| 44 | 42 | Bethesda Health Group, Inc. | MO | 1,396 | 733 | 78 | 585 | 12 | 0 | 6 | 2 | 4 | | |
| 45 | 41 | Providence Life Services | IL | 1,526 | 725 | 801 | 0 | 8 | 1 | 4 | 1 | 2 | | |
| 46 | 84 | Blue Skies of Texas | TX | 980 | 724 | 129 | 127 | 2 | 2 | 0 | 0 | 0 | | |
| 47 | 9 | Benedictine Health System | MN | 4,561 | 720 | 1,398 | 2,443 | 34 | 24 | 1 | 4 | 5 | | |
| 48 | 91 | Sequoia Living fka Northern California Presbyterian Homes & Services | CA | 946 | 702 | 103 | 141 | 3 | 3 | 0 | 0 | 0 | | |
| 49 | 82 | Friendship Villages of St. Louis | MO | 982 | 691 | 83 | 208 | 2 | 2 | 0 | 0 | 0 | | |
| 50 | 102 | Givens Estates | NC | 894 | 673 | 91 | 130 | 2 | 2 | 0 | 0 | 0 | | |

| - Rank | IL Rank | | | | Uni (as of 12, | | | Communities (as of 12/31/18) | | | | | | |
|---------|---------|---|-------|-------|-------------------|-------|-------|---------------------------------|-----|----|----|----|--|--|
| 2019 IL | 2018 | System Name | State | Total | ILU | ALU | NCB | Total | LPC | IL | AL | NH | | |
| 51 | 118 | Mather LifeWays | IL | 798 | 665 | 56 | 77 | 3 | 2 | 1 | 0 | 0 | | |
| 52 | 46 | Hebrew SeniorLife, Inc. | MA | 1,592 | 659 | 119 | 814 | 4 | 2 | 1 | 0 | 1 | | |
| 53 | 51 | Masonicare | СТ | 1,326 | 651 | 309 | 366 | 6 | 2 | 2 | 1 | 1 | | |
| 54 | 88 | The Presbyterian Homes, Inc. | NC | 970 | 648 | 133 | 189 | 3 | 3 | 0 | 0 | 0 | | |
| 55 | NR | Immanuel | NE | 1,268 | 645 | 393 | 230 | 17 | 7 | 1 | 7 | 2 | | |
| 56 | 39 | Greencroft Communities | IN | 1,837 | 639 | 588 | 610 | 9 | 7 | 0 | 2 | 0 | | |
| 57 | 108 | Lutheran Social Ministries of Maryland fka Carroll Lutheran Village | MD | 823 | 639 | 69 | 115 | 2 | 2 | 0 | 0 | 0 | | |
| 58 | 106 | Sun Health Senior Living, LLC | AZ | 813 | 634 | 64 | 115 | 3 | 3 | 0 | 0 | 0 | | |
| 59 | 93 | The United Methodist Retirement Homes, Inc. | NC | 943 | 633 | 108 | 202 | 3 | 3 | 0 | 0 | 0 | | |
| 60 | 73 | Integrace, Inc. | MD | 1,133 | 630 | 228 | 275 | 4 | 3 | 0 | 1 | 0 | | |
| 61 | 64 | Wesley Enhanced Living | PA | 1,235 | 629 | 246 | 360 | 6 | 5 | 0 | 1 | 0 | | |
| 62 | 97 | Oakwood Lutheran Senior Ministries, Inc. | WI | 953 | 621 | 220 | 112 | 2 | 2 | 0 | 0 | 0 | | |
| 63 | 100 | Ingleside | MD | 820 | 606 | 79 | 135 | 3 | 3 | 0 | 0 | 0 | | |
| 64 | 24 | Volunteers of America | VA | 2,480 | 595 | 868 | 1,017 | 23 | 4 | 2 | 9 | 8 | | |
| 65 | 139 | Wesley fka Wesley Homes | WA | 930 | 592 | 154 | 184 | 3 | 2 | 1 | 0 | 0 | | |
| 66 | 107 | Goodwin House Incorporated | VA | 850 | 580 | 121 | 149 | 2 | 2 | 0 | 0 | 0 | | |
| 67 | 79 | Walker Methodist | MN | 1,140 | 579 | 212 | 349 | 9 | 1 | 4 | 4 | 0 | | |
| 68 | 121 | Garden Spot Communities | PA | 774 | 569 | 86 | 119 | 2 | 1 | 0 | 0 | 1 | | |
| 69 | 66 | SpiriTrust Lutheran | PA | 1,216 | 557 | 315 | 344 | 6 | 6 | 0 | 0 | 0 | | |
| 70 | 122 | Wesley Willows | IL | 798 | 536 | 171 | 91 | 2 | 1 | 1 | 0 | 0 | | |
| 71 | 89 | United Church Homes and Services | NC | 953 | 535 | 90 | 328 | 3 | 3 | 0 | 0 | 0 | | |
| 72 | 132 | The RiverWoods Group | NH | 742 | 531 | 124 | 87 | 2 | 2 | 0 | 0 | 0 | | |
| 73 | 137 | Emerald Communities | WA | 725 | 527 | 92 | 106 | 2 | 2 | 0 | 0 | 0 | | |
| 74 | 101 | Western Home Services | IA | 950 | 526 | 229 | 195 | 4 | 1 | 2 | 0 | 1 | | |
| 75 | 49 | Cassia fka Augustana Care/Elim Care | MN | 3,920 | 522 | 1,512 | 1,886 | 51 | 0 | 5 | 28 | 18 | | |

| 2019 IL Rank | IL Rank | | | | Uni (as of 12/ | | | Communities (as of 12/31/18) | | | | | | |
|--------------|---------|--|-------|-------|-------------------|-----|-----|---------------------------------|-----|----|----|----|--|--|
| 20191 | 20181 | System Name | State | Total | ILU | ALU | NCB | Total | LPC | IL | AL | NH | | |
| 76 | 130 | Life Enriching Communities | ОН | 800 | 522 | 134 | 144 | 2 | 2 | 0 | 0 | 0 | | |
| 77 | 138 | Moorings Park | FL | 731 | 511 | 114 | 106 | 2 | 2 | 0 | 0 | 0 | | |
| 78 | 86 | Methodist Retirement Communities | ТХ | 1,088 | 504 | 331 | 253 | 6 | 4 | 1 | 1 | 0 | | |
| 79 | 129 | Sunnyside Communities | VA | 772 | 496 | 142 | 134 | 3 | 3 | 0 | 0 | 0 | | |
| 80 | 133 | Landis Communities | PA | 748 | 496 | 149 | 103 | 3 | 1 | 1 | 1 | 0 | | |
| 81 | 70 | Pinnacle Living | VA | 1,175 | 493 | 443 | 239 | 6 | 5 | 0 | 1 | 0 | | |
| 82 | 74 | Lutheran SeniorLife | PA | 1,123 | 489 | 192 | 442 | 5 | 2 | 3 | 0 | 0 | | |
| 83 | 95 | Menno Haven | PA | 918 | 484 | 178 | 256 | 2 | 2 | 0 | 0 | 0 | | |
| 84 | 113 | Luthercare | PA | 810 | 473 | 126 | 211 | 3 | 2 | 0 | 0 | 1 | | |
| 85 | 90 | Saint Therese | MN | 1,009 | 466 | 133 | 410 | 5 | 3 | 0 | 1 | 1 | | |
| 86 | 114 | Christian Living Communities | СО | 855 | 464 | 195 | 196 | 4 | 3 | 0 | 1 | 0 | | |
| 87 | 94 | Presby's Inspired Life | PA | 915 | 463 | 192 | 260 | 4 | 2 | 0 | 1 | 1 | | |
| 88 | 104 | Living Branches | PA | 849 | 460 | 246 | 143 | 3 | 2 | 0 | 1 | 0 | | |
| 89 | 116 | Simpson Senior Services | PA | 802 | 454 | 170 | 178 | 3 | 3 | 0 | 0 | 0 | | |
| 90 | 125 | Grace Inspired Ministries | PA | 767 | 451 | 151 | 165 | 2 | 2 | 0 | 0 | 0 | | |
| 91 | 147 | Masonic Homes of Kentucky | KY | 895 | 450 | 201 | 244 | 3 | 1 | 1 | 0 | 1 | | |
| 92 | 115 | Messiah Lifeways | PA | 806 | 439 | 183 | 184 | 2 | 1 | 1 | 0 | 0 | | |
| 93 | 87 | Liberty Lutheran Services | PA | 972 | 437 | 318 | 217 | 5 | 4 | 0 | 1 | 0 | | |
| 94 | 165 | Episcopal Communities and Services for Seniors | CA | 564 | 436 | 80 | 48 | 3 | 3 | 0 | 0 | 0 | | |
| 95 | 112 | National Lutheran Communities & Services | MD | 795 | 435 | 180 | 180 | 3 | 0 | 2 | 1 | 0 | | |
| 96 | 196 | Brazos Presbyterian Homes Inc. | ТХ | 747 | 425 | 121 | 201 | 3 | 3 | 0 | 0 | 0 | | |
| 97 | 92 | Haverland Carter Lifestyle Group | NM | 954 | 414 | 442 | 98 | 4 | 2 | 0 | 2 | 0 | | |
| 98 | 80 | Presbyterian Communities of South Carolina | SC | 1,015 | 412 | 329 | 274 | 6 | 6 | 0 | 0 | 0 | | |
| 99 | 117 | Cedar Community | WI | 740 | 411 | 203 | 126 | 8 | 0 | 3 | 4 | 1 | | |
| 100 | 75 | Lutheran Homes of South Carolina, Inc. | SC | 1,074 | 410 | 307 | 357 | 5 | 5 | 0 | 0 | 0 | | |

| - Rank | - Rank | | | | Uni (as of 12/ | | | Communities (as of 12/31/18) | | | | | | |
|---------|---------|---|-------|-------|-------------------|-------|-------|---------------------------------|-----|----|----|----|--|--|
| 2019 IL | 2018 IL | System Name | State | Total | ILU | ALU | NCB | Total | LPC | IL | AL | NH | | |
| 101 | 127 | Christian Care Centers Inc. | TX | 768 | 409 | 232 | 127 | 3 | 3 | 0 | 0 | 0 | | |
| 102 | 50 | Lutheran Life Communities | IL | 1,551 | 408 | 360 | 783 | 6 | 4 | 0 | 0 | 2 | | |
| 103 | NR | St. John's | NY | 916 | 403 | 38 | 475 | 5 | 0 | 2 | 1 | 2 | | |
| 104 | 47 | Presbyterian SeniorCare Network | PA | 1,591 | 396 | 520 | 675 | 7 | 7 | 0 | 0 | 0 | | |
| 105 | 172 | Medford Leas | NJ | 536 | 393 | 119 | 24 | 2 | 1 | 1 | 0 | 0 | | |
| 106 | 52 | Eskaton | CA | 1,506 | 392 | 688 | 426 | 12 | 1 | 1 | 7 | 3 | | |
| 107 | 143 | Maple Knoll Communities, Inc. | ОН | 686 | 388 | 91 | 207 | 2 | 2 | 0 | 0 | 0 | | |
| 108 | 29 | Christian Horizons | MO | 2,181 | 383 | 312 | 1,486 | 13 | 11 | 0 | 1 | 1 | | |
| 109 | 145 | CRISTA Senior Living | WA | 680 | 382 | 131 | 167 | 2 | 1 | 1 | 0 | 0 | | |
| 110 | 134 | St. Andrew's Resources for Seniors | MO | 839 | 379 | 179 | 281 | 6 | 1 | 2 | 1 | 2 | | |
| 111 | 119 | The Ohio Masonic Home | ОН | 788 | 378 | 246 | 164 | 3 | 2 | 0 | 1 | 0 | | |
| 112 | 96 | Presbyterian Communities & Services | TX | 917 | 377 | 208 | 332 | 2 | 2 | 0 | 0 | 0 | | |
| 113 | 157 | Deaconess Abundant Life Communities | MA | 598 | 377 | 138 | 83 | 5 | 3 | 1 | 1 | 0 | | |
| 114 | 27 | Ecumen | MN | 2,109 | 376 | 1,391 | 342 | 30 | 0 | 5 | 20 | 5 | | |
| 115 | 69 | American Baptist Homes of the Midwest | MN | 1,200 | 374 | 209 | 617 | 8 | 4 | 1 | 2 | 1 | | |
| 116 | 72 | Phoebe Ministries | PA | 1,163 | 370 | 259 | 534 | 4 | 4 | 0 | 0 | 0 | | |
| 117 | 142 | LifeStream Complete Senior Living, Inc. | AZ | 674 | 369 | 138 | 167 | 4 | 1 | 2 | 0 | 1 | | |
| 118 | NR | Havenwood Heritage Heights | NH | 567 | 367 | 63 | 137 | 2 | 2 | 0 | 0 | 0 | | |
| 119 | 200+ | Christian Care Communities | KY | 930 | 365 | 160 | 405 | 7 | 5 | 1 | 1 | 0 | | |
| 120 | 173 | Rockwood Retirement Communities | WA | 529 | 365 | 99 | 65 | 2 | 2 | 0 | 0 | 0 | | |
| 121 | 77 | United Methodist Homes | NY | 1,066 | 364 | 271 | 431 | 4 | 3 | 1 | 0 | 0 | | |
| 122 | 164 | Friends Homes, Inc. | NC | 573 | 364 | 100 | 109 | 2 | 2 | 0 | 0 | 0 | | |
| 123 | 182 | Wesley Woods Senior Living | GA | 477 | 361 | 93 | 23 | 10 | 2 | 8 | 0 | 0 | | |
| 124 | 185 | The Loomis Communities | MA | 459 | 359 | 58 | 42 | 3 | 3 | 0 | 0 | 0 | | |
| 125 | 99 | Morningside Ministries | TX | 707 | 343 | 154 | 210 | 2 | 2 | 0 | 0 | 0 | | |

| 2019 IL Rank | IL Rank | | | | Unit (as of 12/ | | | Communities (as of 12/31/18) | | | | | | |
|--------------|---------|---|-------|-------|--------------------|-----|-----|---------------------------------|-----|----|----|----|--|--|
| 2019 | 2018 | System Name | State | Total | ILU | ALU | NCB | Total | LPC | IL | AL | NH | | |
| 126 | NR | Avinity fka Twin Cities City Christian Homes | MN | 505 | 341 | 164 | 0 | 7 | 0 | 5 | 2 | 0 | | |
| 127 | 55 | Magnolia Manor, Inc. | GA | 1,483 | 339 | 335 | 809 | 8 | 2 | 4 | 1 | 1 | | |
| 128 | 153 | Porter Hills | MI | 571 | 338 | 132 | 101 | 3 | 0 | 1 | 1 | 1 | | |
| 129 | 136 | Methodist ElderCare Services | ОН | 726 | 337 | 283 | 106 | 3 | 1 | 2 | 0 | 0 | | |
| 130 | 60 | United Church Homes, Inc. | ОН | 1,381 | 336 | 275 | 770 | 10 | 5 | 1 | 0 | 4 | | |
| 131 | 150 | Episcopal SeniorLife Communities | NY | 647 | 334 | 131 | 182 | 9 | 0 | 5 | 3 | 1 | | |
| 132 | 155 | United Methodist Retirement Communities, Inc. | MI | 631 | 330 | 216 | 85 | 3 | 2 | 1 | 0 | 0 | | |
| 133 | 140 | Christian Health Care Center | NJ | 707 | 329 | 80 | 298 | 5 | 0 | 3 | 1 | 1 | | |
| 134 | 156 | Smith Senior Living | IL | 612 | 322 | 144 | 146 | 2 | 2 | 0 | 0 | 0 | | |
| 135 | 171 | Church Homes, Inc. | СТ | 542 | 319 | 24 | 199 | 2 | 2 | 0 | 0 | 0 | | |
| 136 | 63 | Lutheran Service Carolinas | NC | 1,302 | 311 | 259 | 732 | 9 | 1 | 1 | 1 | 6 | | |
| 137 | 144 | Sunset Retirement Communities & Services | MI | 681 | 299 | 268 | 114 | 4 | 2 | 0 | 1 | 1 | | |
| 138 | 169 | Friendly Senior Living | NY | 554 | 298 | 56 | 200 | 3 | 0 | 2 | 0 | 1 | | |
| 139 | 178 | Redstone Presbyterian SeniorCare | PA | 507 | 296 | 134 | 77 | 3 | 1 | 2 | 0 | 0 | | |
| 140 | 124 | Samaritas | MI | 768 | 294 | 120 | 354 | 5 | 1 | 2 | 0 | 2 | | |
| 141 | 78 | Heritage Ministries | NY | 1,195 | 293 | 183 | 719 | 10 | 3 | 2 | 1 | 4 | | |
| 142 | 68 | BHI Senior Living, Inc. | IN | 1,220 | 289 | 611 | 320 | 4 | 4 | 0 | 0 | 0 | | |
| 143 | 149 | Albright Care Services | PA | 649 | 289 | 71 | 289 | 2 | 2 | 0 | 0 | 0 | | |
| 144 | 120 | Lutheran Social Ministries of New Jersey, Inc. | NJ | 769 | 277 | 182 | 310 | 3 | 1 | 0 | 0 | 2 | | |
| 145 | 154 | Baptist Retirement Homes of North Carolina | NC | 621 | 272 | 140 | 209 | 4 | 2 | 0 | 2 | 0 | | |
| 146 | 126 | United Church of Christ Homes | PA | 766 | 267 | 124 | 375 | 6 | 0 | 2 | 0 | 4 | | |
| 147 | 163 | Episcopal Retirement Services | ОН | 576 | 267 | 115 | 194 | 3 | 3 | 0 | 0 | 0 | | |
| 148 | 161 | Baptist Homes Society | PA | 584 | 257 | 138 | 189 | 2 | 1 | 1 | 0 | 0 | | |
| 149 | 103 | St. Ann's of Greater Rochester, Inc. | NY | 863 | 246 | 75 | 542 | 2 | 2 | 0 | 0 | 0 | | |
| 150 | 160 | Shepherd of the Valley Lutheran Retirement Services | ОН | 587 | 238 | 229 | 120 | 4 | 2 | 1 | 0 | 1 | | |

| . Rank | . Rank | | | | Uni (as of 12, | | | Communities (as of 12/31/18) | | | | | | |
|---------|---------|---|-------|-------|-------------------|-------|-------|---------------------------------|-----|----|----|----|--|--|
| 2019 IL | 2018 IL | System Name | State | Total | ILU | ALU | NCB | Total | LPC | IL | AL | NH | | |
| 151 | 188 | Willow Brook Christian Communities | ОН | 437 | 230 | 123 | 84 | 3 | 2 | 0 | 1 | 0 | | |
| 152 | 123 | Amsterdam Continuing Care Health System, Inc. | NY | 771 | 229 | 44 | 498 | 2 | 1 | 0 | 0 | 1 | | |
| 153 | 189 | Skaalen Retirement Services | WI | 421 | 229 | 101 | 91 | 8 | 0 | 4 | 3 | 1 | | |
| 154 | 179 | Judson Services, Inc. | ОН | 500 | 227 | 135 | 138 | 2 | 1 | 1 | 0 | 0 | | |
| 155 | 168 | Christian Village Communities | ОН | 559 | 221 | 190 | 148 | 2 | 2 | 0 | 0 | 0 | | |
| 156 | 198 | Knute Nelson | MN | 484 | 211 | 180 | 93 | 6 | 0 | 2 | 3 | 1 | | |
| 157 | 54 | Loretto | NY | 1,684 | 210 | 551 | 923 | 9 | 1 | 2 | 4 | 2 | | |
| 158 | NR | Cardinal Ritter Senior Services | MO | 541 | 205 | 90 | 246 | 4 | 1 | 1 | 1 | 1 | | |
| 159 | 195 | Allegheny Lutheran Social Ministries | PA | 451 | 203 | 96 | 152 | 3 | 3 | 0 | 0 | 0 | | |
| 160 | 128 | United Methodist Memorial Home | IN | 699 | 188 | 255 | 256 | 3 | 3 | 0 | 0 | 0 | | |
| 161 | 184 | Presbyterian Homes and Services of Kentucky | KY | 466 | 185 | 0 | 281 | 4 | 0 | 0 | 2 | 2 | | |
| 162 | NR | Felician Services, Inc. | IL | 990 | 177 | 268 | 545 | 8 | 2 | 2 | 1 | 3 | | |
| 163 | 180 | The Eliza Jennings Senior Care Network | ОН | 486 | 175 | 89 | 222 | 3 | 1 | 0 | 1 | 1 | | |
| 164 | 197 | Colonial Senior Services, Inc. | ОН | 403 | 175 | 100 | 128 | 3 | 2 | 0 | 0 | 1 | | |
| 165 | 181 | United Methodist Services for the Aging | PA | 480 | 173 | 168 | 139 | 2 | 1 | 1 | 0 | 0 | | |
| 166 | NR | Bethel | NY | 563 | 170 | 130 | 263 | 5 | 1 | 1 | 1 | 2 | | |
| 167 | 170 | Bethany Lutheran Homes, Inc. | WI | 545 | 170 | 252 | 123 | 10 | 2 | 1 | 6 | 1 | | |
| 168 | 175 | The Lutheran Home Association | MN | 525 | 161 | 157 | 207 | 6 | 2 | 1 | 2 | 1 | | |
| 169 | 45 | Bethesda Senior Living Communities | СО | 1,621 | 155 | 1,466 | 0 | 18 | 0 | 1 | 17 | 0 | | |
| 170 | 162 | Sholom | MN | 568 | 154 | 142 | 272 | 5 | 0 | 1 | 2 | 2 | | |
| 171 | 141 | Lutheran Life Villages | IN | 692 | 150 | 115 | 427 | 3 | 1 | 0 | 0 | 2 | | |
| 172 | NR | Baptist Life Communities | KY | 428 | 150 | 60 | 218 | 5 | 1 | 2 | 0 | 2 | | |
| 173 | 83 | Elant | NY | 995 | 148 | 144 | 703 | 6 | 1 | 0 | 1 | 4 | | |
| 174 | 159 | St. John's Lutheran Ministries, Inc. | MT | 588 | 145 | 257 | 186 | 5 | 4 | 0 | 1 | 0 | | |
| 175 | 19 | The Carmelite System, Inc. | NY | 3,129 | 144 | 421 | 2,564 | 17 | 0 | 1 | 2 | 14 | | |

| - Rank | IL Rank | | | | Uni (as of 12/ | | | | | nmuniti 12/31/ | | |
|---------|---------|---|-------|-------|-------------------|-----|-------|-------|-----|-------------------|----|----|
| 2019 IL | 2018 | System Name | State | Total | ILU | ALU | NCB | Total | LPC | IL | AL | NH |
| 176 | 158 | Genacross Lutheran Services | ОН | 598 | 142 | 171 | 285 | 4 | 2 | 1 | 0 | 1 |
| 177 | 148 | Elder Care Alliance | CA | 658 | 135 | 464 | 59 | 5 | 1 | 1 | 3 | 0 |
| 178 | 151 | Bethany St. Joseph Corporation | WI | 497 | 135 | 158 | 204 | 12 | 0 | 5 | 5 | 2 |
| 179 | 131 | Wellspring Lutheran Services | MI | 635 | 125 | 169 | 341 | 9 | 1 | 2 | 2 | 4 |
| 180 | NR | Community Wellness Partners, Inc. | NY | 640 | 124 | 0 | 516 | 4 | 0 | 1 | 1 | 2 |
| 181 | 85 | Presbyterian Homes of Georgia | GA | 501 | 117 | 89 | 295 | 5 | 2 | 3 | 0 | 0 |
| 182 | 174 | EHM Senior Solutions | MI | 529 | 112 | 70 | 347 | 8 | 1 | 3 | 2 | 2 |
| 183 | 186 | Beechwood Health Care Center, Inc. | NY | 447 | 110 | 65 | 272 | 3 | 0 | 1 | 1 | 1 |
| 184 | 183 | Clark Retirement Community | MI | 402 | 110 | 253 | 39 | 2 | 2 | 0 | 0 | 0 |
| 185 | 111 | Vista Prairie Communities | MN | 736 | 100 | 636 | 0 | 8 | 0 | 0 | 8 | 0 |
| 186 | 190 | SCBMA fka South Carolina Baptist Ministries for the Aging | SC | 402 | 94 | 134 | 174 | 2 | 2 | 0 | 0 | 0 |
| 187 | 176 | United Methodist Homes | СТ | 507 | 90 | 297 | 120 | 3 | 1 | 0 | 2 | 0 |
| 188 | 81 | United Methodist Communities | NJ | 878 | 88 | 542 | 248 | 4 | 1 | 0 | 3 | 0 |
| 189 | 76 | Eventide | MN | 1,067 | 71 | 442 | 554 | 6 | 5 | 0 | 1 | 0 |
| 190 | 146 | Vincentian Collaborative Services | PA | 675 | 66 | 82 | 527 | 4 | 2 | 0 | 0 | 2 |
| 191 | 177 | Michigan Masonic Homes | MI | 442 | 38 | 155 | 249 | 2 | 1 | 0 | 0 | 1 |
| 192 | 187 | Council for Jewish Elderly | IL | 441 | 36 | 165 | 240 | 3 | 0 | 1 | 1 | 1 |
| 193 | 109 | The New Jewish Home | NY | 838 | 24 | 0 | 814 | 3 | 0 | 1 | 0 | 2 |
| 194 | 152 | Chelsea Jewish Lifecare, Inc. | MA | 623 | 3 | 256 | 364 | 6 | 0 | 1 | 2 | 3 |
| 195 | NR | Baruch Senior Ministries | MI | 957 | 2 | 955 | 0 | 24 | 0 | 0 | 24 | 0 |
| 196 | 40 | ArchCare | NY | 1,782 | 0 | 59 | 1,723 | 6 | 0 | 0 | 1 | 5 |
| 197 | 43 | Covenant Health, Inc. | MA | 1,636 | 0 | 364 | 1,272 | 12 | 0 | 0 | 3 | 9 |
| 198 | 105 | Ebenezer Society | MN | 575 | 0 | 320 | 255 | 8 | 0 | 0 | 5 | 3 |
| 199 | 192 | A.G. Rhodes | GA | 418 | 0 | 0 | 418 | 3 | 0 | 0 | 0 | 3 |
| 200 | 194 | Parker Health Group, Inc. fka Francis E. Parker Memorial Home, Inc. | NJ | 407 | 0 | 60 | 347 | 5 | 0 | 0 | 1 | 4 |

| ıL Rank | AL Rank | | | | Uni (as of 12/ | | | | | nmunitie 12/31/ | | |
|---------|---------|---|-------|--------|-------------------|-------|-------|-------|-----|--------------------|----|----|
| 2019 AL | 2018 A | System Name | State | Total | ILU | ALU | NCB | Total | LPC | IL | AL | NH |
| 1 | 4 | Presbyterian Homes and Services | MN | 7,824 | 3,994 | 2,352 | 1,478 | 45 | 15 | 27 | 0 | 3 |
| 2 | 2 | The Evangelical Lutheran Good Samaritan Society | SD | 16,557 | 5,038 | 2,179 | 9,340 | 153 | 59 | 8 | 9 | 77 |
| 3 | 1 | National Senior Campuses | MD | 20,513 | 17,764 | 1,556 | 1,193 | 16 | 16 | 0 | 0 | 0 |
| 4 | 49 | Cassia fka Augustana Care/Elim Care | MN | 3,920 | 522 | 1,512 | 1,886 | 51 | 0 | 5 | 28 | 18 |
| 5 | 45 | Bethesda Senior Living Communities | СО | 1,621 | 155 | 1,466 | 0 | 18 | 0 | 1 | 17 | 0 |
| 6 | 9 | Benedictine Health System | MN | 4,561 | 720 | 1,398 | 2,443 | 34 | 24 | 1 | 4 | 5 |
| 7 | 27 | Ecumen | MN | 2,109 | 376 | 1,391 | 342 | 30 | 0 | 5 | 20 | 5 |
| 8 | 8 | Ascension Living | MO | 7,722 | 1,957 | 1,203 | 4,562 | 32 | 8 | 2 | 3 | 19 |
| 9 | 35 | Concordia Lutheran Ministries | PA | 2,712 | 912 | 1,137 | 663 | 14 | 6 | 0 | 6 | 2 |
| 10 | 6 | Trinity Health Senior Communities | MI | 6,377 | 2,228 | 1,102 | 3,047 | 45 | 6 | 17 | 2 | 20 |
| 11 | 3 | Acts Retirement Services, Inc. | PA | 8,626 | 6,121 | 980 | 1,525 | 23 | 23 | 0 | 0 | 0 |
| 12 | NR | Baruch Senior Ministries | MI | 957 | 2 | 955 | 0 | 24 | 0 | 0 | 24 | 0 |
| 13 | 7 | HumanGood | CA | 4,714 | 2,911 | 887 | 916 | 18 | 17 | 1 | 0 | 0 |
| 14 | 24 | Volunteers of America | VA | 2,480 | 595 | 868 | 1,017 | 23 | 4 | 2 | 9 | 8 |
| 15 | 5 | Covenant Retirement Communities | IL | 4,901 | 3,116 | 842 | 943 | 17 | 12 | 2 | 2 | 1 |
| 16 | 10 | Retirement Housing Foundation | CA | 4,097 | 2,645 | 841 | 611 | 18 | 9 | 8 | 1 | 0 |
| 17 | 41 | Providence Life Services | IL | 1,526 | 725 | 801 | 0 | 8 | 1 | 4 | 1 | 2 |
| 18 | 14 | Lutheran Senior Services | МО | 3,560 | 1,679 | 744 | 1,137 | 11 | 8 | 0 | 1 | 2 |
| 19 | 52 | Eskaton | СА | 1,506 | 392 | 688 | 426 | 12 | 1 | 1 | 7 | 3 |
| 20 | 111 | Vista Prairie Communities | MN | 736 | 100 | 636 | 0 | 8 | 0 | 0 | 8 | 0 |
| 21 | 12 | The Kendal Corporation | PA | 3,640 | 2,516 | 612 | 512 | 15 | 13 | 2 | 0 | 0 |
| 22 | 68 | BHI Senior Living, Inc. | IN | 1,220 | 289 | 611 | 320 | 4 | 4 | 0 | 0 | 0 |
| 23 | 39 | Greencroft Communities | IN | 1,837 | 639 | 588 | 610 | 9 | 7 | 0 | 2 | 0 |
| 24 | 38 | Transforming Age | WA | 1,817 | 1,177 | 578 | 62 | 14 | 2 | 8 | 4 | 0 |
| 25 | 18 | Ohio Living | ОН | 3,309 | 1,747 | 575 | 987 | 13 | 13 | 0 | 0 | 0 |

| 2019 AL Rank | AL Rank | | | | Uni (as of 12, | | | | | nmuniti 12/31/ | | |
|--------------|---------|---|-------|-------|-------------------|-----|-------|-------|-----|-------------------|----|----|
| 2019 A | 2018 A | System Name | State | Total | ILU | ALU | NCB | Total | LPC | IL | AL | NH |
| 26 | 44 | National Church Residences | ОН | 1,649 | 851 | 566 | 232 | 9 | 3 | 3 | 3 | 0 |
| 27 | 28 | Presbyterian Manors of Mid-America, Inc. | KS | 2,325 | 920 | 563 | 842 | 17 | 16 | 0 | 1 | 0 |
| 28 | 54 | Loretto | NY | 1,684 | 210 | 551 | 923 | 9 | 1 | 2 | 4 | 2 |
| 29 | 13 | Presbyterian Senior Living | PA | 3,601 | 1,920 | 547 | 1,134 | 20 | 12 | 6 | 2 | 0 |
| 30 | 81 | United Methodist Communities | NJ | 878 | 88 | 542 | 248 | 4 | 1 | 0 | 3 | 0 |
| 31 | 26 | Diakon Lutheran Social Ministries | PA | 2,410 | 918 | 531 | 961 | 9 | 9 | 0 | 0 | 0 |
| 32 | 47 | Presbyterian SeniorCare Network | PA | 1,591 | 396 | 520 | 675 | 7 | 7 | 0 | 0 | 0 |
| 33 | 15 | Westminster Communities of Florida | FL | 3,934 | 2,642 | 511 | 781 | 12 | 10 | 2 | 0 | 0 |
| 34 | 16 | Asbury Communities, Inc. | MD | 3,353 | 2,120 | 501 | 732 | 7 | 7 | 0 | 0 | 0 |
| 35 | 22 | Otterbein SeniorLife fka Otterbein Senior Lifestyle Choices | ОН | 2,626 | 1,123 | 476 | 1,027 | 15 | 6 | 0 | 0 | 9 |
| 36 | 148 | Elder Care Alliance | CA | 658 | 135 | 464 | 59 | 5 | 1 | 1 | 3 | 0 |
| 37 | 31 | Senior Quality Lifestyle Corporation | TX | 2,139 | 1,236 | 462 | 441 | 6 | 6 | 0 | 0 | 0 |
| 38 | 32 | Shell Point Reitrement Community | FL | 2,183 | 1,406 | 449 | 328 | 2 | 2 | 0 | 0 | 0 |
| 39 | 70 | Pinnacle Living | VA | 1,175 | 493 | 443 | 239 | 6 | 5 | 0 | 1 | 0 |
| 40 | 92 | Haverland Carter Lifestyle Group | NM | 954 | 414 | 442 | 98 | 4 | 2 | 0 | 2 | 0 |
| 41 | 76 | Eventide | MN | 1,067 | 71 | 442 | 554 | 6 | 5 | 0 | 1 | 0 |
| 42 | 36 | Franciscan Communities, Inc. | IL | 1,945 | 739 | 436 | 770 | 8 | 4 | 1 | 3 | 0 |
| 43 | 19 | The Carmelite System, Inc. | NY | 3,129 | 144 | 421 | 2,564 | 17 | 0 | 1 | 2 | 14 |
| 44 | 33 | Christian Care | AZ | 2,399 | 1,911 | 420 | 68 | 7 | 0 | 6 | 0 | 1 |
| 45 | NR | Immanuel | NE | 1,268 | 645 | 393 | 230 | 17 | 7 | 1 | 7 | 2 |
| 46 | 20 | Pacific Retirement Services, Inc. | OR | 3,084 | 2,311 | 380 | 393 | 9 | 9 | 0 | 0 | 0 |
| 47 | 43 | Covenant Health, Inc. | MA | 1,636 | 0 | 364 | 1,272 | 12 | 0 | 0 | 3 | 9 |
| 48 | 50 | Lutheran Life Communities | IL | 1,551 | 408 | 360 | 783 | 6 | 4 | 0 | 0 | 2 |
| 49 | 56 | Mississippi Methodist Senior Services, Inc. | MS | 1,446 | 788 | 338 | 320 | 12 | 2 | 8 | 0 | 2 |
| 50 | 57 | WesleyLife | IA | 1,594 | 765 | 338 | 491 | 8 | 8 | 0 | 0 | 0 |

| L Rank | AL Rank | | | | Uni (as of 12/ | | | | | nmuniti 12/31/ | | |
|---------|---------|---|-------|-------|-------------------|-----|-------|-------|-----|-------------------|----|----|
| 2019 AL | 2018 A | System Name | State | Total | ILU | ALU | NCB | Total | LPC | IL | AL | NH |
| 51 | 55 | Magnolia Manor, Inc. | GA | 1,483 | 339 | 335 | 809 | 8 | 2 | 4 | 1 | 1 |
| 52 | 86 | Methodist Retirement Communities | ТХ | 1,088 | 504 | 331 | 253 | 6 | 4 | 1 | 1 | 0 |
| 53 | 80 | Presbyterian Communities of South Carolina | SC | 1,015 | 412 | 329 | 274 | 6 | 6 | 0 | 0 | 0 |
| 54 | 105 | Ebenezer Society | MN | 575 | 0 | 320 | 255 | 8 | 0 | 0 | 5 | 3 |
| 55 | 87 | Liberty Lutheran Services | PA | 972 | 437 | 318 | 217 | 5 | 4 | 0 | 1 | 0 |
| 56 | 62 | SantaFe Senior Living Inc. | FL | 1,306 | 876 | 316 | 114 | 3 | 2 | 1 | 0 | 0 |
| 57 | 66 | SpiriTrust Lutheran | PA | 1,216 | 557 | 315 | 344 | 6 | 6 | 0 | 0 | 0 |
| 58 | 29 | Christian Horizons | MO | 2,181 | 383 | 312 | 1,486 | 13 | 11 | 0 | 1 | 1 |
| 59 | 51 | Masonicare | СТ | 1,326 | 651 | 309 | 366 | 6 | 2 | 2 | 1 | 1 |
| 60 | 75 | Lutheran Homes of South Carolina, Inc. | SC | 1,074 | 410 | 307 | 357 | 5 | 5 | 0 | 0 | 0 |
| 61 | 23 | Springpoint Senior Living Inc. | NJ | 2,546 | 1,753 | 302 | 491 | 9 | 8 | 0 | 0 | 1 |
| 62 | 176 | United Methodist Homes | СТ | 507 | 90 | 297 | 120 | 3 | 1 | 0 | 2 | 0 |
| 63 | 58 | Holland Home | MI | 1,184 | 737 | 288 | 159 | 3 | 2 | 0 | 1 | 0 |
| 64 | 136 | Methodist ElderCare Services | ОН | 726 | 337 | 283 | 106 | 3 | 1 | 2 | 0 | 0 |
| 65 | 61 | Buckner Retirement Services, Inc. | ТХ | 1,398 | 829 | 280 | 289 | 5 | 5 | 0 | 0 | 0 |
| 66 | 60 | United Church Homes, Inc. | ОН | 1,381 | 336 | 275 | 770 | 10 | 5 | 1 | 0 | 4 |
| 67 | 37 | Homewood Retirement Centers | MD | 1,838 | 1,115 | 272 | 451 | 5 | 5 | 0 | 0 | 0 |
| 68 | 77 | United Methodist Homes | NY | 1,066 | 364 | 271 | 431 | 4 | 3 | 1 | 0 | 0 |
| 69 | 144 | Sunset Retirement Communities & Services | MI | 681 | 299 | 268 | 114 | 4 | 2 | 0 | 1 | 1 |
| 70 | NR | Felician Services, Inc. | IL | 990 | 177 | 268 | 545 | 8 | 2 | 2 | 1 | 3 |
| 71 | 25 | Masonic Villages of the Grand Lodge of Pennsylvania | PA | 2,509 | 1,566 | 259 | 684 | 5 | 3 | 1 | 0 | 1 |
| 72 | 72 | Phoebe Ministries | PA | 1,163 | 370 | 259 | 534 | 4 | 4 | 0 | 0 | 0 |
| 73 | 63 | Lutheran Service Carolinas | NC | 1,302 | 311 | 259 | 732 | 9 | 1 | 1 | 1 | 6 |
| 74 | 53 | Baptist Village Communities | ОК | 1,521 | 939 | 257 | 325 | 12 | 3 | 8 | 1 | 0 |
| 75 | 159 | St. John's Lutheran Ministries, Inc. | MT | 588 | 145 | 257 | 186 | 5 | 4 | 0 | 1 | 0 |

| 2019 AL Rank | AL Rank | | | | Uni (as of 12/ | | | | | nmuniti 12/31/ | | |
|--------------|---------|---|-------|-------|-------------------|-----|-----|-------|-----|-------------------|----|----|
| 2019 A | 2018 A | System Name | State | Total | ILU | ALU | NCB | Total | LPC | IL | AL | NH |
| 76 | 152 | Chelsea Jewish Lifecare, Inc. | MA | 623 | 3 | 256 | 364 | 6 | 0 | 1 | 2 | 3 |
| 77 | 128 | United Methodist Memorial Home | IN | 699 | 188 | 255 | 256 | 3 | 3 | 0 | 0 | 0 |
| 78 | 183 | Clark Retirement Community | MI | 402 | 110 | 253 | 39 | 2 | 2 | 0 | 0 | 0 |
| 79 | 170 | Bethany Lutheran Homes, Inc. | WI | 545 | 170 | 252 | 123 | 10 | 2 | 1 | 6 | 1 |
| 80 | 67 | Presbyterian Villages of Michigan | MI | 1,270 | 917 | 251 | 102 | 10 | 1 | 7 | 2 | 0 |
| 81 | 64 | Wesley Enhanced Living | PA | 1,235 | 629 | 246 | 360 | 6 | 5 | 0 | 1 | 0 |
| 82 | 104 | Living Branches | PA | 849 | 460 | 246 | 143 | 3 | 2 | 0 | 1 | 0 |
| 83 | 119 | The Ohio Masonic Home | ОН | 788 | 378 | 246 | 164 | 3 | 2 | 0 | 1 | 0 |
| 84 | 127 | Christian Care Centers Inc. | ТХ | 768 | 409 | 232 | 127 | 3 | 3 | 0 | 0 | 0 |
| 85 | 101 | Western Home Services | IA | 950 | 526 | 229 | 195 | 4 | 1 | 2 | 0 | 1 |
| 86 | 160 | Shepherd of the Valley Lutheran Retirement Services | ОН | 587 | 238 | 229 | 120 | 4 | 2 | 1 | 0 | 1 |
| 87 | 73 | Integrace, Inc. | MD | 1,133 | 630 | 228 | 275 | 4 | 3 | 0 | 1 | 0 |
| 88 | 97 | Oakwood Lutheran Senior Ministries, Inc. | WI | 953 | 621 | 220 | 112 | 2 | 2 | 0 | 0 | 0 |
| 89 | 71 | LifeSpire of Virginia | VA | 1,171 | 735 | 219 | 217 | 4 | 4 | 0 | 0 | 0 |
| 90 | 155 | United Methodist Retirement Communities, Inc. | MI | 631 | 330 | 216 | 85 | 3 | 2 | 1 | 0 | 0 |
| 91 | 34 | Willow Valley Communities | PA | 2,049 | 1,552 | 214 | 283 | 3 | 3 | 0 | 0 | 0 |
| 92 | 79 | Walker Methodist | MN | 1,140 | 579 | 212 | 349 | 9 | 1 | 4 | 4 | 0 |
| 93 | 69 | American Baptist Homes of the Midwest | MN | 1,200 | 374 | 209 | 617 | 8 | 4 | 1 | 2 | 1 |
| 94 | 96 | Presbyterian Communities & Services | ТХ | 917 | 377 | 208 | 332 | 2 | 2 | 0 | 0 | 0 |
| 95 | 117 | Cedar Community | WI | 740 | 411 | 203 | 126 | 8 | 0 | 3 | 4 | 1 |
| 96 | 147 | Masonic Homes of Kentucky | KY | 895 | 450 | 201 | 244 | 3 | 1 | 1 | 0 | 1 |
| 97 | 59 | Presbyterian Homes | IL | 1,411 | 854 | 196 | 361 | 4 | 3 | 1 | 0 | 0 |
| 98 | 114 | Christian Living Communities | СО | 855 | 464 | 195 | 196 | 4 | 3 | 0 | 1 | 0 |
| 99 | 21 | Front Porch Communities and Services | CA | 2,819 | 2,108 | 193 | 518 | 10 | 5 | 5 | 0 | 0 |
| 100 | 74 | Lutheran SeniorLife | PA | 1,123 | 489 | 192 | 442 | 5 | 2 | 3 | 0 | 0 |

| rL Rank | AL Rank | | | | Uni (as of 12/ | | | | | nmuniti 12/31/ | | |
|---------|---------|--|-------|-------|-------------------|-----|-----|-------|-----|-------------------|----|----|
| 2019 AL | 2018 A | System Name | State | Total | ILU | ALU | NCB | Total | LPC | IL | AL | NH |
| 101 | 94 | Presby's Inspired Life | PA | 915 | 463 | 192 | 260 | 4 | 2 | 0 | 1 | 1 |
| 102 | 168 | Christian Village Communities | ОН | 559 | 221 | 190 | 148 | 2 | 2 | 0 | 0 | 0 |
| 103 | 115 | Messiah Lifeways | PA | 806 | 439 | 183 | 184 | 2 | 1 | 1 | 0 | 0 |
| 104 | 78 | Heritage Ministries | NY | 1,195 | 293 | 183 | 719 | 10 | 3 | 2 | 1 | 4 |
| 105 | 120 | Lutheran Social Ministries of New Jersey, Inc. | NJ | 769 | 277 | 182 | 310 | 3 | 1 | 0 | 0 | 2 |
| 106 | 65 | Friendship Senior Options | IL | 1,215 | 751 | 181 | 283 | 2 | 2 | 0 | 0 | 0 |
| 107 | 112 | National Lutheran Communities & Services | MD | 795 | 435 | 180 | 180 | 3 | 0 | 2 | 1 | 0 |
| 108 | 198 | Knute Nelson | MN | 484 | 211 | 180 | 93 | 6 | 0 | 2 | 3 | 1 |
| 109 | 134 | St. Andrew's Resources for Seniors | MO | 839 | 379 | 179 | 281 | 6 | 1 | 2 | 1 | 2 |
| 110 | 95 | Menno Haven | PA | 918 | 484 | 178 | 256 | 2 | 2 | 0 | 0 | 0 |
| 111 | 11 | Lifespace, Inc. | IA | 4,014 | 3,011 | 174 | 829 | 12 | 12 | 0 | 0 | 0 |
| 112 | 122 | Wesley Willows | IL | 798 | 536 | 171 | 91 | 2 | 1 | 1 | 0 | 0 |
| 113 | 158 | Genacross Lutheran Services | ОН | 598 | 142 | 171 | 285 | 4 | 2 | 1 | 0 | 1 |
| 114 | 116 | Simpson Senior Services | PA | 802 | 454 | 170 | 178 | 3 | 3 | 0 | 0 | 0 |
| 115 | 131 | Wellspring Lutheran Services | MI | 635 | 125 | 169 | 341 | 9 | 1 | 2 | 2 | 4 |
| 116 | 181 | United Methodist Services for the Aging | PA | 480 | 173 | 168 | 139 | 2 | 1 | 1 | 0 | 0 |
| 117 | 187 | Council for Jewish Elderly | IL | 441 | 36 | 165 | 240 | 3 | 0 | 1 | 1 | 1 |
| 118 | NR | Avinity fka Twin Cities City Christian Homes | MN | 505 | 341 | 164 | 0 | 7 | 0 | 5 | 2 | 0 |
| 119 | 200+ | Christian Care Communities | KY | 930 | 365 | 160 | 405 | 7 | 5 | 1 | 1 | 0 |
| 120 | 151 | Bethany St. Joseph Corporation | WI | 497 | 135 | 158 | 204 | 12 | 0 | 5 | 5 | 2 |
| 121 | 175 | The Lutheran Home Association | MN | 525 | 161 | 157 | 207 | 6 | 2 | 1 | 2 | 1 |
| 122 | 177 | Michigan Masonic Homes | MI | 442 | 38 | 155 | 249 | 2 | 1 | 0 | 0 | 1 |
| 123 | 139 | Wesley fka Wesley Homes | WA | 930 | 592 | 154 | 184 | 3 | 2 | 1 | 0 | 0 |
| 124 | 99 | Morningside Ministries | TX | 707 | 343 | 154 | 210 | 2 | 2 | 0 | 0 | 0 |
| 125 | 125 | Grace Inspired Ministries | PA | 767 | 451 | 151 | 165 | 2 | 2 | 0 | 0 | 0 |

| 2019 AL Rank | AL Rank | | | | Uni (as of 12/ | | | | | nmuniti 12/31/ | | |
|--------------|---------|---|-------|-------|-------------------|-----|-----|-------|-----|-------------------|----|----|
| 2019 A | 2018 A | System Name | State | Total | ILU | ALU | NCB | Total | LPC | IL | AL | NH |
| 126 | 133 | Landis Communities | PA | 748 | 496 | 149 | 103 | 3 | 1 | 1 | 1 | 0 |
| 127 | 156 | Smith Senior Living | IL | 612 | 322 | 144 | 146 | 2 | 2 | 0 | 0 | 0 |
| 128 | 83 | Elant | NY | 995 | 148 | 144 | 703 | 6 | 1 | 0 | 1 | 4 |
| 129 | 129 | Sunnyside Communities | VA | 772 | 496 | 142 | 134 | 3 | 3 | 0 | 0 | 0 |
| 130 | 162 | Sholom | MN | 568 | 154 | 142 | 272 | 5 | 0 | 1 | 2 | 2 |
| 131 | 154 | Baptist Retirement Homes of North Carolina | NC | 621 | 272 | 140 | 209 | 4 | 2 | 0 | 2 | 0 |
| 132 | 157 | Deaconess Abundant Life Communities | MA | 598 | 377 | 138 | 83 | 5 | 3 | 1 | 1 | 0 |
| 133 | 142 | LifeStream Complete Senior Living, Inc. | AZ | 674 | 369 | 138 | 167 | 4 | 1 | 2 | 0 | 1 |
| 134 | 161 | Baptist Homes Society | PA | 584 | 257 | 138 | 189 | 2 | 1 | 1 | 0 | 0 |
| 135 | 48 | Covia Communities | CA | 1,589 | 1,076 | 137 | 376 | 6 | 6 | 0 | 0 | 0 |
| 136 | 179 | Judson Services, Inc. | ОН | 500 | 227 | 135 | 138 | 2 | 1 | 1 | 0 | 0 |
| 137 | 130 | Life Enriching Communities | ОН | 800 | 522 | 134 | 144 | 2 | 2 | 0 | 0 | 0 |
| 138 | 178 | Redstone Presbyterian SeniorCare | PA | 507 | 296 | 134 | 77 | 3 | 1 | 2 | 0 | 0 |
| 139 | 190 | SCBMA fka South Carolina Baptist Ministries for the Aging | SC | 402 | 94 | 134 | 174 | 2 | 2 | 0 | 0 | 0 |
| 140 | 88 | The Presbyterian Homes, Inc. | NC | 970 | 648 | 133 | 189 | 3 | 3 | 0 | 0 | 0 |
| 141 | 90 | Saint Therese | MN | 1,009 | 466 | 133 | 410 | 5 | 3 | 0 | 1 | 1 |
| 142 | 153 | Porter Hills | MI | 571 | 338 | 132 | 101 | 3 | 0 | 1 | 1 | 1 |
| 143 | 145 | CRISTA Senior Living | WA | 680 | 382 | 131 | 167 | 2 | 1 | 1 | 0 | 0 |
| 144 | 150 | Episcopal SeniorLife Communities | NY | 647 | 334 | 131 | 182 | 9 | 0 | 5 | 3 | 1 |
| 145 | NR | Bethel | NY | 563 | 170 | 130 | 263 | 5 | 1 | 1 | 1 | 2 |
| 146 | 84 | Blue Skies of Texas | ТХ | 980 | 724 | 129 | 127 | 2 | 2 | 0 | 0 | 0 |
| 147 | 113 | Luthercare | PA | 810 | 473 | 126 | 211 | 3 | 2 | 0 | 0 | 1 |
| 148 | 132 | The RiverWoods Group | NH | 742 | 531 | 124 | 87 | 2 | 2 | 0 | 0 | 0 |
| 149 | 126 | United Church of Christ Homes | PA | 766 | 267 | 124 | 375 | 6 | 0 | 2 | 0 | 4 |
| 150 | 188 | Willow Brook Christian Communities | ОН | 437 | 230 | 123 | 84 | 3 | 2 | 0 | 1 | 0 |

| 2019 AL Rank | AL Rank | | | | Uni (as of 12/ | | | | | nmuniti 12/31/ | | |
|--------------|---------|--|-------|-------|-------------------|-----|-----|-------|-----|-------------------|----|----|
| 2019 A | 2018 A | System Name | State | Total | ILU | ALU | NCB | Total | LPC | IL | AL | NH |
| 151 | 107 | Goodwin House Incorporated | VA | 850 | 580 | 121 | 149 | 2 | 2 | 0 | 0 | 0 |
| 152 | 196 | Brazos Presbyterian Homes Inc. | TX | 747 | 425 | 121 | 201 | 3 | 3 | 0 | 0 | 0 |
| 153 | 124 | Samaritas | MI | 768 | 294 | 120 | 354 | 5 | 1 | 2 | 0 | 2 |
| 154 | 46 | Hebrew SeniorLife, Inc. | MA | 1,592 | 659 | 119 | 814 | 4 | 2 | 1 | 0 | 1 |
| 155 | 172 | Medford Leas | NJ | 536 | 393 | 119 | 24 | 2 | 1 | 1 | 0 | 0 |
| 156 | 163 | Episcopal Retirement Services | ОН | 576 | 267 | 115 | 194 | 3 | 3 | 0 | 0 | 0 |
| 157 | 141 | Lutheran Life Villages | IN | 692 | 150 | 115 | 427 | 3 | 1 | 0 | 0 | 2 |
| 158 | 138 | Moorings Park | FL | 731 | 511 | 114 | 106 | 2 | 2 | 0 | 0 | 0 |
| 159 | 93 | The United Methodist Retirement Homes, Inc. | NC | 943 | 633 | 108 | 202 | 3 | 3 | 0 | 0 | 0 |
| 160 | 91 | Sequoia Living fka Northern California Presbyterian Homes & Services | CA | 946 | 702 | 103 | 141 | 3 | 3 | 0 | 0 | 0 |
| 161 | 189 | Skaalen Retirement Services | WI | 421 | 229 | 101 | 91 | 8 | 0 | 4 | 3 | 1 |
| 162 | 164 | Friends Homes, Inc. | NC | 573 | 364 | 100 | 109 | 2 | 2 | 0 | 0 | 0 |
| 163 | 197 | Colonial Senior Services, Inc. | ОН | 403 | 175 | 100 | 128 | 3 | 2 | 0 | 0 | 1 |
| 164 | 173 | Rockwood Retirement Communities | WA | 529 | 365 | 99 | 65 | 2 | 2 | 0 | 0 | 0 |
| 165 | 195 | Allegheny Lutheran Social Ministries | PA | 451 | 203 | 96 | 152 | 3 | 3 | 0 | 0 | 0 |
| 166 | 182 | Wesley Woods Senior Living | GA | 477 | 361 | 93 | 23 | 10 | 2 | 8 | 0 | 0 |
| 167 | 137 | Emerald Communities | WA | 725 | 527 | 92 | 106 | 2 | 2 | 0 | 0 | 0 |
| 168 | 102 | Givens Estates | NC | 894 | 673 | 91 | 130 | 2 | 2 | 0 | 0 | 0 |
| 169 | 143 | Maple Knoll Communities, Inc. | ОН | 686 | 388 | 91 | 207 | 2 | 2 | 0 | 0 | 0 |
| 170 | 89 | United Church Homes and Services | NC | 953 | 535 | 90 | 328 | 3 | 3 | 0 | 0 | 0 |
| 171 | NR | Cardinal Ritter Senior Services | MO | 541 | 205 | 90 | 246 | 4 | 1 | 1 | 1 | 1 |
| 172 | 180 | The Eliza Jennings Senior Care Network | ОН | 486 | 175 | 89 | 222 | 3 | 1 | 0 | 1 | 1 |
| 173 | 85 | Presbyterian Homes of Georgia | GA | 501 | 117 | 89 | 295 | 5 | 2 | 3 | 0 | 0 |
| 174 | 121 | Garden Spot Communities | PA | 774 | 569 | 86 | 119 | 2 | 1 | 0 | 0 | 1 |
| 175 | 82 | Friendship Villages of St. Louis | MO | 982 | 691 | 83 | 208 | 2 | 2 | 0 | 0 | 0 |

| 2019 AL Rank | AL Rank | | | | Uni (as of 12/ | | | | | nmuniti 12/31/ | | |
|--------------|---------|---|-------|-------|-------------------|-----|-------|-------|-----|-------------------|----|----|
| 2019 A | 2018 A | System Name | State | Total | ILU | ALU | NCB | Total | LPC | IL | AL | NH |
| 176 | 146 | Vincentian Collaborative Services | PA | 675 | 66 | 82 | 527 | 4 | 2 | 0 | 0 | 2 |
| 177 | 165 | Episcopal Communities and Services for Seniors | CA | 564 | 436 | 80 | 48 | 3 | 3 | 0 | 0 | 0 |
| 178 | 140 | Christian Health Care Center | NJ | 707 | 329 | 80 | 298 | 5 | 0 | 3 | 1 | 1 |
| 179 | 100 | Ingleside | MD | 820 | 606 | 79 | 135 | 3 | 3 | 0 | 0 | 0 |
| 180 | 42 | Bethesda Health Group, Inc. | MO | 1,396 | 733 | 78 | 585 | 12 | 0 | 6 | 2 | 4 |
| 181 | 103 | St. Ann's of Greater Rochester, Inc. | NY | 863 | 246 | 75 | 542 | 2 | 2 | 0 | 0 | 0 |
| 182 | 149 | Albright Care Services | PA | 649 | 289 | 71 | 289 | 2 | 2 | 0 | 0 | 0 |
| 183 | 174 | EHM Senior Solutions | MI | 529 | 112 | 70 | 347 | 8 | 1 | 3 | 2 | 2 |
| 184 | 108 | Lutheran Social Ministries of Maryland fka Carroll Lutheran Village | MD | 823 | 639 | 69 | 115 | 2 | 2 | 0 | 0 | 0 |
| 185 | 186 | Beechwood Health Care Center, Inc. | NY | 447 | 110 | 65 | 272 | 3 | 0 | 1 | 1 | 1 |
| 186 | 106 | Sun Health Senior Living, LLC | AZ | 813 | 634 | 64 | 115 | 3 | 3 | 0 | 0 | 0 |
| 187 | NR | Havenwood Heritage Heights | NH | 567 | 367 | 63 | 137 | 2 | 2 | 0 | 0 | 0 |
| 188 | NR | Baptist Life Communities | KY | 428 | 150 | 60 | 218 | 5 | 1 | 2 | 0 | 2 |
| 189 | 194 | Parker Health Group, Inc. fka Francis E. Parker Memorial Home, Inc. | NJ | 407 | 0 | 60 | 347 | 5 | 0 | 0 | 1 | 4 |
| 190 | 40 | ArchCare | NY | 1,782 | 0 | 59 | 1,723 | 6 | 0 | 0 | 1 | 5 |
| 191 | 185 | The Loomis Communities | MA | 459 | 359 | 58 | 42 | 3 | 3 | 0 | 0 | 0 |
| 192 | 118 | Mather LifeWays | IL | 798 | 665 | 56 | 77 | 3 | 2 | 1 | 0 | 0 |
| 193 | 169 | Friendly Senior Living | NY | 554 | 298 | 56 | 200 | 3 | 0 | 2 | 0 | 1 |
| 194 | 123 | Amsterdam Continuing Care Health System, Inc. | NY | 771 | 229 | 44 | 498 | 2 | 1 | 0 | 0 | 1 |
| 195 | NR | St. John's | NY | 916 | 403 | 38 | 475 | 5 | 0 | 2 | 1 | 2 |
| 196 | 171 | Church Homes, Inc. | СТ | 542 | 319 | 24 | 199 | 2 | 2 | 0 | 0 | 0 |
| 197 | 184 | Presbyterian Homes and Services of Kentucky | KY | 466 | 185 | 0 | 281 | 4 | 0 | 0 | 2 | 2 |
| 198 | NR | Community Wellness Partners, Inc. | NY | 640 | 124 | 0 | 516 | 4 | 0 | 1 | 1 | 2 |
| 199 | 109 | The New Jewish Home | NY | 838 | 24 | 0 | 814 | 3 | 0 | 1 | 0 | 2 |
| 200 | 192 | A.G. Rhodes | GA | 418 | 0 | 0 | 418 | 3 | 0 | 0 | 0 | 3 |

| CB Rank | NCB Rank | | | | Uni (as of 12, | | | | | nmuniti 12/31/ | | |
|----------|----------|---|-------|--------|-------------------|-------|-------|-------|-----|-------------------|----|----|
| 2019 NCB | 2018 N | System Name | State | Total | ILU | ALU | NCB | Total | LPC | IL | AL | NH |
| 1 | 2 | The Evangelical Lutheran Good Samaritan Society | SD | 16,557 | 5,038 | 2,179 | 9,340 | 153 | 59 | 8 | 9 | 77 |
| 2 | 8 | Ascension Living | MO | 7,722 | 1,957 | 1,203 | 4,562 | 32 | 8 | 2 | 3 | 19 |
| 3 | 6 | Trinity Health Senior Communities | MI | 6,377 | 2,228 | 1,102 | 3,047 | 45 | 6 | 17 | 2 | 20 |
| 4 | 19 | The Carmelite System, Inc. | NY | 3,129 | 144 | 421 | 2,564 | 17 | 0 | 1 | 2 | 14 |
| 5 | 9 | Benedictine Health System | MN | 4,561 | 720 | 1,398 | 2,443 | 34 | 24 | 1 | 4 | 5 |
| 6 | 49 | Cassia fka Augustana Care/Elim Care | MN | 3,920 | 522 | 1,512 | 1,886 | 51 | 0 | 5 | 28 | 18 |
| 7 | 40 | ArchCare | NY | 1,782 | 0 | 59 | 1,723 | 6 | 0 | 0 | 1 | 5 |
| 8 | 3 | Acts Retirement Services, Inc. | PA | 8,626 | 6,121 | 980 | 1,525 | 23 | 23 | 0 | 0 | 0 |
| 9 | 29 | Christian Horizons | MO | 2,181 | 383 | 312 | 1,486 | 13 | 11 | 0 | 1 | 1 |
| 10 | 4 | Presbyterian Homes and Services | MN | 7,824 | 3,994 | 2,352 | 1,478 | 45 | 15 | 27 | 0 | 3 |
| 11 | 43 | Covenant Health, Inc. | MA | 1,636 | 0 | 364 | 1,272 | 12 | 0 | 0 | 3 | 9 |
| 12 | 1 | National Senior Campuses | MD | 20,513 | 17,764 | 1,556 | 1,193 | 16 | 16 | 0 | 0 | 0 |
| 13 | 14 | Lutheran Senior Services | MO | 3,560 | 1,679 | 744 | 1,137 | 11 | 8 | 0 | 1 | 2 |
| 14 | 13 | Presbyterian Senior Living | PA | 3,601 | 1,920 | 547 | 1,134 | 20 | 12 | 6 | 2 | 0 |
| 15 | 22 | Otterbein SeniorLife fka Otterbein Senior Lifestyle Choices | ОН | 2,626 | 1,123 | 476 | 1,027 | 15 | 6 | 0 | 0 | 9 |
| 16 | 24 | Volunteers of America | VA | 2,480 | 595 | 868 | 1,017 | 23 | 4 | 2 | 9 | 8 |
| 17 | 18 | Ohio Living | ОН | 3,309 | 1,747 | 575 | 987 | 13 | 13 | 0 | 0 | 0 |
| 18 | 26 | Diakon Lutheran Social Ministries | PA | 2,410 | 918 | 531 | 961 | 9 | 9 | 0 | 0 | 0 |
| 19 | 5 | Covenant Retirement Communities | IL | 4,901 | 3,116 | 842 | 943 | 17 | 12 | 2 | 2 | 1 |
| 20 | 54 | Loretto | NY | 1,684 | 210 | 551 | 923 | 9 | 1 | 2 | 4 | 2 |
| 21 | 7 | HumanGood | CA | 4,714 | 2,911 | 887 | 916 | 18 | 17 | 1 | 0 | 0 |
| 22 | 28 | Presbyterian Manors of Mid-America, Inc. | KS | 2,325 | 920 | 563 | 842 | 17 | 16 | 0 | 1 | 0 |
| 23 | 11 | Lifespace, Inc. | IA | 4,014 | 3,011 | 174 | 829 | 12 | 12 | 0 | 0 | 0 |
| 24 | 46 | Hebrew SeniorLife, Inc. | MA | 1,592 | 659 | 119 | 814 | 4 | 2 | 1 | 0 | 1 |
| 25 | 109 | The New Jewish Home | NY | 838 | 24 | 0 | 814 | 3 | 0 | 1 | 0 | 2 |

| CB Rank | NCB Rank | | | | Uni (as of 12/ | | | | | nmunitio 12/31/ | | |
|----------|----------|---|-------|-------|-------------------|-------|-----|-------|-----|--------------------|----|----|
| 2019 NCB | 2018 N | System Name | State | Total | ILU | ALU | NCB | Total | LPC | IL | AL | NH |
| 26 | 55 | Magnolia Manor, Inc. | GA | 1,483 | 339 | 335 | 809 | 8 | 2 | 4 | 1 | 1 |
| 27 | 50 | Lutheran Life Communities | IL | 1,551 | 408 | 360 | 783 | 6 | 4 | 0 | 0 | 2 |
| 28 | 15 | Westminster Communities of Florida | FL | 3,934 | 2,642 | 511 | 781 | 12 | 10 | 2 | 0 | 0 |
| 29 | 36 | Franciscan Communities, Inc. | IL | 1,945 | 739 | 436 | 770 | 8 | 4 | 1 | 3 | 0 |
| 30 | 60 | United Church Homes, Inc. | ОН | 1,381 | 336 | 275 | 770 | 10 | 5 | 1 | 0 | 4 |
| 31 | 16 | Asbury Communities, Inc. | MD | 3,353 | 2,120 | 501 | 732 | 7 | 7 | 0 | 0 | 0 |
| 32 | 63 | Lutheran Service Carolinas | NC | 1,302 | 311 | 259 | 732 | 9 | 1 | 1 | 1 | 6 |
| 33 | 78 | Heritage Ministries | NY | 1,195 | 293 | 183 | 719 | 10 | 3 | 2 | 1 | 4 |
| 34 | 83 | Elant | NY | 995 | 148 | 144 | 703 | 6 | 1 | 0 | 1 | 4 |
| 35 | 25 | Masonic Villages of the Grand Lodge of Pennsylvania | PA | 2,509 | 1,566 | 259 | 684 | 5 | 3 | 1 | 0 | 1 |
| 36 | 47 | Presbyterian SeniorCare Network | PA | 1,591 | 396 | 520 | 675 | 7 | 7 | 0 | 0 | 0 |
| 37 | 35 | Concordia Lutheran Ministries | PA | 2,712 | 912 | 1,137 | 663 | 14 | 6 | 0 | 6 | 2 |
| 38 | 69 | American Baptist Homes of the Midwest | MN | 1,200 | 374 | 209 | 617 | 8 | 4 | 1 | 2 | 1 |
| 39 | 10 | Retirement Housing Foundation | CA | 4,097 | 2,645 | 841 | 611 | 18 | 9 | 8 | 1 | 0 |
| 40 | 39 | Greencroft Communities | IN | 1,837 | 639 | 588 | 610 | 9 | 7 | 0 | 2 | 0 |
| 41 | 42 | Bethesda Health Group, Inc. | МО | 1,396 | 733 | 78 | 585 | 12 | 0 | 6 | 2 | 4 |
| 42 | 76 | Eventide | MN | 1,067 | 71 | 442 | 554 | 6 | 5 | 0 | 1 | 0 |
| 43 | NR | Felician Services, Inc. | IL | 990 | 177 | 268 | 545 | 8 | 2 | 2 | 1 | 3 |
| 44 | 103 | St. Ann's of Greater Rochester, Inc. | NY | 863 | 246 | 75 | 542 | 2 | 2 | 0 | 0 | 0 |
| 45 | 72 | Phoebe Ministries | PA | 1,163 | 370 | 259 | 534 | 4 | 4 | 0 | 0 | 0 |
| 46 | 146 | Vincentian Collaborative Services | PA | 675 | 66 | 82 | 527 | 4 | 2 | 0 | 0 | 2 |
| 47 | 21 | Front Porch Communities and Services | CA | 2,819 | 2,108 | 193 | 518 | 10 | 5 | 5 | 0 | 0 |
| 48 | NR | Community Wellness Partners, Inc. | NY | 640 | 124 | 0 | 516 | 4 | 0 | 1 | 1 | 2 |
| 49 | 12 | The Kendal Corporation | PA | 3,640 | 2,516 | 612 | 512 | 15 | 13 | 2 | 0 | 0 |
| 50 | 123 | Amsterdam Continuing Care Health System, Inc. | NY | 771 | 229 | 44 | 498 | 2 | 1 | 0 | 0 | 1 |

| CB Rank | NCB Rank | | | | Uni (as of 12, | | | | | nmuniti 12/31/ | | |
|----------|----------|---|-------|-------|-------------------|-----|-----|-------|-----|-------------------|----|----|
| 2019 NCB | 2018 N | System Name | State | Total | ILU | ALU | NCB | Total | LPC | IL | AL | NH |
| 51 | 57 | WesleyLife | IA | 1,594 | 765 | 338 | 491 | 8 | 8 | 0 | 0 | 0 |
| 52 | 23 | Springpoint Senior Living Inc. | NJ | 2,546 | 1,753 | 302 | 491 | 9 | 8 | 0 | 0 | 1 |
| 53 | NR | St. John's | NY | 916 | 403 | 38 | 475 | 5 | 0 | 2 | 1 | 2 |
| 54 | 37 | Homewood Retirement Centers | MD | 1,838 | 1,115 | 272 | 451 | 5 | 5 | 0 | 0 | 0 |
| 55 | 74 | Lutheran SeniorLife | PA | 1,123 | 489 | 192 | 442 | 5 | 2 | 3 | 0 | 0 |
| 56 | 31 | Senior Quality Lifestyle Corporation | ТХ | 2,139 | 1,236 | 462 | 441 | 6 | 6 | 0 | 0 | 0 |
| 57 | 77 | United Methodist Homes | NY | 1,066 | 364 | 271 | 431 | 4 | 3 | 1 | 0 | 0 |
| 58 | 141 | Lutheran Life Villages | IN | 692 | 150 | 115 | 427 | 3 | 1 | 0 | 0 | 2 |
| 59 | 52 | Eskaton | CA | 1,506 | 392 | 688 | 426 | 12 | 1 | 1 | 7 | 3 |
| 60 | 192 | A.G. Rhodes | GA | 418 | 0 | 0 | 418 | 3 | 0 | 0 | 0 | 3 |
| 61 | 90 | Saint Therese | MN | 1,009 | 466 | 133 | 410 | 5 | 3 | 0 | 1 | 1 |
| 62 | 200+ | Christian Care Communities | KY | 930 | 365 | 160 | 405 | 7 | 5 | 1 | 1 | 0 |
| 63 | 20 | Pacific Retirement Services, Inc. | OR | 3,084 | 2,311 | 380 | 393 | 9 | 9 | 0 | 0 | 0 |
| 64 | 48 | Covia Communities | CA | 1,589 | 1,076 | 137 | 376 | 6 | 6 | 0 | 0 | 0 |
| 65 | 126 | United Church of Christ Homes | PA | 766 | 267 | 124 | 375 | 6 | 0 | 2 | 0 | 4 |
| 66 | 51 | Masonicare | СТ | 1,326 | 651 | 309 | 366 | 6 | 2 | 2 | 1 | 1 |
| 67 | 152 | Chelsea Jewish Lifecare, Inc. | MA | 623 | 3 | 256 | 364 | 6 | 0 | 1 | 2 | 3 |
| 68 | 59 | Presbyterian Homes | IL | 1,411 | 854 | 196 | 361 | 4 | 3 | 1 | 0 | 0 |
| 69 | 64 | Wesley Enhanced Living | PA | 1,235 | 629 | 246 | 360 | 6 | 5 | 0 | 1 | 0 |
| 70 | 75 | Lutheran Homes of South Carolina, Inc. | SC | 1,074 | 410 | 307 | 357 | 5 | 5 | 0 | 0 | 0 |
| 71 | 124 | Samaritas | MI | 768 | 294 | 120 | 354 | 5 | 1 | 2 | 0 | 2 |
| 72 | 79 | Walker Methodist | MN | 1,140 | 579 | 212 | 349 | 9 | 1 | 4 | 4 | 0 |
| 73 | 174 | EHM Senior Solutions | MI | 529 | 112 | 70 | 347 | 8 | 1 | 3 | 2 | 2 |
| 74 | 194 | Parker Health Group, Inc. fka Francis E. Parker Memorial Home, Inc. | NJ | 407 | 0 | 60 | 347 | 5 | 0 | 0 | 1 | 4 |
| 75 | 66 | SpiriTrust Lutheran | PA | 1,216 | 557 | 315 | 344 | 6 | 6 | 0 | 0 | 0 |

| CB Rank | NCB Rank | | | | | | nmuniti 12/31/ | | | | | |
|----------|----------|--|-------|-------|-------|-------|-------------------|-------|-----|----|----|----|
| 2019 NCB | 2018 N | System Name | State | Total | ILU | ALU | NCB | Total | LPC | IL | AL | NH |
| 76 | 27 | Ecumen | MN | 2,109 | 376 | 1,391 | 342 | 30 | 0 | 5 | 20 | 5 |
| 77 | 131 | Wellspring Lutheran Services | MI | 635 | 125 | 169 | 341 | 9 | 1 | 2 | 2 | 4 |
| 78 | 96 | Presbyterian Communities & Services | TX | 917 | 377 | 208 | 332 | 2 | 2 | 0 | 0 | 0 |
| 79 | 32 | Shell Point Reitrement Community | FL | 2,183 | 1,406 | 449 | 328 | 2 | 2 | 0 | 0 | 0 |
| 80 | 89 | United Church Homes and Services | NC | 953 | 535 | 90 | 328 | 3 | 3 | 0 | 0 | 0 |
| 81 | 53 | Baptist Village Communities | ОК | 1,521 | 939 | 257 | 325 | 12 | 3 | 8 | 1 | 0 |
| 82 | 68 | BHI Senior Living, Inc. | IN | 1,220 | 289 | 611 | 320 | 4 | 4 | 0 | 0 | 0 |
| 83 | 56 | Mississippi Methodist Senior Services, Inc. | MS | 1,446 | 788 | 338 | 320 | 12 | 2 | 8 | 0 | 2 |
| 84 | 120 | Lutheran Social Ministries of New Jersey, Inc. | NJ | 769 | 277 | 182 | 310 | 3 | 1 | 0 | 0 | 2 |
| 85 | 140 | Christian Health Care Center | NJ | 707 | 329 | 80 | 298 | 5 | 0 | 3 | 1 | 1 |
| 86 | 85 | Presbyterian Homes of Georgia | GA | 501 | 117 | 89 | 295 | 5 | 2 | 3 | 0 | 0 |
| 87 | 61 | Buckner Retirement Services, Inc. | TX | 1,398 | 829 | 280 | 289 | 5 | 5 | 0 | 0 | 0 |
| 88 | 149 | Albright Care Services | PA | 649 | 289 | 71 | 289 | 2 | 2 | 0 | 0 | 0 |
| 89 | 158 | Genacross Lutheran Services | ОН | 598 | 142 | 171 | 285 | 4 | 2 | 1 | 0 | 1 |
| 90 | 34 | Willow Valley Communities | PA | 2,049 | 1,552 | 214 | 283 | 3 | 3 | 0 | 0 | 0 |
| 91 | 65 | Friendship Senior Options | IL | 1,215 | 751 | 181 | 283 | 2 | 2 | 0 | 0 | 0 |
| 92 | 134 | St. Andrew's Resources for Seniors | MO | 839 | 379 | 179 | 281 | 6 | 1 | 2 | 1 | 2 |
| 93 | 184 | Presbyterian Homes and Services of Kentucky | KY | 466 | 185 | 0 | 281 | 4 | 0 | 0 | 2 | 2 |
| 94 | 73 | Integrace, Inc. | MD | 1,133 | 630 | 228 | 275 | 4 | 3 | 0 | 1 | 0 |
| 95 | 80 | Presbyterian Communities of South Carolina | SC | 1,015 | 412 | 329 | 274 | 6 | 6 | 0 | 0 | 0 |
| 96 | 162 | Sholom | MN | 568 | 154 | 142 | 272 | 5 | 0 | 1 | 2 | 2 |
| 97 | 186 | Beechwood Health Care Center, Inc. | NY | 447 | 110 | 65 | 272 | 3 | 0 | 1 | 1 | 1 |
| 98 | NR | Bethel | NY | 563 | 170 | 130 | 263 | 5 | 1 | 1 | 1 | 2 |
| 99 | 94 | Presby's Inspired Life | PA | 915 | 463 | 192 | 260 | 4 | 2 | 0 | 1 | 1 |
| 100 | 128 | United Methodist Memorial Home | IN | 699 | 188 | 255 | 256 | 3 | 3 | 0 | 0 | 0 |

| CB Rank | CB Rank | | | | Uni (as of 12, | | | Communities (as of 12/31/18) | | | | | | |
|----------|----------|---|-------|-------|-------------------|-----|-----|---------------------------------|-----|----|----|----|--|--|
| 2019 NCB | 2018 NCB | System Name | State | Total | ILU | ALU | NCB | Total | LPC | IL | AL | NH | | |
| 101 | 95 | Menno Haven | PA | 918 | 484 | 178 | 256 | 2 | 2 | 0 | 0 | 0 | | |
| 102 | 105 | Ebenezer Society | MN | 575 | 0 | 320 | 255 | 8 | 0 | 0 | 5 | 3 | | |
| 103 | 86 | Methodist Retirement Communities | TX | 1,088 | 504 | 331 | 253 | 6 | 4 | 1 | 1 | 0 | | |
| 104 | 177 | Michigan Masonic Homes | MI | 442 | 38 | 155 | 249 | 2 | 1 | 0 | 0 | 1 | | |
| 105 | 81 | United Methodist Communities | NJ | 878 | 88 | 542 | 248 | 4 | 1 | 0 | 3 | 0 | | |
| 106 | NR | Cardinal Ritter Senior Services | MO | 541 | 205 | 90 | 246 | 4 | 1 | 1 | 1 | 1 | | |
| 107 | 147 | Masonic Homes of Kentucky | KY | 895 | 450 | 201 | 244 | 3 | 1 | 1 | 0 | 1 | | |
| 108 | 187 | Council for Jewish Elderly | IL | 441 | 36 | 165 | 240 | 3 | 0 | 1 | 1 | 1 | | |
| 109 | 70 | Pinnacle Living | VA | 1,175 | 493 | 443 | 239 | 6 | 5 | 0 | 1 | 0 | | |
| 110 | 44 | National Church Residences | ОН | 1,649 | 851 | 566 | 232 | 9 | 3 | 3 | 3 | 0 | | |
| 111 | NR | Immanuel | NE | 1,268 | 645 | 393 | 230 | 17 | 7 | 1 | 7 | 2 | | |
| 112 | 180 | The Eliza Jennings Senior Care Network | ОН | 486 | 175 | 89 | 222 | 3 | 1 | 0 | 1 | 1 | | |
| 113 | NR | Baptist Life Communities | KY | 428 | 150 | 60 | 218 | 5 | 1 | 2 | 0 | 2 | | |
| 114 | 87 | Liberty Lutheran Services | PA | 972 | 437 | 318 | 217 | 5 | 4 | 0 | 1 | 0 | | |
| 115 | 71 | LifeSpire of Virginia | VA | 1,171 | 735 | 219 | 217 | 4 | 4 | 0 | 0 | 0 | | |
| 116 | 113 | Luthercare | PA | 810 | 473 | 126 | 211 | 3 | 2 | 0 | 0 | 1 | | |
| 117 | 99 | Morningside Ministries | TX | 707 | 343 | 154 | 210 | 2 | 2 | 0 | 0 | 0 | | |
| 118 | 154 | Baptist Retirement Homes of North Carolina | NC | 621 | 272 | 140 | 209 | 4 | 2 | 0 | 2 | 0 | | |
| 119 | 82 | Friendship Villages of St. Louis | MO | 982 | 691 | 83 | 208 | 2 | 2 | 0 | 0 | 0 | | |
| 120 | 175 | The Lutheran Home Association | MN | 525 | 161 | 157 | 207 | 6 | 2 | 1 | 2 | 1 | | |
| 121 | 143 | Maple Knoll Communities, Inc. | ОН | 686 | 388 | 91 | 207 | 2 | 2 | 0 | 0 | 0 | | |
| 122 | 151 | Bethany St. Joseph Corporation | WI | 497 | 135 | 158 | 204 | 12 | 0 | 5 | 5 | 2 | | |
| 123 | 93 | The United Methodist Retirement Homes, Inc. | NC | 943 | 633 | 108 | 202 | 3 | 3 | 0 | 0 | 0 | | |
| 124 | 196 | Brazos Presbyterian Homes Inc. | TX | 747 | 425 | 121 | 201 | 3 | 3 | 0 | 0 | 0 | | |
| 125 | 169 | Friendly Senior Living | NY | 554 | 298 | 56 | 200 | 3 | 0 | 2 | 0 | 1 | | |

| 2019 NCB Rank | CB Rank | | | | Uni (as of 12/ | | | | | nmuniti 12/31/ | | |
|---------------|----------|--|-------|-------|-------------------|-----|-----|-------|-----|-------------------|----|----|
| 2019 N | 2018 NCB | System Name | State | Total | ILU | ALU | NCB | Total | LPC | IL | AL | NH |
| 126 | 171 | Church Homes, Inc. | СТ | 542 | 319 | 24 | 199 | 2 | 2 | 0 | 0 | 0 |
| 127 | 114 | Christian Living Communities | СО | 855 | 464 | 195 | 196 | 4 | 3 | 0 | 1 | 0 |
| 128 | 101 | Western Home Services | IA | 950 | 526 | 229 | 195 | 4 | 1 | 2 | 0 | 1 |
| 129 | 163 | Episcopal Retirement Services | ОН | 576 | 267 | 115 | 194 | 3 | 3 | 0 | 0 | 0 |
| 130 | 161 | Baptist Homes Society | PA | 584 | 257 | 138 | 189 | 2 | 1 | 1 | 0 | 0 |
| 131 | 88 | The Presbyterian Homes, Inc. | NC | 970 | 648 | 133 | 189 | 3 | 3 | 0 | 0 | 0 |
| 132 | 159 | St. John's Lutheran Ministries, Inc. | MT | 588 | 145 | 257 | 186 | 5 | 4 | 0 | 1 | 0 |
| 133 | 115 | Messiah Lifeways | PA | 806 | 439 | 183 | 184 | 2 | 1 | 1 | 0 | 0 |
| 134 | 139 | Wesley fka Wesley Homes | WA | 930 | 592 | 154 | 184 | 3 | 2 | 1 | 0 | 0 |
| 135 | 150 | Episcopal SeniorLife Communities | NY | 647 | 334 | 131 | 182 | 9 | 0 | 5 | 3 | 1 |
| 136 | 112 | National Lutheran Communities & Services | MD | 795 | 435 | 180 | 180 | 3 | 0 | 2 | 1 | 0 |
| 137 | 116 | Simpson Senior Services | PA | 802 | 454 | 170 | 178 | 3 | 3 | 0 | 0 | 0 |
| 138 | 190 | SCBMA fka South Carolina Baptist Ministries for the Aging | SC | 402 | 94 | 134 | 174 | 2 | 2 | 0 | 0 | 0 |
| 139 | 142 | LifeStream Complete Senior Living, Inc. | AZ | 674 | 369 | 138 | 167 | 4 | 1 | 2 | 0 | 1 |
| 140 | 145 | CRISTA Senior Living | WA | 680 | 382 | 131 | 167 | 2 | 1 | 1 | 0 | 0 |
| 141 | 125 | Grace Inspired Ministries | PA | 767 | 451 | 151 | 165 | 2 | 2 | 0 | 0 | 0 |
| 142 | 119 | The Ohio Masonic Home | ОН | 788 | 378 | 246 | 164 | 3 | 2 | 0 | 1 | 0 |
| 143 | 58 | Holland Home | MI | 1,184 | 737 | 288 | 159 | 3 | 2 | 0 | 1 | 0 |
| 144 | 195 | Allegheny Lutheran Social Ministries | PA | 451 | 203 | 96 | 152 | 3 | 3 | 0 | 0 | 0 |
| 145 | 107 | Goodwin House Incorporated | VA | 850 | 580 | 121 | 149 | 2 | 2 | 0 | 0 | 0 |
| 146 | 168 | Christian Village Communities | ОН | 559 | 221 | 190 | 148 | 2 | 2 | 0 | 0 | 0 |
| 147 | 156 | Smith Senior Living | IL | 612 | 322 | 144 | 146 | 2 | 2 | 0 | 0 | 0 |
| 148 | 130 | Life Enriching Communities | ОН | 800 | 522 | 134 | 144 | 2 | 2 | 0 | 0 | 0 |
| 149 | 104 | Living Branches | PA | 849 | 460 | 246 | 143 | 3 | 2 | 0 | 1 | 0 |
| 150 | 91 | Sequoia Living fka Northern California Presbyterian Homes & Services | CA | 946 | 702 | 103 | 141 | 3 | 3 | 0 | 0 | 0 |

| CB Rank | NCB Rank | | | | | Communities (as of 12/31/18) | | | | | | |
|----------|----------|---|-------|-------|-----|---------------------------------|-----|-------|-----|----|----|----|
| 2019 NCB | 2018 No | System Name | State | Total | ILU | ALU | NCB | Total | LPC | IL | AL | NH |
| 151 | 181 | United Methodist Services for the Aging | PA | 480 | 173 | 168 | 139 | 2 | 1 | 1 | 0 | 0 |
| 152 | 179 | Judson Services, Inc. | ОН | 500 | 227 | 135 | 138 | 2 | 1 | 1 | 0 | 0 |
| 153 | NR | Havenwood Heritage Heights | NH | 567 | 367 | 63 | 137 | 2 | 2 | 0 | 0 | 0 |
| 154 | 100 | Ingleside | MD | 820 | 606 | 79 | 135 | 3 | 3 | 0 | 0 | 0 |
| 155 | 129 | Sunnyside Communities | VA | 772 | 496 | 142 | 134 | 3 | 3 | 0 | 0 | 0 |
| 156 | 102 | Givens Estates | NC | 894 | 673 | 91 | 130 | 2 | 2 | 0 | 0 | 0 |
| 157 | 197 | Colonial Senior Services, Inc. | ОН | 403 | 175 | 100 | 128 | 3 | 2 | 0 | 0 | 1 |
| 158 | 127 | Christian Care Centers Inc. | TX | 768 | 409 | 232 | 127 | 3 | 3 | 0 | 0 | 0 |
| 159 | 84 | Blue Skies of Texas | TX | 980 | 724 | 129 | 127 | 2 | 2 | 0 | 0 | 0 |
| 160 | 117 | Cedar Community | WI | 740 | 411 | 203 | 126 | 8 | 0 | 3 | 4 | 1 |
| 161 | 170 | Bethany Lutheran Homes, Inc. | WI | 545 | 170 | 252 | 123 | 10 | 2 | 1 | 6 | 1 |
| 162 | 176 | United Methodist Homes | СТ | 507 | 90 | 297 | 120 | 3 | 1 | 0 | 2 | 0 |
| 163 | 160 | Shepherd of the Valley Lutheran Retirement Services | ОН | 587 | 238 | 229 | 120 | 4 | 2 | 1 | 0 | 1 |
| 164 | 121 | Garden Spot Communities | PA | 774 | 569 | 86 | 119 | 2 | 1 | 0 | 0 | 1 |
| 165 | 108 | Lutheran Social Ministries of Maryland fka Carroll Lutheran Village | MD | 823 | 639 | 69 | 115 | 2 | 2 | 0 | 0 | 0 |
| 166 | 106 | Sun Health Senior Living, LLC | AZ | 813 | 634 | 64 | 115 | 3 | 3 | 0 | 0 | 0 |
| 167 | 62 | SantaFe Senior Living Inc. | FL | 1,306 | 876 | 316 | 114 | 3 | 2 | 1 | 0 | 0 |
| 168 | 144 | Sunset Retirement Communities & Services | MI | 681 | 299 | 268 | 114 | 4 | 2 | 0 | 1 | 1 |
| 169 | 97 | Oakwood Lutheran Senior Ministries, Inc. | WI | 953 | 621 | 220 | 112 | 2 | 2 | 0 | 0 | 0 |
| 170 | 164 | Friends Homes, Inc. | NC | 573 | 364 | 100 | 109 | 2 | 2 | 0 | 0 | 0 |
| 171 | 136 | Methodist ElderCare Services | ОН | 726 | 337 | 283 | 106 | 3 | 1 | 2 | 0 | 0 |
| 172 | 138 | Moorings Park | FL | 731 | 511 | 114 | 106 | 2 | 2 | 0 | 0 | 0 |
| 173 | 137 | Emerald Communities | WA | 725 | 527 | 92 | 106 | 2 | 2 | 0 | 0 | 0 |
| 174 | 133 | Landis Communities | PA | 748 | 496 | 149 | 103 | 3 | 1 | 1 | 1 | 0 |
| 175 | 67 | Presbyterian Villages of Michigan | MI | 1,270 | 917 | 251 | 102 | 10 | 1 | 7 | 2 | 0 |

| 2019 NCB Rank | NCB Rank | | | | | | | nmunitio 12/31/ | | | | |
|---------------|----------|--|-------|-------|-------|-------|-----|--------------------|-----|----|----|----|
| 2019 NG | 2018 NG | System Name | State | Total | ILU | ALU | NCB | Total | LPC | IL | AL | NH |
| 176 | 153 | Porter Hills | MI | 571 | 338 | 132 | 101 | 3 | 0 | 1 | 1 | 1 |
| 177 | 92 | Haverland Carter Lifestyle Group | NM | 954 | 414 | 442 | 98 | 4 | 2 | 0 | 2 | 0 |
| 178 | 198 | Knute Nelson | MN | 484 | 211 | 180 | 93 | 6 | 0 | 2 | 3 | 1 |
| 179 | 122 | Wesley Willows | IL | 798 | 536 | 171 | 91 | 2 | 1 | 1 | 0 | 0 |
| 180 | 189 | Skaalen Retirement Services | WI | 421 | 229 | 101 | 91 | 8 | 0 | 4 | 3 | 1 |
| 181 | 132 | The RiverWoods Group | NH | 742 | 531 | 124 | 87 | 2 | 2 | 0 | 0 | 0 |
| 182 | 155 | United Methodist Retirement Communities, Inc. | MI | 631 | 330 | 216 | 85 | 3 | 2 | 1 | 0 | 0 |
| 183 | 188 | Willow Brook Christian Communities | ОН | 437 | 230 | 123 | 84 | 3 | 2 | 0 | 1 | 0 |
| 184 | 157 | Deaconess Abundant Life Communities | MA | 598 | 377 | 138 | 83 | 5 | 3 | 1 | 1 | 0 |
| 185 | 178 | Redstone Presbyterian SeniorCare | PA | 507 | 296 | 134 | 77 | 3 | 1 | 2 | 0 | 0 |
| 186 | 118 | Mather LifeWays | IL | 798 | 665 | 56 | 77 | 3 | 2 | 1 | 0 | 0 |
| 187 | 33 | Christian Care | AZ | 2,399 | 1,911 | 420 | 68 | 7 | 0 | 6 | 0 | 1 |
| 188 | 173 | Rockwood Retirement Communities | WA | 529 | 365 | 99 | 65 | 2 | 2 | 0 | 0 | 0 |
| 189 | 38 | Transforming Age | WA | 1,817 | 1,177 | 578 | 62 | 14 | 2 | 8 | 4 | 0 |
| 190 | 148 | Elder Care Alliance | СА | 658 | 135 | 464 | 59 | 5 | 1 | 1 | 3 | 0 |
| 191 | 165 | Episcopal Communities and Services for Seniors | СА | 564 | 436 | 80 | 48 | 3 | 3 | 0 | 0 | 0 |
| 192 | 185 | The Loomis Communities | MA | 459 | 359 | 58 | 42 | 3 | 3 | 0 | 0 | 0 |
| 193 | 183 | Clark Retirement Community | MI | 402 | 110 | 253 | 39 | 2 | 2 | 0 | 0 | 0 |
| 194 | 172 | Medford Leas | NJ | 536 | 393 | 119 | 24 | 2 | 1 | 1 | 0 | 0 |
| 195 | 182 | Wesley Woods Senior Living | GA | 477 | 361 | 93 | 23 | 10 | 2 | 8 | 0 | 0 |
| 196 | 45 | Bethesda Senior Living Communities | СО | 1,621 | 155 | 1,466 | 0 | 18 | 0 | 1 | 17 | 0 |
| 197 | NR | Baruch Senior Ministries | MI | 957 | 2 | 955 | 0 | 24 | 0 | 0 | 24 | 0 |
| 198 | 41 | Providence Life Services | IL | 1,526 | 725 | 801 | 0 | 8 | 1 | 4 | 1 | 2 |
| 199 | 111 | Vista Prairie Communities | MN | 736 | 100 | 636 | 0 | 8 | 0 | 0 | 8 | 0 |
| 200 | NR | Avinity fka Twin Cities City Christian Homes | MN | 505 | 341 | 164 | 0 | 7 | 0 | 5 | 2 | 0 |

The Nation's Largest Not-for-Profit Multi-Site Senior Living Organizations The Over 200

The LZ 200 stops at the 200th largest system, leaving a number of senior living systems just beyond the list's cut-off. The Over 200 are additional organizations that rank beyond the largest 200.

| Over 200 (393 to 131 Total Units) |
|---|
| Bethany Life (IA) |
| Jewish Senior Life of Metropolitan Detroit (MI) |
| Los Angeles Jewish Home (CA) |
| Masonic Homes of California (CA) |
| Miravida (WI) |
| Presbyterian Senior Care of WNY, Inc. (NY) |
| Saint Mary's Home of Erie (NY) |
| Silverstone Living (NH) |
| Sunset Retirement Communities, Inc. (OH) |
| Three Pillars Senior Living Communities (WI) |
| Valley View Retirement Community (PA) |


The Rankings: Change at a Glance *Greatest Changes in Units*

| Greatest Increase and Decrease | State | YE 2018 Units | YE 2017 Units | Change |
|---|-------|---------------|---------------|--------|
| Greatest Increase | | | | |
| Ascension Senior Living | МО | 7,722 | 4,624 | +3,098 |
| National Senior Campuses | MD | 20,513 | 19,645 | +868 |
| Concordia Lutheran Ministries | PA | 2,712 | 2,011 | +701 |
| Presbyterian Homes and Services | MN | 7,824 | 7,433 | +391 |
| Westminster Communities of Florida | FL | 3,934 | 3,555 | +379 |
| Brazos Presbyterian Homes | ТХ | 747 | 399 | +348 |
| Greatest Decrease | | | | |
| The Evangelical Lutheran Good Samaritan Society | SD | 16,557 | 17,343 | -786 |
| Bethesda Health Group | МО | 1,396 | 1,669 | -273 |
| Holland Home | MI | 1,184 | 1,434 | -250 |
| Ecumen | MN | 2,109 | 2,354 | -245 |
| Masonicare | СТ | 1,326 | 1,547 | -221 |
| Morningside Ministries | ТХ | 707 | 886 | -179 |

The Rankings: Change at a Glance *Greatest Changes in Rank*

| Greatest Upward and Downward Change | State | 2019 Rank | 2018 Rank | Change |
|-------------------------------------|-------|-----------|-----------|--------|
| Greatest Upward Movement | | | | |
| Brazos Presbyterian Homes | ТХ | 131 | 196 | +65 |
| Masonic Homes of Kentucky | KY | 101 | 147 | +46 |
| Wesley fka Wesley Homes | WA | 95 | 139 | +44 |
| Cassia fka Augustana/Elim Care | MN | 13 | 49 | +36 |
| Concordia Lutheran Ministries | PA | 22 | 35 | +13 |
| WesleyLife | IA | 44 | 57 | +13 |
| Greatest Downward Movement | | | | |
| Morningside Ministries | ТХ | 138 | 99 | -39 |
| Vista Prairie Communities | MN | 134 | 111 | -23 |
| Wellspring Lutheran Services | MI | 150 | 131 | -19 |
| Clark Retirement Community | MI | 200 | 183 | -17 |
| Bethesda Health Group | МО | 56 | 42 | -14 |





Chapter 4



Analysis of the Data

The LeadingAge Ziegler 200 are examined through categories, including: total units, total communities, geographic coverage, location, ratings, accreditation, number of employees, affiliations, founding dates, provision of government-subsidized (affordable) housing, and the provision of home and community-based services. The two prior year's publications also added items regarding technology adoption, the existence of a foundation within the organization, and a deeper dive into future growth plans for various models of home and community-based care.

Units

The first analysis of the 2019 LZ 200 provides a side-by-side comparison of the unit mix for 2018 compared to 2017 for each of the organizations. The 2019 LZ 200 organizations own nearly 300,000 market-rate senior living units. By breaking the data into the largest 10, 25, 50, 100, and 150 (Chart 4-1c), it is evident that the ratio of units held by the largest 50 compared with the percentage of total units in the LZ 200 is not balanced, (e.g., the largest 50 systems hold roughly 60% of the total units). The 10 largest systems own nearly 30% of the total LZ 200 units. The average system within the 2019 LZ 200 reported nearly 1,510 units in 2018 (Chart 4-1b). Approximately 45% of the 2019 LZ 200's total communities are Life Plan Communities, with the remaining 56% evenly divided between stand-alone ILs, ALs, and NHs.

Summary of Not-for-Profit Units. These columns show the total number of units, followed by a breakdown of this total by level of care for each system. The first set of columns show the unit mix as of 12/31/18. The second set of columns show the unit mix as of 12/31/17.

Change in Total Units from 2017 to 2018. This column provides the change in the listed organization's TOTAL market-rate units (all levels of care) between year-end 2018 and year-end 2017.

Section 4-1b provides two examinations of three-year comparisons of the LZ 200 organizations. The first table details the total number of units by level of care among the largest 10, 25, 50, 100, 150, and 200 organizations. The percentage of total units is detailed in 4-1b as well as 4-1c. This section also examines the unit mix between each of the three years' listings (e.g., the unit mix of the 2016 LZ 150 compared to the unit mix of the 2017 LZ 150 and the unit mix of the 2018 LZ 200, compared to the unit mix of the 2019 LZ 200). Chart 4-1d provides a more graphic illustration of the type of change occurring in the LZ 200.

For all the year-over-year comparisons made in 4.1b-4.1e, note the increase to 150 and 200 as part of the 2014, 2015, 2016, 2017, and 2018 publications. In some instances, two figures are calculated for the current publication, one that reflects the largest 100, 150, and allows for consistent year-over-year comparisons, and one that reflects the figures for the full 200 listing.

Communities

The unit analysis presented in Chart 4-1a is followed by a side-by-side comparison in Chart 4-2a of the community portfolios of the 2019 LZ 200 for 2018 compared to their portfolios at the end of 2017.

Summary of Not-for-Profit Communities. Community, as noted earlier, is the term used to refer to any type of community owned by the LZ 200, whether stand-alone nursing home (NH), assisted living community (AL), independent living community (IL), or Life Plan Community (LPC). Again, government-subsidized (affordable) housing properties are excluded from the count of communities shown for the LZ 200 (these properties are examined in Chapter 6). The first set of columns in Chart 4-2a shows the communities owned, by type, as of 12/31/18. The second set of columns shows the communities owned, by type, as of 12/31/17.

Change in Total Communities from 2017 to 2018. This column provides the change in the listed organization's TOTAL communities (all types, excluding

affordable housing and managed) between year-end 2017 and year-end 2018. Chart 4-2b provides two examinations of three-year comparisons of the LZ 200 organizations. The first half of the chart examines the community holdings between each of the three years' LZ 150 listings (e.g., the types of communities owned by the 2016 LZ 150, and 2017 LZ 150 compared to types of communities owned by the 2018 LZ 200, compared to the types of communities owned by the 2019 LZ 200). As with the year-over-year unit comparisons, in some instances, two figures are calculated for the current publication, one that reflects the largest 150 and allows for consistent year-over-year comparisons, and one that reflects the figures for the full 200 listing.

Affordable Housing

The ranking of the LZ 200 organizations by the number of affordable (nonmarket-rate) units is included with this research to show that several of the LZ 200 have a strong commitment to the provision of this type of senior living. This ranking may allow senior management and others the opportunity to compare their organizations with other organizations that are providing services to a full spectrum of income levels. Section 4-15 and Chapter 6 detail these listings. The data reveal that among the LZ 200, 50% have affordable housing units.

| Rank | Rank | | | | | Summai | ry of Not | -for-Profit | Units | | | Change in |
|------|------|---|-------|--------|--------|--------|-----------|-------------|--------|-------|-------|-------------------------------|
| | | | | | 2018 เ | Jnits | | | 2017 | Jnits | | Total Units from 2017 to 2018 |
| 2019 | 2018 | System Name | State | Total | ILU | ALU | NCB | Total | ILU | ALU | NCB | |
| 1 | 1 | National Senior Campuses | MD | 20,513 | 17,764 | 1,556 | 1,193 | 19,645 | 16,861 | 1,482 | 1,302 | 868 |
| 2 | 2 | The Evangelical Lutheran Good Samaritan Society | SD | 16,557 | 5,038 | 2,179 | 9,340 | 17,343 | 5,117 | 2,231 | 9,995 | -786 |
| 3 | 3 | Acts Retirement Services, Inc. | PA | 8,626 | 6,121 | 980 | 1,525 | 8,370 | 5,965 | 914 | 1,491 | 256 |
| 4 | 4 | Presbyterian Homes and Services | MN | 7,824 | 3,994 | 2,352 | 1,478 | 7,433 | 3,813 | 2,299 | 1,321 | 391 |
| 5 | 8 | Ascension Living | МО | 7,722 | 1,957 | 1,203 | 4,562 | 4,624 | 937 | 833 | 2,854 | 3,098 |
| 6 | 6 | Trinity Health Senior Communities | MI | 6,377 | 2,228 | 1,102 | 3,047 | 6,377 | 2,228 | 1,102 | 3,047 | 0 |
| 7 | 5 | Covenant Retirement Communities | IL | 4,901 | 3,116 | 842 | 943 | 4,901 | 3,112 | 843 | 946 | 0 |
| 8 | 7 | HumanGood | СА | 4,714 | 2,911 | 887 | 916 | 4,704 | 2,908 | 880 | 916 | 10 |
| 9 | 9 | Benedictine Health System | MN | 4,561 | 720 | 1,398 | 2,443 | 4,602 | 681 | 1,390 | 2,531 | -41 |
| 10 | 10 | Retirement Housing Foundation | CA | 4,097 | 2,645 | 841 | 611 | 4,121 | 2,645 | 865 | 611 | -24 |
| 11 | 11 | Lifespace, Inc. | IA | 4,014 | 3,011 | 174 | 829 | 4,034 | 3,031 | 174 | 829 | -20 |
| 12 | 15 | Westminster Communities of Florida | FL | 3,934 | 2,642 | 511 | 781 | 3,555 | 2,271 | 503 | 781 | 379 |
| 13 | 49 | Cassia fka Augustana Care/Elim Care | MN | 3,920 | 522 | 1,512 | 1,886 | 3,735 | 466 | 1,367 | 1,902 | 185 |
| 14 | 12 | The Kendal Corporation | PA | 3,640 | 2,516 | 612 | 512 | 3,654 | 2,497 | 605 | 552 | -14 |
| 15 | 13 | Presbyterian Senior Living | PA | 3,601 | 1,920 | 547 | 1,134 | 3,598 | 1,917 | 547 | 1,134 | 3 |
| 16 | 14 | Lutheran Senior Services | MO | 3,560 | 1,679 | 744 | 1,137 | 3,573 | 1,681 | 744 | 1,146 | -13 |
| 17 | 16 | Asbury Communities, Inc. | MD | 3,353 | 2,120 | 501 | 732 | 3,458 | 2,122 | 457 | 879 | -105 |
| 18 | 18 | Ohio Living | ОН | 3,309 | 1,747 | 575 | 987 | 3,201 | 1,713 | 548 | 940 | 108 |
| 19 | 19 | The Carmelite System, Inc. | NY | 3,129 | 144 | 421 | 2,564 | 3,129 | 144 | 421 | 2,564 | 0 |
| 20 | 20 | Pacific Retirement Services, Inc. | OR | 3,084 | 2,311 | 380 | 393 | 3,087 | 2,298 | 379 | 410 | -3 |
| 21 | 21 | Front Porch Communities and Services | CA | 2,819 | 2,108 | 193 | 518 | 2,805 | 2,063 | 202 | 540 | 14 |
| 22 | 35 | Concordia Lutheran Ministries | PA | 2,712 | 912 | 1,137 | 663 | 2,011 | 663 | 968 | 380 | 701 |
| 23 | 22 | Otterbein SeniorLife fka Otterbein Senior Lifestyle Choices | ОН | 2,626 | 1,123 | 476 | 1,027 | 2,659 | 1,106 | 476 | 1,077 | -33 |
| 24 | 23 | Springpoint Senior Living Inc. | NJ | 2,546 | 1,753 | 302 | 491 | 2,467 | 1,774 | 302 | 391 | 79 |
| 25 | 25 | Masonic Villages of the Grand Lodge of Pennsylvania | PA | 2,509 | 1,566 | 259 | 684 | 2,450 | 1,507 | 259 | 684 | 59 |

| Rank | Rank | | | | | Summa | ry of Not | -for-Profit | Units | | | Change in |
|------|------|--|-------|-------|--------|-------|-----------|-------------|-------|-------|-------|-------------------------------|
| | ß | | | | 2018 เ | Jnits | | | 2017 | Units | | Total Units from 2017 to 2018 |
| 2019 | 201 | System Name | State | Total | ILU | ALU | NCB | Total | ILU | ALU | NCB | |
| 26 | 24 | Volunteers of America | VA | 2,480 | 595 | 868 | 1,017 | 2,463 | 588 | 868 | 1,007 | 17 |
| 27 | 26 | Diakon Lutheran Social Ministries | PA | 2,410 | 918 | 531 | 961 | 2,409 | 909 | 531 | 969 | 1 |
| 28 | 28 | Christian Care | AZ | 2,399 | 1,911 | 420 | 68 | 2,069 | 1,656 | 345 | 68 | 330 |
| 29 | 28 | Presbyterian Manors of Mid-America, Inc. | KS | 2,325 | 920 | 563 | 842 | 2,329 | 911 | 577 | 841 | -4 |
| 30 | 32 | Shell Point Reitrement Community | FL | 2,183 | 1,406 | 449 | 328 | 2,127 | 1,405 | 394 | 328 | 56 |
| 31 | 29 | Christian Horizons | MO | 2,181 | 383 | 312 | 1,486 | 2,181 | 383 | 312 | 1,486 | 0 |
| 32 | 31 | Senior Quality Lifestyle Corporation | ТХ | 2,139 | 1,236 | 462 | 441 | 2,139 | 1,236 | 462 | 441 | 0 |
| 33 | 27 | Ecumen | MN | 2,109 | 376 | 1,391 | 342 | 2,354 | 376 | 1,452 | 526 | -245 |
| 34 | 34 | Willow Valley Communities | PA | 2,049 | 1,552 | 214 | 283 | 2,067 | 1,570 | 214 | 283 | -18 |
| 35 | 36 | Franciscan Communities, Inc. | IL | 1,945 | 739 | 436 | 770 | 1,925 | 739 | 436 | 750 | 20 |
| 36 | 37 | Homewood Retirement Centers | MD | 1,838 | 1,115 | 272 | 451 | 1,820 | 1,096 | 273 | 451 | 18 |
| 37 | 39 | Greencroft Communities | IN | 1,837 | 639 | 588 | 610 | 1,782 | 640 | 532 | 610 | 55 |
| 38 | 38 | Transforming Age | WA | 1,817 | 1,177 | 578 | 62 | 1,817 | 1,177 | 578 | 62 | 0 |
| 39 | 40 | ArchCare | NY | 1,782 | 0 | 59 | 1,723 | 1,782 | 0 | 59 | 1,723 | 0 |
| 40 | 54 | Loretto | NY | 1,684 | 210 | 551 | 923 | 1,684 | 210 | 551 | 923 | 0 |
| 41 | 44 | National Church Residences | OH | 1,649 | 851 | 566 | 232 | 1,628 | 821 | 508 | 299 | 21 |
| 42 | 43 | Covenant Health, Inc. | MA | 1,636 | 0 | 364 | 1,272 | 1,636 | 0 | 364 | 1,272 | 0 |
| 43 | 45 | Bethesda Senior Living Communities | СО | 1,621 | 155 | 1,466 | 0 | 1,621 | 155 | 1,466 | 0 | 0 |
| 44 | 57 | WesleyLife | IA | 1,594 | 765 | 338 | 491 | 1,440 | 681 | 304 | 455 | 154 |
| 45 | 46 | Hebrew SeniorLife, Inc. | MA | 1,592 | 659 | 119 | 814 | 1,592 | 659 | 119 | 814 | 0 |
| 46 | 47 | Presbyterian SeniorCare Network | PA | 1,591 | 396 | 520 | 675 | 1,591 | 396 | 520 | 675 | 0 |
| 47 | 48 | Covia Communities | CA | 1,589 | 1,076 | 137 | 376 | 1,588 | 1,075 | 137 | 376 | 1 |
| 48 | 50 | Lutheran Life Communities | IL | 1,551 | 408 | 360 | 783 | 1,559 | 408 | 362 | 789 | -8 |
| 49 | 41 | Providence Life Services | IL | 1,526 | 725 | 801 | 0 | 1,679 | 725 | 326 | 628 | -153 |
| 50 | 53 | Baptist Village Communities | ОК | 1,521 | 939 | 257 | 325 | 1,505 | 939 | 241 | 325 | 16 |

| Rank | Rank | | | | | Summa | ry of Not | -for-Profit | Units | | | Change in |
|------|------|---|-------|-------|------|-------|-----------|-------------|-------|-------|-----|-------------------------------|
| | 6 | | | | 2018 | Units | | | 2017 | Units | | Total Units from 2017 to 2018 |
| 2019 | 2018 | System Name | State | Total | ILU | ALU | NCB | Total | ILU | ALU | NCB | |
| 51 | 52 | Eskaton | CA | 1,506 | 392 | 688 | 426 | 1,506 | 392 | 688 | 426 | 0 |
| 52 | 55 | Magnolia Manor, Inc. | GA | 1,483 | 339 | 335 | 809 | 1,483 | 339 | 335 | 809 | 0 |
| 53 | 56 | Mississippi Methodist Senior Services, Inc. | MS | 1,446 | 788 | 338 | 320 | 1,446 | 788 | 338 | 320 | 0 |
| 54 | 59 | Presbyterian Homes | IL | 1,411 | 854 | 196 | 361 | 1,379 | 855 | 165 | 359 | 32 |
| 55 | 61 | Buckner Retirement Services, Inc. | ТХ | 1,398 | 829 | 280 | 289 | 1,323 | 724 | 273 | 326 | 75 |
| 56 | 42 | Bethesda Health Group, Inc. | MO | 1,396 | 733 | 78 | 585 | 1,669 | 729 | 78 | 862 | -273 |
| 57 | 60 | United Church Homes, Inc. | ОН | 1,381 | 336 | 275 | 770 | 1,371 | 326 | 275 | 770 | 10 |
| 58 | 51 | Masonicare | CT | 1,326 | 651 | 309 | 366 | 1,547 | 585 | 433 | 529 | -221 |
| 59 | 62 | SantaFe Senior Living Inc. | FL | 1,306 | 876 | 316 | 114 | 1,306 | 876 | 316 | 114 | 0 |
| 60 | 63 | Lutheran Service Carolinas | NC | 1,302 | 311 | 259 | 732 | 1,243 | 257 | 254 | 732 | 59 |
| 61 | 67 | Presbyterian Villages of Michigan | MI | 1,270 | 917 | 251 | 102 | 1,210 | 915 | 205 | 90 | 60 |
| 62 | NR | Immanuel | NE | 1,268 | 645 | 393 | 230 | 0 | 0 | 0 | 0 | NR |
| 63 | 64 | Wesley Enhanced Living | PA | 1,235 | 629 | 246 | 360 | 1,235 | 629 | 246 | 360 | 0 |
| 64 | 68 | BHI Senior Living, Inc. | IN | 1,220 | 289 | 611 | 320 | 1,205 | 274 | 611 | 320 | 15 |
| 65 | 66 | SpiriTrust Lutheran | PA | 1,216 | 557 | 315 | 344 | 1,218 | 553 | 321 | 344 | -2 |
| 66 | 65 | Friendship Senior Options | IL | 1,215 | 751 | 181 | 283 | 1,226 | 762 | 181 | 283 | -11 |
| 67 | 67 | American Baptist Homes of the Midwest | MN | 1,200 | 374 | 209 | 617 | 1,200 | 374 | 209 | 617 | 0 |
| 68 | 78 | Heritage Ministries | NY | 1,195 | 293 | 183 | 719 | 1,038 | 284 | 196 | 558 | 157 |
| 69 | 58 | Holland Home | MI | 1,184 | 737 | 288 | 159 | 1,434 | 723 | 450 | 261 | -250 |
| 70 | 70 | Pinnacle Living | VA | 1,175 | 493 | 443 | 239 | 1,187 | 509 | 440 | 238 | -12 |
| 71 | 71 | LifeSpire of Virginia | VA | 1,171 | 735 | 219 | 217 | 1,168 | 732 | 219 | 217 | 3 |
| 72 | 72 | Phoebe Ministries | PA | 1,163 | 370 | 259 | 534 | 1,163 | 370 | 259 | 534 | 0 |
| 73 | 79 | Walker Methodist | MN | 1,140 | 579 | 212 | 349 | 1,140 | 579 | 212 | 349 | 0 |
| 74 | 73 | Integrace, Inc. | MD | 1,133 | 630 | 228 | 275 | 1,137 | 634 | 228 | 275 | -4 |
| 75 | 74 | Lutheran SeniorLife | PA | 1,123 | 489 | 192 | 442 | 1,083 | 449 | 192 | 442 | 40 |

| Rank | Rank | | | | | Summa | ry of Not | -for-Profit | t Units | | | Change in |
|------|------|--|-------|-------|------|-------|-----------|-------------|---------|-------|-----|-------------------------------|
| | | | | | 2018 | Jnits | | | 2017 | Units | | Total Units from 2017 to 2018 |
| 2019 | 201 | System Name | State | Total | ILU | ALU | NCB | Total | ILU | ALU | NCB | |
| 76 | 86 | Methodist Retirement Communities | ТХ | 1,088 | 504 | 331 | 253 | 973 | 432 | 288 | 253 | 115 |
| 77 | 75 | Lutheran Homes of South Carolina, Inc. | SC | 1,074 | 410 | 307 | 357 | 1,078 | 409 | 309 | 360 | -4 |
| 78 | 76 | Eventide | MN | 1,067 | 71 | 442 | 554 | 1,067 | 71 | 442 | 554 | 0 |
| 79 | 77 | United Methodist Homes | NY | 1,066 | 364 | 271 | 431 | 1,059 | 360 | 273 | 426 | 7 |
| 80 | 80 | Presbyterian Communities of South Carolina | SC | 1,015 | 412 | 329 | 274 | 1,024 | 393 | 335 | 296 | -9 |
| 81 | 90 | Saint Therese | MN | 1,009 | 466 | 133 | 410 | 946 | 402 | 134 | 410 | 63 |
| 82 | 83 | Elant | NY | 995 | 148 | 144 | 703 | 995 | 148 | 144 | 703 | 0 |
| 83 | NR | Felician Services, Inc. | IL | 990 | 177 | 268 | 545 | 0 | 0 | 0 | 0 | NR |
| 84 | 82 | Friendship Villages of St. Louis | MO | 982 | 691 | 83 | 208 | 1,014 | 682 | 93 | 239 | -32 |
| 85 | 84 | Blue Skies of Texas | ТΧ | 980 | 724 | 129 | 127 | 988 | 732 | 129 | 127 | -8 |
| 86 | 87 | Liberty Lutheran Services | PA | 972 | 437 | 318 | 217 | 972 | 437 | 318 | 217 | 0 |
| 87 | 88 | The Presbyterian Homes, Inc. | NC | 970 | 648 | 133 | 189 | 970 | 648 | 133 | 189 | 0 |
| 88 | NR | Baruch Senior Ministries | MI | 957 | 2 | 955 | 0 | 0 | 0 | 0 | 0 | NR |
| 89 | 92 | Haverland Carter Lifestyle Group | NM | 954 | 414 | 442 | 98 | 934 | 414 | 422 | 98 | 20 |
| 90 | 97 | Oakwood Lutheran Senior Ministries, Inc. | WI | 953 | 621 | 220 | 112 | 893 | 621 | 160 | 112 | 60 |
| 91 | 89 | United Church Homes and Services | NC | 953 | 535 | 90 | 328 | 955 | 537 | 90 | 328 | -2 |
| 92 | 101 | Western Home Services | IA | 950 | 526 | 229 | 195 | 878 | 519 | 227 | 132 | 72 |
| 93 | 91 | Sequoia Living fka Northern California Presbyterian Homes & Services | CA | 946 | 702 | 103 | 141 | 944 | 702 | 101 | 141 | 2 |
| 94 | 93 | The United Methodist Retirement Homes, Inc. | NC | 943 | 633 | 108 | 202 | 931 | 621 | 108 | 202 | 12 |
| 95 | 139 | Wesley fka Wesley Homes | WA | 930 | 592 | 154 | 184 | 707 | 433 | 90 | 184 | 223 |
| 96 | 200+ | Christian Care Communities | KY | 930 | 365 | 160 | 405 | 838 | 365 | 160 | 313 | 92 |
| 97 | 95 | Menno Haven | PA | 918 | 484 | 178 | 256 | 920 | 531 | 177 | 212 | -2 |
| 98 | 96 | Presbyterian Communities & Services | ΤX | 917 | 377 | 208 | 332 | 917 | 377 | 208 | 332 | 0 |
| 99 | NR | St. John's | NY | 916 | 403 | 38 | 475 | 0 | 0 | 0 | 0 | NR |
| 100 | 94 | Presby's Inspired Life | PA | 915 | 463 | 192 | 260 | 921 | 460 | 201 | 260 | -6 |

| Rank | Rank | | | | | Change in | | | | | | |
|------|------|---|----|-------|------|-----------|-----|-------|------|-------|-----|-------------------------------|
| 9 Ra | 00 | | | | 2018 | Jnits | | | 2017 | Units | | Total Units from 2017 to 2018 |
| 2019 | 201 | System Name | | Total | ILU | ALU | NCB | Total | ILU | ALU | NCB | |
| 101 | 147 | Masonic Homes of Kentucky | KY | 895 | 450 | 201 | 244 | 663 | 269 | 150 | 244 | 232 |
| 102 | 102 | Givens Estates | NC | 894 | 673 | 91 | 130 | 865 | 644 | 91 | 130 | 29 |
| 103 | 81 | United Methodist Communities | NJ | 878 | 88 | 542 | 248 | 1,024 | 88 | 684 | 252 | -146 |
| 104 | 103 | St. Ann's of Greater Rochester, Inc. | NY | 863 | 246 | 75 | 542 | 863 | 246 | 75 | 542 | 0 |
| 105 | 114 | Christian Living Communities | СО | 855 | 464 | 195 | 196 | 811 | 422 | 193 | 196 | 44 |
| 106 | 107 | Goodwin House Incorporated | VA | 850 | 580 | 121 | 149 | 839 | 580 | 110 | 149 | 11 |
| 107 | 104 | Living Branches | PA | 849 | 460 | 246 | 143 | 849 | 460 | 246 | 143 | 0 |
| 108 | 134 | St. Andrew's Resources for Seniors | MO | 839 | 379 | 179 | 281 | 839 | 379 | 179 | 281 | 0 |
| 109 | 109 | The New Jewish Home | NY | 838 | 24 | 0 | 814 | 838 | 24 | 0 | 814 | 0 |
| 110 | 108 | Lutheran Social Ministries of Maryland fka Carroll Lutheran Village | MD | 823 | 639 | 69 | 115 | 838 | 637 | 86 | 115 | -15 |
| 111 | 100 | Ingleside | MD | 820 | 606 | 79 | 135 | 885 | 607 | 113 | 165 | -65 |
| 112 | 106 | Sun Health Senior Living, LLC | AZ | 813 | 634 | 64 | 115 | 845 | 637 | 61 | 147 | -32 |
| 113 | 113 | Luthercare | PA | 810 | 473 | 126 | 211 | 811 | 474 | 126 | 211 | -1 |
| 114 | 115 | Messiah Lifeways | PA | 806 | 439 | 183 | 184 | 806 | 439 | 183 | 184 | 0 |
| 115 | 116 | Simpson Senior Services | PA | 802 | 454 | 170 | 178 | 802 | 454 | 170 | 178 | 0 |
| 116 | 130 | Life Enriching Communities | OH | 800 | 522 | 134 | 144 | 746 | 466 | 136 | 144 | 54 |
| 117 | 118 | Mather LifeWays | IL | 798 | 665 | 56 | 77 | 792 | 665 | 56 | 71 | 6 |
| 118 | 122 | Wesley Willows | IL | 798 | 536 | 171 | 91 | 774 | 513 | 170 | 91 | 24 |
| 119 | 112 | National Lutheran Communities & Services | MD | 795 | 435 | 180 | 180 | 818 | 518 | 120 | 180 | -23 |
| 120 | 119 | The Ohio Masonic Home | OH | 788 | 378 | 246 | 164 | 782 | 378 | 240 | 164 | 6 |
| 121 | 121 | Garden Spot Communities | PA | 774 | 569 | 86 | 119 | 774 | 569 | 86 | 119 | 0 |
| 122 | 129 | Sunnyside Communities | VA | 772 | 496 | 142 | 134 | 759 | 496 | 129 | 134 | 13 |
| 123 | 123 | Amsterdam Continuing Care Health System, Inc. | NY | 771 | 229 | 44 | 498 | 771 | 229 | 44 | 498 | 0 |
| 124 | 120 | Lutheran Social Ministries of New Jersey, Inc. | NJ | 769 | 277 | 182 | 310 | 779 | 281 | 150 | 348 | -10 |
| 125 | 127 | Christian Care Centers Inc. | ТХ | 768 | 409 | 232 | 127 | 765 | 408 | 217 | 140 | 3 |

| Rank | Rank | | | | | Summa | ry of Not | -for-Profit | Units | | | Change in |
|--------|------|--|-------|-------|--------|-------|-----------|-------------|-------|-------|-----|-------------------------------|
| 9 R | | | | | 2018 เ | Jnits | | | 2017 | Units | | Total Units from 2017 to 2018 |
| 2019 | 2018 | System Name | State | Total | ILU | ALU | NCB | Total | ILU | ALU | NCB | |
| 126 | 124 | Samaritas | MI | 768 | 294 | 120 | 354 | 768 | 294 | 120 | 354 | 0 |
| 127 | 125 | Grace Inspired Ministries | PA | 767 | 451 | 151 | 165 | 767 | 451 | 151 | 165 | 0 |
| 128 | 126 | United Church of Christ Homes | PA | 766 | 267 | 124 | 375 | 766 | 267 | 124 | 375 | 0 |
| 129 | 133 | Landis Communities | PA | 748 | 496 | 149 | 103 | 738 | 486 | 149 | 103 | 10 |
| 130 | 196 | Brazos Presbyterian Homes Inc. | TX | 747 | 425 | 121 | 201 | 399 | 303 | 30 | 66 | 348 |
| 131 | 132 | The RiverWoods Group | NH | 742 | 531 | 124 | 87 | 742 | 531 | 124 | 87 | 0 |
| 132 | 117 | Cedar Community | WI | 740 | 411 | 203 | 126 | 800 | 413 | 232 | 155 | -60 |
| 133 | 111 | Vista Prairie Communities | MN | 736 | 100 | 636 | 0 | 827 | 100 | 727 | 0 | -91 |
| 134 | 138 | Moorings Park | FL | 731 | 511 | 114 | 106 | 713 | 493 | 114 | 106 | 18 |
| 135 | 136 | Methodist ElderCare Services | ОН | 726 | 337 | 283 | 106 | 726 | 337 | 283 | 106 | 0 |
| 136 | 137 | Emerald Communities | WA | 725 | 527 | 92 | 106 | 725 | 527 | 92 | 106 | 0 |
| 137 | 99 | Morningside Ministries | TX | 707 | 343 | 154 | 210 | 886 | 381 | 182 | 323 | -179 |
| 138 | 140 | Christian Health Care Center | NJ | 707 | 329 | 80 | 298 | 707 | 329 | 80 | 298 | 0 |
| 139 | 128 | United Methodist Memorial Home | IN | 699 | 188 | 255 | 256 | 764 | 188 | 255 | 321 | -65 |
| 140 | 141 | Lutheran Life Villages | IN | 692 | 150 | 115 | 427 | 692 | 150 | 115 | 427 | 0 |
| 141 | 143 | Maple Knoll Communities, Inc. | ОН | 686 | 388 | 91 | 207 | 684 | 387 | 90 | 207 | 2 |
| 142 | 145 | Sunset Retirement Communities & Services | MI | 681 | 299 | 268 | 114 | 682 | 304 | 225 | 153 | -1 |
| 143 | 144 | CRISTA Senior Living | WA | 680 | 382 | 131 | 167 | 680 | 382 | 131 | 167 | 0 |
| 144 | 146 | Vincentian Collaborative Services | PA | 675 | 66 | 82 | 527 | 675 | 66 | 82 | 527 | 0 |
| 145 | 142 | LifeStream Complete Senior Living, Inc. | AZ | 674 | 369 | 138 | 167 | 687 | 369 | 158 | 160 | -13 |
| 146 | 148 | Elder Care Alliance | CA | 658 | 135 | 464 | 59 | 658 | 135 | 464 | 59 | 0 |
| 147 | 149 | Albright Care Services | PA | 649 | 289 | 71 | 289 | 649 | 289 | 71 | 289 | 0 |
| 148 | 150 | Episcopal SeniorLife Communities | NY | 647 | 334 | 131 | 182 | 647 | 334 | 131 | 182 | 0 |
| 149 | NR | Community Wellness Partners, Inc. | NY | 640 | 124 | 0 | 516 | 0 | 0 | 0 | 0 | NR |
| 150 | 131 | Wellspring Lutheran Services | MI | 635 | 125 | 169 | 341 | 746 | 128 | 189 | 429 | -111 |

| Rank | Rank | | | | Summary of Not-for-Profit Units | | | | | | | Change in Total Units from |
|--------|------|---|-------|-------|---------------------------------|-----|-----|-------|------|--------------|-----|-------------------------------|
| 2019 R | l | | | | 2018 Units | | | | 2017 | 2017 to 2018 | | |
| 20, | 2018 | System Name | State | Total | ILU | ALU | NCB | Total | ILU | ALU | NCB | |
| 151 | 155 | United Methodist Retirement Communities, Inc. | MI | 631 | 330 | 216 | 85 | 619 | 318 | 216 | 85 | 12 |
| 152 | 152 | Chelsea Jewish Lifecare, Inc. | MA | 623 | 3 | 256 | 364 | 623 | 3 | 256 | 364 | 0 |
| 153 | 154 | Baptist Retirement Homes of North Carolina | NC | 621 | 272 | 140 | 209 | 621 | 272 | 140 | 209 | 0 |
| 154 | 156 | Smith Senior Living | IL | 612 | 322 | 144 | 146 | 611 | 322 | 143 | 146 | 1 |
| 155 | 157 | Deaconess Abundant Life Communities | MA | 598 | 377 | 138 | 83 | 598 | 377 | 138 | 83 | 0 |
| 156 | 158 | Genacross Lutheran Services | ОН | 598 | 142 | 171 | 285 | 598 | 142 | 171 | 285 | 0 |
| 157 | 159 | St. John's Lutheran Ministries, Inc. | MT | 588 | 145 | 257 | 186 | 588 | 145 | 257 | 186 | 0 |
| 158 | 160 | Shepherd of the Valley Lutheran Retirement Services | ОН | 587 | 238 | 229 | 120 | 587 | 238 | 229 | 120 | 0 |
| 159 | 161 | Baptist Homes Society | PA | 584 | 257 | 138 | 189 | 584 | 257 | 138 | 189 | 0 |
| 160 | 163 | Episcopal Retirement Services | ОН | 576 | 267 | 115 | 194 | 575 | 258 | 126 | 191 | 1 |
| 161 | 105 | Ebenezer Society | MN | 575 | 0 | 320 | 255 | 575 | 0 | 320 | 255 | 0 |
| 162 | 164 | Friends Homes, Inc. | NC | 573 | 364 | 100 | 109 | 573 | 364 | 100 | 109 | 0 |
| 163 | 153 | Porter Hills | MI | 571 | 338 | 132 | 101 | 622 | 346 | 126 | 150 | -51 |
| 164 | 162 | Sholom | MN | 568 | 154 | 142 | 272 | 583 | 153 | 143 | 287 | -15 |
| 165 | NR | Havenwood Heritage Heights | NH | 567 | 367 | 63 | 137 | 0 | 0 | 0 | 0 | NR |
| 166 | 165 | Episcopal Communities and Services for Seniors | CA | 564 | 436 | 80 | 48 | 569 | 437 | 80 | 52 | -5 |
| 167 | 166 | Bethel | NY | 563 | 170 | 130 | 263 | 0 | 0 | 0 | 0 | NR |
| 168 | 168 | Christian Village Communities | ОН | 559 | 221 | 190 | 148 | 559 | 221 | 190 | 148 | 0 |
| 169 | 169 | Friendly Senior Living | NY | 554 | 298 | 56 | 200 | 554 | 298 | 56 | 200 | 0 |
| 170 | 170 | Bethany Lutheran Homes, Inc. | WI | 545 | 170 | 252 | 123 | 545 | 170 | 252 | 123 | 0 |
| 171 | 171 | Church Homes, Inc. | СТ | 542 | 319 | 24 | 199 | 542 | 319 | 24 | 199 | 0 |
| 172 | NR | Cardinal Ritter Senior Services | MO | 541 | 205 | 90 | 246 | 0 | 0 | 0 | 0 | NR |
| 173 | 172 | Medford Leas | NJ | 536 | 393 | 119 | 24 | 538 | 395 | 119 | 24 | -2 |
| 174 | 173 | Rockwood Retirement Communities | WA | 529 | 365 | 99 | 65 | 529 | 365 | 99 | 65 | 0 |
| 175 | 174 | EHM Senior Solutions | MI | 529 | 112 | 70 | 347 | 529 | 112 | 70 | 347 | 0 |

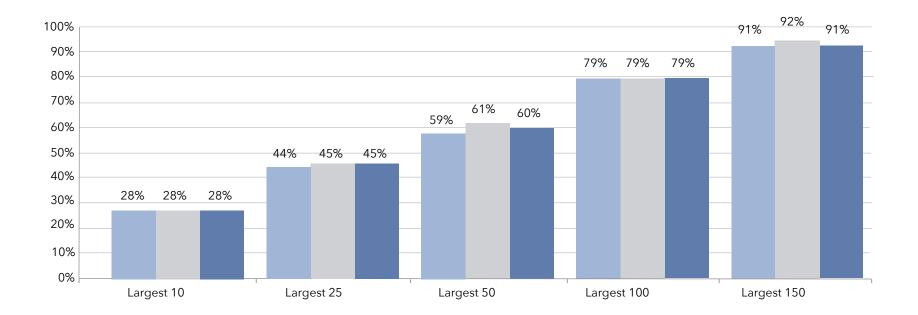
| Rank | Rank | | | Summary of Not-for-Profit Units | | | | | | | | Change in |
|--------|------|---|-------|---------------------------------|---------|--------|--------|---------|---------|--------|--------|-------------------------------|
| 9 R | ∞ | | | | 2018 เ | Jnits | | | 2017 เ | Jnits | | Total Units from 2017 to 2018 |
| 2019 | 201 | System Name | State | Total | ILU | ALU | NCB | Total | ILU | ALU | NCB | |
| 176 | 175 | The Lutheran Home Association | MN | 525 | 161 | 157 | 207 | 525 | 161 | 157 | 207 | 0 |
| 177 | 178 | Redstone Presbyterian SeniorCare | PA | 507 | 296 | 134 | 77 | 502 | 292 | 133 | 77 | 5 |
| 178 | 176 | United Methodist Homes | СТ | 507 | 90 | 297 | 120 | 507 | 90 | 297 | 120 | 0 |
| 179 | NR | Avinity fka Twin Cities City Christian Homes | MN | 505 | 341 | 164 | 0 | 0 | 0 | 0 | 0 | NR |
| 180 | 85 | Presbyterian Homes of Georgia | GA | 501 | 117 | 89 | 295 | 501 | 117 | 89 | 295 | 0 |
| 181 | 179 | Judson Services, Inc. | ОН | 500 | 227 | 135 | 138 | 500 | 227 | 135 | 138 | 0 |
| 182 | 151 | Bethany St. Joseph Corporation | WI | 497 | 135 | 158 | 204 | 497 | 135 | 158 | 204 | 0 |
| 183 | 180 | The Eliza Jennings Senior Care Network | ОН | 486 | 175 | 89 | 222 | 486 | 175 | 89 | 222 | 0 |
| 184 | 198 | Knute Nelson | MN | 484 | 211 | 180 | 93 | 396 | 162 | 141 | 93 | 88 |
| 185 | 181 | United Methodist Services for the Aging | PA | 480 | 173 | 168 | 139 | 480 | 173 | 168 | 139 | 0 |
| 186 | 182 | Wesley Woods Senior Living | GA | 477 | 361 | 93 | 23 | 477 | 361 | 93 | 23 | 0 |
| 187 | 184 | Presbyterian Homes and Services of Kentucky | KY | 466 | 185 | 0 | 281 | 466 | 185 | 0 | 281 | 0 |
| 188 | 185 | The Loomis Communities | MA | 459 | 359 | 58 | 42 | 460 | 359 | 59 | 42 | -1 |
| 189 | 195 | Allegheny Lutheran Social Ministries | PA | 451 | 203 | 96 | 152 | 405 | 157 | 96 | 152 | 46 |
| 190 | 186 | Beechwood Health Care Center, Inc. | NY | 447 | 110 | 65 | 272 | 444 | 110 | 62 | 272 | 3 |
| 191 | 177 | Michigan Masonic Homes | MI | 442 | 38 | 155 | 249 | 442 | 38 | 155 | 249 | 0 |
| 192 | 187 | Council for Jewish Elderly | IL | 441 | 36 | 165 | 240 | 441 | 36 | 165 | 240 | 0 |
| 193 | 188 | Willow Brook Christian Communities | ОН | 437 | 230 | 123 | 84 | 437 | 230 | 123 | 84 | 0 |
| 194 | 200+ | Baptist Life Communities | KY | 428 | 150 | 60 | 218 | 405 | 157 | 96 | 152 | 23 |
| 195 | 189 | Skaalen Retirement Services | WI | 421 | 229 | 101 | 91 | 431 | 229 | 101 | 101 | -10 |
| 196 | 192 | A.G. Rhodes | GA | 418 | 0 | 0 | 418 | 418 | 0 | 0 | 418 | 0 |
| 197 | 194 | Parker Health Group, Inc. fka Francis E. Parker Memorial Home, Inc. | NJ | 407 | 0 | 60 | 347 | 407 | 0 | 60 | 347 | 0 |
| 198 | 197 | Colonial Senior Services, Inc. | ОН | 403 | 175 | 100 | 128 | 397 | 169 | 100 | 128 | 6 |
| 199 | 183 | Clark Retirement Community | MI | 402 | 110 | 253 | 39 | 474 | 110 | 253 | 111 | -72 |
| 200 | 190 | SCBMA | SC | 402 | 94 | 134 | 174 | 428 | 212 | 40 | 176 | -26 |
| | | TOTAL UNITS | | 301,870 | 146,952 | 62,360 | 92,558 | 289,278 | 140,151 | 58,685 | 90,440 | 5,645 |

Organizational Characteristics: Units Summary of Unit Mix (by Largest 10, 25, 50, 100, 150, & Total)

| Largest | ILU | ALU | NCB | Total Units | Percent as total of LZ 200 units |
|---------|---------|--------|--------|-------------|-------------------------------------|
| 10 | 46,494 | 13,340 | 26,058 | 85,892 | 28% |
| 25 | 72,568 | 21,684 | 40,396 | 134,648 | 45% |
| 50 | 91,719 | 34,306 | 55,671 | 181,696 | 60% |
| 100 | 117,485 | 47,575 | 72,889 | 237,949 | 79% |
| 150 | 136,481 | 55,655 | 83,907 | 276,043 | 91% |
| 200 | 146,952 | 62,360 | 92,558 | 301,870 | 100% |

| Analysis of Unit Mix for Each | Year's Respe | ective LZ 150 | & LZ 200 L | Largest | 2018 Total Units | 2017 Total Units | Change in Total Units | Percent Change in Total Units | |
|-----------------------------------|--------------|---------------|------------|---------|---------------------|---------------------|--------------------------|-------------------------------------|------|
| 2015 LZ 150 2014 avg units/system | 773.4 | 311.4 | 451.7 | 1,531.6 | 10 | 85,892 | 82,120 | 3,772 | 4.4% |
| Percent of total | 50.5% | 18.9% | 30.6% | 100% | 25 | 134,648 | 129,534 | 5,114 | 3.8% |
| 2016 LZ 150 2015 avg units/system | 827.1 | 342.9 | 547.4 | 1,717.4 | 50 | 181,696 | 176,321 | 5,375 | 3.0% |
| Percent of total | 48.2% | 20.0% | 31.9% | 100% | 100 | 237,949 | 228,162 | 9,787 | 4.1% |
| 2017 LZ 150 2016 avg units/system | 846.0 | 352.4 | 569.2 | 1,767.6 | 150 | 276,043 | 265,603 | 10,440 | 3.8% |
| Percent of total | 47.9% | 19.9% | 32.2% | 100% | 200 | 301,870 | 289,546 | 12,324 | 4.1% |
| 2018 LZ 200 2017 avg units/system | 714.8 | 298.7 | 464.8 | 1,478.3 | | | | | |
| Percent of total | 48.4% | 20.2% | 31.4% | 100% | | | | | |
| 2019 LZ 200 2018 avg units/system | 734.8 | 311.8 | 462.8 | 1509.4 | | | | | |
| Percent of total | 48.7% | 20.7% | 30.7% | 100% | | | | | |

Organizational Characteristics: Locations <u>Percentage of Total Units Owned</u> (by Largest 10, 25, 50, 100, & 150)

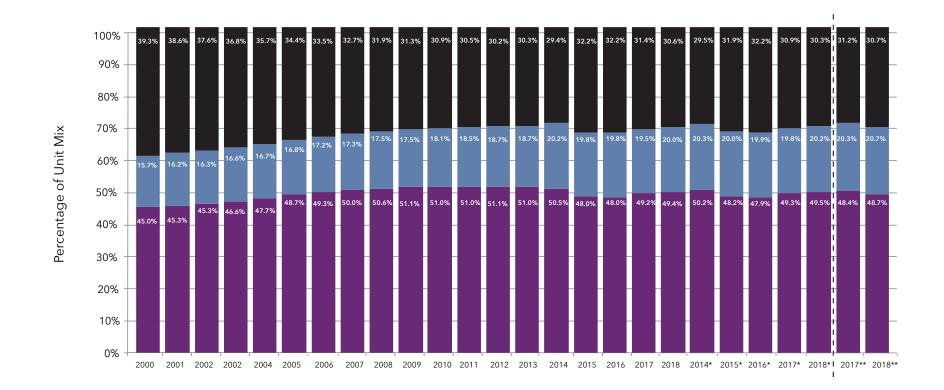


KEY: 2017 2018 2019

4-1c

2019 LZ 200 69

Organizational Characteristics Total Mix by Year, by Percent, 2000 Through 2018 for 2019 LZ 200



KEY:

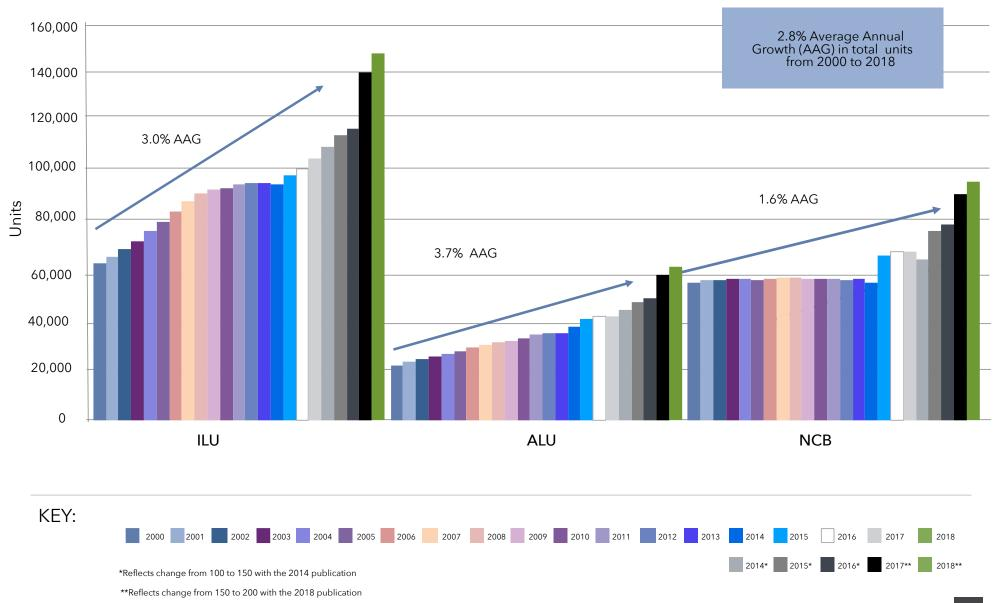
📕 ILU 📕 ALU 💻 NCB

*Reflects change from 100 to 150 with the 2014 publication

**Reflects change from 150 to 200 with the 2018 publication

4-1d

Organizational Characteristics: Locations Unit Type Comparison, 2000 Through 2018 for 2019 LZ 200



Organizational Characteristics: Communities Rank Detailed by Communities (2018 vs 2017)

| ank | Rank | | | Summary of Not-for-Profit Communities | | | | | | | | | | |
|-----------|------|---|----|---------------------------------------|-----|----|----|----|-------|--------|---------------------|----|----|--------------|
| 2018 Rank | | | | 2018 Communities | | | | | | 2019 C | Communities from | | | |
| 201 | 2017 | System Name | | Total | LPC | IL | AL | NH | Total | LPC | IL | AL | NH | 2017 to 2018 |
| 1 | 1 | National Senior Campuses | MD | 16 | 16 | 0 | 0 | 0 | 16 | 16 | 0 | 0 | 0 | 0 |
| 2 | 2 | The Evangelical Lutheran Good Samaritan Society | SD | 153 | 59 | 8 | 9 | 77 | 163 | 63 | 9 | 9 | 82 | -10 |
| 3 | 3 | Acts Retirement Services, Inc. | PA | 23 | 23 | 0 | 0 | 0 | 22 | 22 | 0 | 0 | 0 | 1 |
| 4 | 4 | Presbyterian Homes and Services | MN | 45 | 15 | 27 | 0 | 3 | 42 | 13 | 26 | 0 | 3 | 3 |
| 5 | 8 | Ascension Living | MO | 32 | 8 | 2 | 3 | 19 | 27 | 8 | 2 | 2 | 15 | 5 |
| 6 | 6 | Trinity Health Senior Communities | MI | 45 | 6 | 17 | 2 | 20 | 45 | 6 | 17 | 2 | 20 | 0 |
| 7 | 5 | Covenant Living Communities & Services | IL | 17 | 12 | 2 | 2 | 1 | 17 | 13 | 1 | 2 | 1 | 0 |
| 8 | 7 | HumanGood | CA | 18 | 17 | 1 | 0 | 0 | 18 | 17 | 1 | 0 | 0 | 0 |
| 9 | 9 | Benedictine Health System | MN | 34 | 24 | 1 | 4 | 5 | 35 | 24 | 1 | 4 | 6 | -1 |
| 10 | 10 | Retirement Housing Foundation | CA | 18 | 9 | 8 | 1 | 0 | 18 | 9 | 8 | 1 | 0 | 0 |
| 11 | 11 | Lifespace, Inc. | IA | 12 | 12 | 0 | 0 | 0 | 12 | 12 | 0 | 0 | 0 | 0 |
| 12 | 15 | Westminster Communities of Florida | FL | 12 | 10 | 2 | 0 | 0 | 10 | 10 | 0 | 0 | 0 | 2 |
| 13 | 49 | Cassia fka Augustana Care/Elim Care | MN | 51 | 0 | 5 | 28 | 18 | 48 | 0 | 5 | 25 | 18 | 3 |
| 14 | 12 | The Kendal Corporation | PA | 15 | 13 | 2 | 0 | 0 | 15 | 13 | 2 | 0 | 0 | 0 |
| 15 | 13 | Presbyterian Senior Living | PA | 20 | 12 | 6 | 2 | 0 | 20 | 12 | 6 | 2 | 0 | 0 |
| 16 | 14 | Lutheran Senior Services | MO | 11 | 8 | 0 | 1 | 2 | 11 | 8 | 0 | 1 | 2 | 0 |
| 17 | 16 | Asbury Communities, Inc. | MD | 7 | 7 | 0 | 0 | 0 | 8 | 7 | 0 | 0 | 1 | -1 |
| 18 | 18 | Ohio Living | ОН | 13 | 13 | 0 | 0 | 0 | 12 | 12 | 0 | 0 | 0 | 1 |
| 19 | 19 | The Carmelite System, Inc. | NY | 17 | 0 | 1 | 2 | 14 | 17 | 0 | 1 | 2 | 14 | 0 |
| 20 | 20 | Pacific Retirement Services, Inc. | OR | 9 | 9 | 0 | 0 | 0 | 9 | 8 | 1 | 0 | 0 | 0 |
| 21 | 21 | Front Porch Communities and Services | CA | 10 | 5 | 5 | 0 | 0 | 10 | 5 | 5 | 0 | 0 | 0 |
| 22 | 35 | Concordia Lutheran Ministries | PA | 14 | 6 | 0 | 6 | 2 | 12 | 5 | 0 | 6 | 1 | 2 |
| 23 | 22 | Otterbein SeniorLife fka Otterbein Senior Lifestyle Choices | ОН | 15 | 6 | 0 | 0 | 9 | 15 | 6 | 0 | 0 | 9 | 0 |
| 24 | 23 | Springpoint Senior Living Inc. | NJ | 9 | 8 | 0 | 0 | 1 | 8 | 8 | 0 | 0 | 0 | 0 |
| 25 | 25 | Masonic Villages of the Grand Lodge of Pennsylvania | PA | 5 | 3 | 1 | 0 | 1 | 5 | 3 | 1 | 0 | 1 | 0 |

| ank | Rank | | Summary of Not-for-Profit Communities 2018 Communities 2019 Communities | | | | | | | Change in Total | | | | |
|-----------|------|--|--|-------|------|-------|--------|----|-------|-----------------|-------|--------|----|---------------------|
| 2018 Rank | | | | | 2018 | Commu | nities | | | 2019 C | Commu | nities | | Communities from |
| 201 | 2017 | System Name | State | Total | LPC | IL | AL | NH | Total | LPC | IL | AL | NH | 2017 to 2018 |
| 26 | 24 | Volunteers of America | VA | 23 | 4 | 2 | 9 | 8 | 23 | 4 | 2 | 9 | 8 | 0 |
| 27 | 26 | Diakon Lutheran Social Ministries | PA | 9 | 9 | 0 | 0 | 0 | 9 | 9 | 0 | 0 | 0 | 0 |
| 28 | 33 | Christian Care | AZ | 7 | 0 | 6 | 0 | 1 | 6 | 0 | 5 | 0 | 1 | 1 |
| 29 | 28 | Presbyterian Manors of Mid-America, Inc. | KS | 17 | 16 | 0 | 1 | 0 | 17 | 16 | 0 | 1 | 0 | 0 |
| 30 | 32 | Shell Point Reitrement Community | FL | 2 | 2 | 0 | 0 | 0 | 2 | 2 | 0 | 0 | 0 | 0 |
| 31 | 29 | Christian Horizons | MO | 13 | 11 | 0 | 1 | 1 | 13 | 11 | 0 | 1 | 1 | 0 |
| 32 | 31 | Senior Quality Lifestyle Corporation | TX | 6 | 6 | 0 | 0 | 0 | 6 | 6 | 0 | 0 | 0 | 0 |
| 33 | 27 | Ecumen | MN | 30 | 0 | 5 | 20 | 5 | 32 | 0 | 5 | 20 | 7 | -2 |
| 34 | 34 | Willow Valley Communities | PA | 3 | 3 | 0 | 0 | 0 | 3 | 3 | 0 | 0 | 0 | 0 |
| 35 | 36 | Franciscan Communities, Inc. | IL | 8 | 4 | 1 | 3 | 0 | 8 | 4 | 1 | 3 | 0 | 0 |
| 36 | 37 | Homewood Retirement Centers | MD | 5 | 5 | 0 | 0 | 0 | 5 | 5 | 0 | 0 | 0 | 0 |
| 37 | 39 | Greencroft Communities | IN | 9 | 7 | 0 | 2 | 0 | 8 | 7 | 1 | 0 | 0 | 1 |
| 38 | 38 | Transforming Age | WA | 14 | 2 | 8 | 4 | 0 | 14 | 2 | 8 | 4 | 0 | 0 |
| 39 | 40 | ArchCare | NY | 6 | 0 | 0 | 1 | 5 | 6 | 0 | 0 | 1 | 5 | 0 |
| 40 | 54 | Loretto | NY | 9 | 1 | 2 | 4 | 2 | 8 | 1 | 2 | 4 | 1 | 1 |
| 41 | 44 | National Church Residences | ОН | 9 | 3 | 3 | 3 | 0 | 9 | 3 | 4 | 2 | 0 | 0 |
| 42 | 43 | Covenant Health, Inc. | MA | 12 | 0 | 0 | 3 | 9 | 13 | 0 | 0 | 4 | 9 | -1 |
| 43 | 45 | Bethesda Senior Living Communities | СО | 18 | 0 | 1 | 17 | 0 | 18 | 0 | 1 | 17 | 0 | 0 |
| 44 | 57 | WesleyLife | IA | 8 | 8 | 0 | 0 | 0 | 7 | 7 | 0 | 0 | 0 | 1 |
| 45 | 46 | Hebrew SeniorLife, Inc. | MA | 4 | 2 | 1 | 0 | 1 | 4 | 2 | 1 | 0 | 1 | 0 |
| 46 | 47 | Presbyterian SeniorCare Network | PA | 7 | 7 | 0 | 0 | 0 | 7 | 7 | 0 | 0 | 0 | 0 |
| 47 | 48 | Covia Communities | CA | 6 | 6 | 0 | 0 | 0 | 6 | 6 | 0 | 0 | 0 | 0 |
| 48 | 50 | Lutheran Life Communities | IL | 6 | 4 | 0 | 0 | 2 | 6 | 4 | 0 | 0 | 2 | 0 |
| 49 | 41 | Providence Life Services | IL | 8 | 1 | 4 | 1 | 2 | 9 | 1 | 4 | 1 | 3 | -1 |
| 50 | 53 | Baptist Village Communities | OK | 12 | 3 | 8 | 1 | 0 | 12 | 3 | 8 | 1 | 0 | 0 |

| ank | Rank | | | | | Summ | nary of N | lot-for-P | Profit Cor | nmuniti | es | | | Change in Total |
|-----------|------|---|-------|-------|------|-------|-----------|-----------|------------|---------|-------|--------|----|---------------------|
| 2018 Rank | | | | | 2018 | Commu | nities | | | 2019 C | Commu | nities | | Communities from |
| 201 | 2017 | System Name | State | Total | LPC | IL | AL | NH | Total | LPC | IL | AL | NH | 2017 to 2018 |
| 51 | 52 | Eskaton | CA | 12 | 1 | 1 | 7 | 3 | 12 | 1 | 1 | 7 | 3 | 0 |
| 52 | 55 | Magnolia Manor, Inc. | GA | 8 | 2 | 4 | 1 | 1 | 8 | 2 | 4 | 1 | 1 | 0 |
| 53 | 56 | Mississippi Methodist Senior Services, Inc. | MS | 12 | 2 | 8 | 0 | 2 | 12 | 2 | 8 | 0 | 2 | 0 |
| 54 | 59 | Presbyterian Homes | IL | 4 | 3 | 1 | 0 | 0 | 4 | 3 | 1 | 0 | 0 | 0 |
| 55 | 61 | Buckner Retirement Services, Inc. | TX | 5 | 5 | 0 | 0 | 0 | 5 | 5 | 0 | 0 | 0 | 0 |
| 56 | 42 | Bethesda Health Group, Inc. | MO | 12 | 0 | 6 | 2 | 4 | 11 | 0 | 6 | 2 | 4 | 1 |
| 57 | 60 | United Church Homes, Inc. | ОН | 10 | 5 | 1 | 0 | 4 | 10 | 6 | 1 | 0 | 3 | 0 |
| 58 | 51 | Masonicare | СТ | 6 | 2 | 2 | 1 | 1 | 7 | 2 | 2 | 1 | 2 | -1 |
| 59 | 62 | SantaFe Senior Living Inc. | FL | 3 | 2 | 1 | 0 | 0 | 3 | 2 | 1 | 0 | 0 | 0 |
| 60 | 63 | Lutheran Service Carolinas | NC | 9 | 1 | 1 | 1 | 6 | 9 | 1 | 1 | 1 | 6 | 0 |
| 61 | 67 | Presbyterian Villages of Michigan | MI | 10 | 1 | 7 | 2 | 0 | 10 | 1 | 7 | 2 | 0 | 0 |
| 62 | NR | Immanuel | NE | 17 | 7 | 1 | 7 | 2 | 0 | 0 | 0 | 0 | 0 | NR |
| 63 | 64 | Wesley Enhanced Living | PA | 6 | 5 | 0 | 1 | 0 | 6 | 5 | 0 | 1 | 0 | 0 |
| 64 | 68 | BHI Senior Living, Inc. | IN | 4 | 4 | 0 | 0 | 0 | 4 | 4 | 0 | 0 | 0 | 0 |
| 65 | 66 | SpiriTrust Lutheran | PA | 6 | 6 | 0 | 0 | 0 | 6 | 6 | 0 | 0 | 0 | 0 |
| 66 | 65 | Friendship Senior Options | IL | 2 | 2 | 0 | 0 | 0 | 2 | 2 | 0 | 0 | 0 | 0 |
| 67 | 69 | American Baptist Homes of the Midwest | MN | 8 | 4 | 1 | 2 | 1 | 8 | 4 | 1 | 2 | 1 | 0 |
| 68 | 79 | Heritage Ministries | NY | 10 | 3 | 2 | 1 | 4 | 10 | 2 | 3 | 2 | 3 | 0 |
| 69 | 58 | Holland Home | MI | 3 | 2 | 0 | 1 | 0 | 4 | 2 | 0 | 1 | 1 | -1 |
| 70 | 70 | Pinnacle Living | VA | 6 | 5 | 0 | 1 | 0 | 7 | 6 | 0 | 1 | 0 | -1 |
| 71 | 71 | LifeSpire of Virginia | VA | 4 | 4 | 0 | 0 | 0 | 4 | 4 | 0 | 0 | 0 | 0 |
| 72 | 72 | Phoebe Ministries | PA | 4 | 4 | 0 | 0 | 0 | 4 | 4 | 0 | 0 | 0 | 0 |
| 73 | 78 | Walker Methodist | MN | 9 | 1 | 4 | 4 | 0 | 11 | 1 | 4 | 4 | 0 | -2 |
| 74 | 73 | Integrace, Inc. | MD | 4 | 3 | 0 | 1 | 0 | 4 | 3 | 0 | 1 | 0 | 0 |
| 75 | 74 | Lutheran SeniorLife | PA | 5 | 2 | 3 | 0 | 0 | 5 | 2 | 3 | 0 | 0 | 0 |

| ank | Rank | | | | | Summ | nary of N | lot-for-P | rofit Cor | nmuniti | es | | | Change in Total |
|-----------|------|--|-------|-------|------|-------|-----------|-----------|-----------|---------|-------|--------|----|---------------------|
| 2018 Rank | | | | | 2018 | Commu | nities | | | 2019 C | Commu | nities | | Communities from |
| 201 | 2017 | System Name | State | Total | LPC | IL | AL | NH | Total | LPC | IL | AL | NH | 2017 to 2018 |
| 76 | 86 | Methodist Retirement Communities | ΤX | 6 | 4 | 1 | 1 | 0 | 5 | 4 | 0 | 1 | 0 | 1 |
| 77 | 75 | Lutheran Homes of South Carolina, Inc. | SC | 5 | 5 | 0 | 0 | 0 | 5 | 5 | 0 | 0 | 0 | 0 |
| 78 | 76 | Eventide | MN | 6 | 5 | 0 | 1 | 0 | 6 | 5 | 0 | 1 | 0 | 0 |
| 79 | 77 | United Methodist Homes | NY | 4 | 3 | 1 | 0 | 0 | 4 | 3 | 1 | 0 | 0 | 0 |
| 80 | 80 | Presbyterian Communities of South Carolina | SC | 6 | 6 | 0 | 0 | 0 | 5 | 5 | 0 | 0 | 0 | 1 |
| 81 | 90 | Saint Therese | MN | 5 | 3 | 0 | 1 | 1 | 5 | 3 | 0 | 1 | 1 | 0 |
| 82 | 83 | Elant | NY | 6 | 1 | 0 | 1 | 4 | 6 | 1 | 0 | 1 | 4 | 0 |
| 83 | NR | Felician Services, Inc. | IL | 8 | 2 | 2 | 1 | 3 | 0 | 0 | 0 | 0 | 0 | NR |
| 84 | 82 | Friendship Villages of St. Louis | MO | 2 | 2 | 0 | 0 | 0 | 2 | 2 | 0 | 0 | 0 | 0 |
| 85 | 84 | Blue Skies of Texas | ΤX | 2 | 2 | 0 | 0 | 0 | 2 | 2 | 0 | 0 | 0 | 0 |
| 86 | 87 | Liberty Lutheran Services | PA | 5 | 4 | 0 | 1 | 0 | 5 | 4 | 0 | 1 | 0 | 0 |
| 87 | 88 | The Presbyterian Homes, Inc. | NC | 3 | 3 | 0 | 0 | 0 | 3 | 3 | 0 | 0 | 0 | 0 |
| 88 | NR | Baruch Senior Ministries | MI | 24 | 0 | 0 | 24 | 0 | 0 | 0 | 0 | 0 | 0 | NR |
| 89 | 92 | Haverland Carter Lifestyle Group | NM | 4 | 2 | 0 | 2 | 0 | 4 | 2 | 0 | 2 | 0 | 0 |
| 90 | 97 | Oakwood Lutheran Senior Ministries, Inc. | WI | 2 | 2 | 0 | 0 | 0 | 2 | 2 | 0 | 0 | 0 | 0 |
| 91 | 89 | United Church Homes and Services | NC | | 3 | 0 | 0 | 0 | 3 | 3 | 0 | 0 | 0 | 0 |
| 92 | 101 | Western Home Services | IA | 4 | 1 | 2 | 0 | 1 | 3 | 1 | 2 | 0 | 0 | 1 |
| 93 | 91 | Sequoia Living fka Northern California Presbyterian Homes & Services | CA | 3 | 3 | 0 | 0 | 0 | 4 | 3 | 1 | 0 | 0 | -1 |
| 94 | 93 | The United Methodist Retirement Homes, Inc. | NC | | 3 | 0 | 0 | 0 | 3 | 3 | 0 | 0 | 0 | 0 |
| 95 | 139 | Wesley fka Wesley Homes | WA | 3 | 2 | 1 | 0 | 0 | 2 | 2 | 0 | 0 | 0 | 1 |
| 96 | 200+ | Christian Care Communities | KY | 7 | 5 | 1 | 1 | 0 | 7 | 5 | 1 | 1 | 0 | 0 |
| 97 | 94 | Menno Haven | PA | 2 | 2 | 0 | 0 | 0 | 3 | 2 | 1 | 0 | 0 | -1 |
| 98 | 96 | Presbyterian Communities & Services | ΤX | 2 | 2 | 0 | 0 | 0 | 2 | 2 | 0 | 0 | 0 | 0 |
| 99 | NR | St. John's | NY | 5 | 0 | 2 | 1 | 2 | 0 | 0 | 0 | 0 | 0 | NR |
| 100 | 95 | Presby's Inspired Life | PA | 4 | 2 | 0 | 1 | 1 | 4 | 2 | 0 | 1 | 1 | 0 |

| ank | Rank | | | Summary of Not-for-Profit Communities 2018 Communities 2019 Communities | | | | | | | | Change in Total | | |
|-----------|------|---|-------|---|------|-------|--------|----|-------|--------|-------|-----------------|----|---------------------|
| 2018 Rank | | | | | 2018 | Commu | nities | | | 2019 C | Commu | nities | | Communities from |
| 201 | 2017 | System Name | State | Total | LPC | IL | AL | NH | Total | LPC | IL | AL | NH | 2017 to 2018 |
| 101 | 147 | Masonic Homes of Kentucky | KY | | 1 | 1 | 0 | 1 | 3 | 1 | 1 | 0 | 1 | 0 |
| 102 | 102 | Givens Estates | NC | 2 | 2 | 0 | 0 | 0 | 2 | 2 | 0 | 0 | 0 | 0 |
| 103 | 81 | United Methodist Communities | NJ | 4 | 1 | 0 | 3 | 0 | 5 | 1 | 0 | 4 | 0 | -1 |
| 104 | 103 | St. Ann's of Greater Rochester, Inc. | NY | 2 | 2 | 0 | 0 | 0 | 2 | 2 | 0 | 0 | 0 | 0 |
| 105 | 114 | Christian Living Communities | СО | 4 | 3 | 0 | 1 | 0 | 4 | 3 | 0 | 1 | 0 | 0 |
| 106 | 107 | Goodwin House Incorporated | VA | 2 | 2 | 0 | 0 | 0 | 2 | 2 | 0 | 0 | 0 | 0 |
| 107 | 104 | Living Branches | PA | | 2 | 0 | 1 | 0 | 3 | 2 | 0 | 1 | 0 | 0 |
| 108 | 134 | St. Andrew's Resources for Seniors | MO | 6 | 1 | 2 | 1 | 2 | 5 | 2 | 1 | 1 | 1 | 1 |
| 109 | 109 | The New Jewish Home | NY | 3 | 0 | 1 | 0 | 2 | 3 | 0 | 1 | 0 | 2 | 0 |
| 110 | 108 | Lutheran Social Ministries of Maryland fka Carroll Lutheran Village | MD | 2 | 2 | 0 | 0 | 0 | 2 | 2 | 0 | 0 | 0 | 0 |
| 111 | 99 | Ingleside | MD | 3 | 3 | 0 | 0 | 0 | 3 | 3 | 0 | 0 | 0 | 0 |
| 112 | 106 | Sun Health Senior Living, LLC | AZ | | 3 | 0 | 0 | 0 | 3 | 3 | 0 | 0 | 0 | 0 |
| 113 | 113 | Luthercare | PA | | 2 | 0 | 0 | 1 | 3 | 2 | 0 | 0 | 1 | 0 |
| 114 | 115 | Messiah Lifeways | PA | 2 | 1 | 1 | 0 | 0 | 2 | 1 | 1 | 0 | 0 | 0 |
| 115 | 116 | Simpson Senior Services | PA | | 3 | 0 | 0 | 0 | 3 | 3 | 0 | 0 | 0 | 0 |
| 116 | 130 | Life Enriching Communities | ОН | 2 | 2 | 0 | 0 | 0 | 2 | 2 | 0 | 0 | 0 | 0 |
| 117 | 118 | Mather LifeWays | IL | | 2 | 1 | 0 | 0 | 3 | 2 | 1 | 0 | 0 | 0 |
| 118 | 122 | Wesley Willows | IL | 2 | 1 | 1 | 0 | 0 | 2 | 1 | 1 | 0 | 0 | 0 |
| 119 | 112 | National Lutheran Communities & Services | MD | | 0 | 2 | 1 | 0 | 3 | 2 | 1 | 0 | 0 | 0 |
| 120 | 119 | The Ohio Masonic Home | ОН | | 2 | 0 | 1 | 0 | 3 | 2 | 0 | 1 | 0 | 0 |
| 121 | 121 | Garden Spot Communities | PA | 2 | 1 | 0 | 0 | 1 | 2 | 1 | 0 | 0 | 1 | 0 |
| 122 | 129 | Sunnyside Communities | VA | | 3 | 0 | 0 | 0 | 3 | 3 | 0 | 0 | 0 | 0 |
| 123 | 123 | Amsterdam Continuing Care Health System, Inc. | NY | 2 | 1 | 0 | 0 | 1 | 2 | 1 | 0 | 0 | 1 | 0 |
| 124 | 120 | Lutheran Social Ministries of New Jersey, Inc. | NJ | | 1 | 0 | 0 | 2 | 3 | 1 | 0 | 0 | 2 | 0 |
| 125 | 127 | Christian Care Centers Inc. | ΤX | 3 | 3 | 0 | 0 | 0 | 3 | 3 | 0 | 0 | 0 | 0 |

| ank | Rank | | | | | Summ | nary of N | lot-for-F | Profit Cor | mmuniti | es | | | Change in Total |
|-----------|------|--|-------|-------|------|-------|-----------|-----------|------------|---------|-------|--------|----|---------------------|
| 2018 Rank | | | | | 2018 | Commu | nities | | | 2019 C | Commu | nities | | Communities from |
| 201 | 2017 | System Name | State | Total | LPC | IL | AL | NH | Total | LPC | IL | AL | NH | 2017 to 2018 |
| 126 | 125 | Samaritas | MI | 5 | 1 | 2 | 0 | 2 | 5 | 1 | 2 | 0 | 2 | 0 |
| 127 | 124 | Grace Inspired Ministries | PA | 2 | 2 | 0 | 0 | 0 | 2 | 2 | 0 | 0 | 0 | 0 |
| 128 | 126 | United Church of Christ Homes | PA | 6 | 0 | 2 | 0 | 4 | 6 | 0 | 2 | 0 | 4 | 0 |
| 129 | 133 | Landis Communities | PA | | 1 | 1 | 1 | 0 | 3 | 1 | 1 | 1 | 0 | 0 |
| 130 | 196 | Brazos Presbyterian Homes Inc. | ТХ | | 3 | 0 | 0 | 0 | 2 | 2 | 0 | 0 | 0 | 1 |
| 131 | 132 | The RiverWoods Group | NH | 2 | 2 | 0 | 0 | 0 | 2 | 2 | 0 | 0 | 0 | 0 |
| 132 | 117 | Cedar Community | WI | | 0 | 3 | 4 | 1 | 8 | 0 | 3 | 4 | 1 | 0 |
| 133 | 111 | Vista Prairie Communities | MN | | 0 | 0 | 8 | 0 | 9 | 0 | 1 | 8 | 0 | -1 |
| 134 | 138 | Moorings Park | FL | 2 | 2 | 0 | 0 | 0 | 2 | 2 | 0 | 0 | 0 | 0 |
| 135 | 136 | Methodist ElderCare Services | ОН | | 1 | 2 | 0 | 0 | 3 | 1 | 2 | 0 | 0 | 0 |
| 136 | 137 | Emerald Communities | WA | 2 | 2 | 0 | 0 | 0 | 2 | 2 | 0 | 0 | 0 | 0 |
| 137 | 100 | Morningside Ministries | TX | 2 | 2 | 0 | 0 | 0 | 3 | 3 | 0 | 0 | 0 | -1 |
| 138 | 140 | Christian Health Care Center | NJ | 5 | 0 | 3 | 1 | 1 | 5 | 0 | 3 | 1 | 1 | 0 |
| 139 | 128 | United Methodist Memorial Home | IN | | 3 | 0 | 0 | 0 | 3 | 3 | 0 | 0 | 0 | 0 |
| 140 | 141 | Lutheran Life Villages | IN | | 1 | 0 | 0 | 2 | 3 | 1 | 0 | 0 | 2 | 0 |
| 141 | 143 | Maple Knoll Communities, Inc. | OH | 2 | 2 | 0 | 0 | 0 | 2 | 2 | 0 | 0 | 0 | 0 |
| 142 | 145 | Sunset Retirement Communities & Services | MI | 4 | 2 | 0 | 1 | 1 | 4 | 2 | 0 | 1 | 1 | 0 |
| 143 | 144 | CRISTA Senior Living | WA | 2 | 1 | 1 | 0 | 0 | 2 | 1 | 1 | 0 | 0 | 0 |
| 144 | 146 | Vincentian Collaborative Services | PA | 4 | 2 | 0 | 0 | 2 | 4 | 2 | 0 | 0 | 2 | 0 |
| 145 | 142 | LifeStream Complete Senior Living, Inc. | AZ | 4 | 1 | 2 | 0 | 1 | 4 | 1 | 2 | 0 | 1 | 0 |
| 146 | 159 | St. John's Lutheran Ministries, Inc. | MT | 5 | 4 | 0 | 1 | 0 | 5 | 4 | 0 | 1 | 0 | 0 |
| 147 | 148 | Elder Care Alliance | CA | 5 | 1 | 1 | 3 | 0 | 5 | 1 | 1 | 3 | 0 | 0 |
| 148 | 149 | Albright Care Services | PA | 2 | 2 | 0 | 0 | 0 | 2 | 2 | 0 | 0 | 0 | 0 |
| 149 | 150 | Episcopal SeniorLife Communities | NY | | 0 | 5 | 3 | 1 | 9 | 0 | 5 | 3 | 1 | 0 |
| 150 | NR | Community Wellness Partners, Inc. | NY | 4 | 0 | 1 | 1 | 2 | 0 | 0 | 0 | 0 | 0 | NR |

| ank | Rank | | | | | Summ | nary of N | Not-for-P | Profit Cor | mmuniti | es | | | Change in Total |
|-----------|------|---|-------|-------|------|-------|-----------|-----------|------------|---------|-------|---------|----|---------------------|
| 2018 Rank | | | | | 2018 | Commu | nities | | | 2019 C | Commu | inities | | Communities from |
| 201 | 2017 | System Name | State | Total | LPC | IL | AL | NH | Total | LPC | IL | AL | NH | 2017 to 2018 |
| 151 | 131 | Wellspring Lutheran Services | MI | 9 | 1 | 2 | 2 | 4 | 11 | 1 | 3 | 2 | 5 | -2 |
| 152 | 155 | United Methodist Retirement Communities, Inc. | MI | 3 | 2 | 1 | 0 | 0 | 3 | 2 | 1 | 0 | 0 | 0 |
| 153 | 152 | Chelsea Jewish Lifecare, Inc. | MA | 6 | 0 | 1 | 2 | 3 | 6 | 0 | 1 | 2 | 3 | 0 |
| 154 | 154 | Baptist Retirement Homes of North Carolina | NC | 4 | 2 | 0 | 2 | 0 | 4 | 2 | 0 | 2 | 0 | 0 |
| 155 | 156 | Smith Senior Living | IL | 2 | 2 | 0 | 0 | 0 | 2 | 2 | 0 | 0 | 0 | 0 |
| 156 | 157 | Deaconess Abundant Life Communities | MA | 5 | 3 | 1 | 1 | 0 | 5 | 3 | 1 | 1 | 0 | 0 |
| 157 | 158 | Genacross Lutheran Services | ОН | 4 | 2 | 1 | 0 | 1 | 4 | 2 | 1 | 0 | 1 | 0 |
| 158 | 160 | Shepherd of the Valley Lutheran Retirement Services | ОН | 4 | 2 | 1 | 0 | 1 | 4 | 2 | 1 | 0 | 1 | 0 |
| 159 | 161 | Baptist Homes Society | PA | 2 | 1 | 1 | 0 | 0 | 2 | 1 | 1 | 0 | 0 | 0 |
| 160 | 163 | Episcopal Retirement Services | OH | 3 | 3 | 0 | 0 | 0 | 3 | 3 | 0 | 0 | 0 | 0 |
| 161 | 105 | Ebenezer Society | MN | 8 | 0 | 0 | 5 | 3 | 8 | 0 | 0 | 5 | 3 | 0 |
| 162 | 164 | Friends Homes, Inc. | NC | 2 | 2 | 0 | 0 | 0 | 2 | 2 | 0 | 0 | 0 | 0 |
| 163 | 153 | Porter Hills | MI | 3 | 0 | 1 | 1 | 1 | 3 | 0 | 1 | 1 | 1 | 0 |
| 164 | 162 | Sholom | MN | 5 | 0 | 1 | 2 | 2 | 5 | 0 | 1 | 2 | 2 | 0 |
| 165 | NR | Havenwood Heritage Heights | NH | 2 | 2 | 0 | 0 | 0 | 0 | 0 | 0 | 0 | 0 | NR |
| 166 | 165 | Episcopal Communities and Services for Seniors | CA | 3 | 3 | 0 | 0 | 0 | 3 | 3 | 0 | 0 | 0 | 0 |
| 167 | NR | Bethel | NY | 5 | 1 | 1 | 1 | 2 | 0 | 0 | 0 | 0 | 0 | NR |
| 168 | 168 | Christian Village Communities | ОН | 2 | 2 | 0 | 0 | 0 | 2 | 2 | 0 | 0 | 0 | 0 |
| 169 | 169 | Friendly Senior Living | NY | 3 | 0 | 2 | 0 | 1 | 3 | 0 | 2 | 0 | 1 | 0 |
| 170 | 170 | Bethany Lutheran Homes, Inc. | WI | 10 | 2 | 1 | 6 | 1 | 10 | 2 | 1 | 6 | 1 | 0 |
| 171 | 171 | Church Homes, Inc. | CT | 2 | 2 | 0 | 0 | 0 | 2 | 2 | 0 | 0 | 0 | 0 |
| 172 | NR | Cardinal Ritter Senior Services | MO | 4 | 1 | 1 | 1 | 1 | 0 | 0 | 0 | 0 | 0 | NR |
| 173 | 172 | Medford Leas | NJ | 2 | 1 | 1 | 0 | 0 | 2 | 1 | 1 | 0 | 0 | 0 |
| 174 | 173 | Rockwood Retirement Communities | WA | 2 | 2 | 0 | 0 | 0 | 2 | 2 | 0 | 0 | 0 | 0 |
| 175 | 174 | EHM Senior Solutions | MI | 8 | 1 | 3 | 2 | 2 | 8 | 1 | 3 | 2 | 2 | 0 |

| Rank | Rank | | Summary of Not-for-Profit Communities | | | | | | | | Change in Total | | | |
|----------|------|---|---------------------------------------|-------|------|-------|--------|-----|-------|--------|-----------------|--------|-----|---------------------|
| °2° ∞ | | | | | 2018 | Commu | nities | | | 2017 (| Commui | nities | | Communities from |
| 2018 | 2017 | System Name | State | Total | LPC | IL | AL | NH | Total | LPC | IL | AL | NH | 2017 to 2018 |
| 176 | 175 | The Lutheran Home Association | MN | | 2 | 1 | 2 | 1 | 6 | 2 | 1 | 2 | 1 | 0 |
| 177 | 178 | Redstone Presbyterian SeniorCare | PA | | 1 | 2 | 0 | 0 | 3 | 1 | 2 | 0 | 0 | 0 |
| 178 | 176 | United Methodist Homes | СТ | | 1 | 0 | 2 | 0 | 3 | 1 | 0 | 2 | 0 | 0 |
| 179 | NR | Avinity fka Twin Cities City Christian Homes | MN | | 0 | 5 | 2 | 0 | 0 | 0 | 0 | 0 | 0 | NR |
| 180 | 85 | Presbyterian Homes of Georgia | GA | 5 | 2 | 3 | 0 | 0 | 5 | 2 | 3 | 0 | 0 | 0 |
| 181 | 179 | Judson Services, Inc. | ОН | 2 | 1 | 1 | 0 | 0 | 2 | 1 | 1 | 0 | 0 | 0 |
| 182 | 151 | Bethany St. Joseph Corporation | WI | 12 | 0 | 5 | 5 | 2 | 12 | 0 | 5 | 5 | 2 | 0 |
| 183 | 180 | The Eliza Jennings Senior Care Network | ОН | | 1 | 0 | 1 | 1 | 3 | 1 | 0 | 1 | 1 | 0 |
| 184 | 198 | Knute Nelson | MN | | 0 | 2 | 3 | 1 | 5 | 0 | 1 | 3 | 1 | 1 |
| 185 | 181 | United Methodist Services for the Aging | PA | 2 | 1 | 1 | 0 | 0 | 2 | 1 | 1 | 0 | 0 | 0 |
| 186 | 182 | Wesley Woods Senior Living | GA | 10 | 2 | 8 | 0 | 0 | 10 | 2 | 8 | 0 | 0 | 0 |
| 187 | 184 | Presbyterian Homes and Services of Kentucky | KY | 4 | 0 | 0 | 2 | 2 | 4 | 0 | 0 | 2 | 2 | 0 |
| 188 | 185 | The Loomis Communities | MA | | 3 | 0 | 0 | 0 | 3 | 3 | 0 | 0 | 0 | 0 |
| 189 | 195 | Allegheny Lutheran Social Ministries | PA | | 3 | 0 | 0 | 0 | 3 | 3 | 0 | 0 | 0 | 0 |
| 190 | 186 | Beechwood Health Care Center, Inc. | NY | | 0 | 1 | 1 | 1 | 3 | 0 | 1 | 1 | 1 | 0 |
| 191 | 177 | Michigan Masonic Homes | MI | 2 | 1 | 0 | 0 | 1 | 2 | 1 | 0 | 0 | 1 | 0 |
| 192 | 187 | Council for Jewish Elderly | IL | | 0 | 1 | 1 | 1 | 3 | 0 | 1 | 1 | 1 | 0 |
| 193 | 188 | Willow Brook Christian Communities | ОН | | 2 | 0 | 1 | 0 | 3 | 2 | 0 | 1 | 0 | 0 |
| 194 | 200+ | Baptist Life Communities | KY | 5 | 1 | 2 | 0 | 2 | 4 | 1 | 2 | 0 | 1 | 1 |
| 195 | 189 | Skaalen Retirement Services | WI | | 0 | 4 | 3 | 1 | 8 | 0 | 4 | 3 | 1 | 0 |
| 196 | 192 | A.G. Rhodes | GA | | 0 | 0 | 0 | 3 | 3 | 0 | 0 | 0 | 3 | 0 |
| 197 | 194 | Parker Health Group, Inc. fka Francis E. Parker Memorial Home, Inc. | NJ | 5 | 0 | 0 | 1 | 4 | 5 | 0 | 0 | 1 | 4 | 0 |
| 198 | 197 | Colonial Senior Services, Inc. | ОН | | 2 | 0 | 0 | 1 | 3 | 2 | 0 | 0 | 1 | 0 |
| 199 | 183 | Clark Retirement Community | MI | 2 | 2 | 0 | 0 | 0 | 2 | 2 | 0 | 0 | 0 | 0 |
| 200 | 190 | SCBMA fka South Carolina Baptist Ministries for the Aging | SC | 2 | 2 | 0 | 0 | 0 | 2 | 2 | 0 | 0 | 0 | 0 |
| | | TOTAL UNITS | | 1,554 | 691 | 269 | 277 | 317 | 1,476 | 679 | 255 | 234 | 307 | 2 |

Organizational Characteristics: Communities Summary of Community Mix (by Largest 10, 25, 50, 100, 150, & Total)

| Largest | LPC | IL | AL | NH | ALL | Percent as total of LZ 200 |
|---------|-----|-----|-----|-----|-------|-------------------------------|
| 10 | 189 | 66 | 21 | 125 | 401 | 26% |
| 25 | 301 | 88 | 60 | 171 | 620 | 40% |
| 50 | 405 | 129 | 130 | 207 | 871 | 56% |
| 100 | 548 | 182 | 197 | 247 | 1,174 | 76% |
| 150 | 627 | 214 | 228 | 274 | 1,343 | 86% |
| 200 | 691 | 269 | 277 | 318 | 1,555 | 100% |

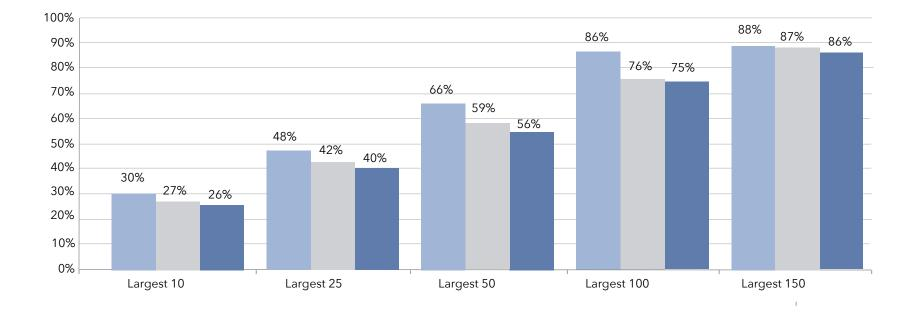
| Analysis of Community | Mix for Ea | ach Year's | Respective | e LZ 200 Li | sting* |
|---|------------|------------|------------|-------------|--------|
| | LPC | IL | AL | NH | ALL |
| 2015 LZ 150* 2014 avg communities/system | 3.8 | 1.1 | 1.1 | 1.3 | 7.3 |
| Percent of total | 53.1% | 14.0% | 14.8% | 18.1% | 100.0% |
| 2016 LZ 150* 2015 avg communities/system | 4.2 | 1.2 | 1.2 | 1.7 | 8.4 |
| Percent of total | 50.0% | 14.4% | 14.9% | 20.7% | 100.0% |
| 2017 LZ 150* 2016 avg communities/system | 4.2 | 1.2 | 1.2 | 1.7 | 8.4 |
| Percent of total | 50.0% | 14.4% | 14.9% | 20.7% | 100.0% |
| 2018 LZ 200** 2017 avg communities/system | 3.4 | 1.3 | 1.2 | 1.5 | 7.4 |
| Percent of total | 45.9% | 17.3% | 15.9% | 20.9% | 100.0% |
| 2019 LZ 200** 2018 avg communities/system | 3.5 | 1.3 | 1.4 | 1.6 | 7.8 |
| Percent of total | 44.5% | 17.3% | 17.8% | 20.4% | 100.0% |

| Largest | 2018 Total Communities | 2017 Total Communities | Change in total communities | Percent change in total communities |
|---------|---------------------------|---------------------------|-----------------------------------|--|
| 10* | 401 | 403 | -2 | -0.5% |
| 25 | 620 | 615 | 5 | 0.8% |
| 50 | 871 | 866 | 5 | 0.6% |
| 100 | 1,174 | 1,116 | 58 | 4.9% |
| 150 | 1,343 | 1,282 | 61 | 4.5% |
| 200 | 1,555 | 1,478 | 76 | 4.9% |

*Largest 10 community reduction primarily attributed to ELGSS dispositions/closures

*Note change from 100 to 150 with the 2014 publication **Note change from 150 to 200 in the 2018 publication

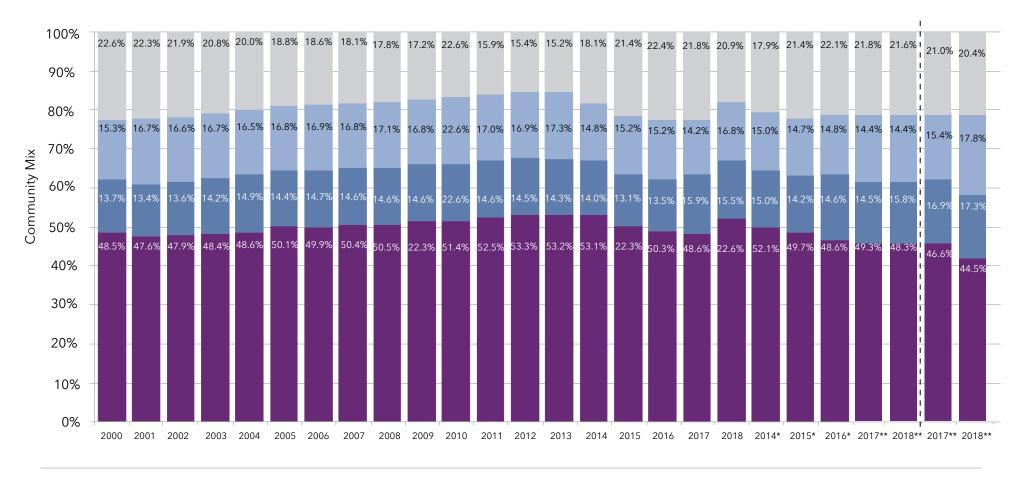
Organizational Characteristics: Communities Percentage of Communities Owned (by Largest 10, 25, 50, 100, & 150)



KEY: 2016 2017 2018

4-2c

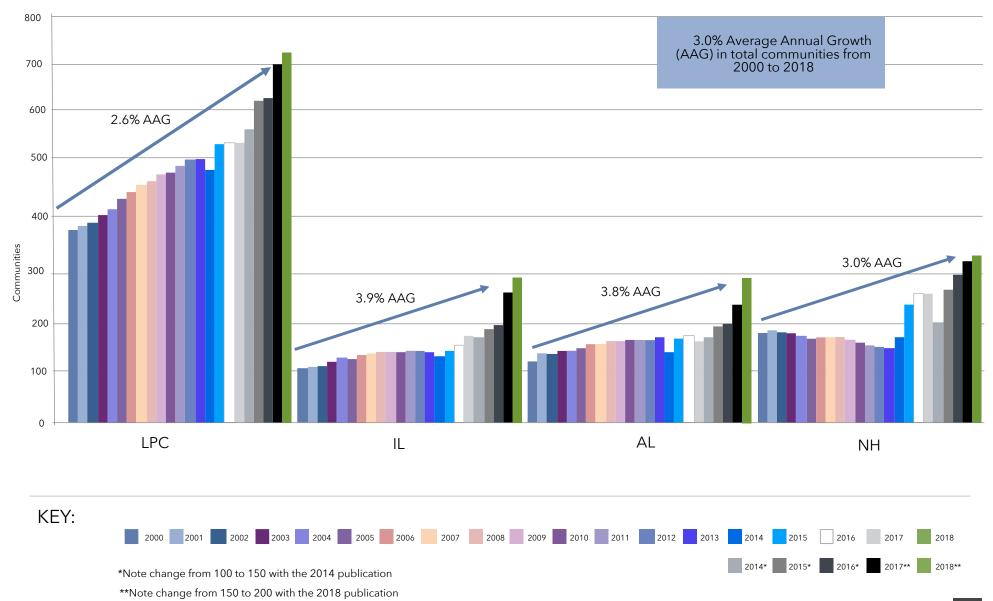
Organizational Characteristics: Communities Summary of Community Mix (by Largest 10, 25, 50, 100, 150, & Total)





*Note change from 100 to 150 with the 2014 publication **Note change from 150 to 200 with the 2018 publication

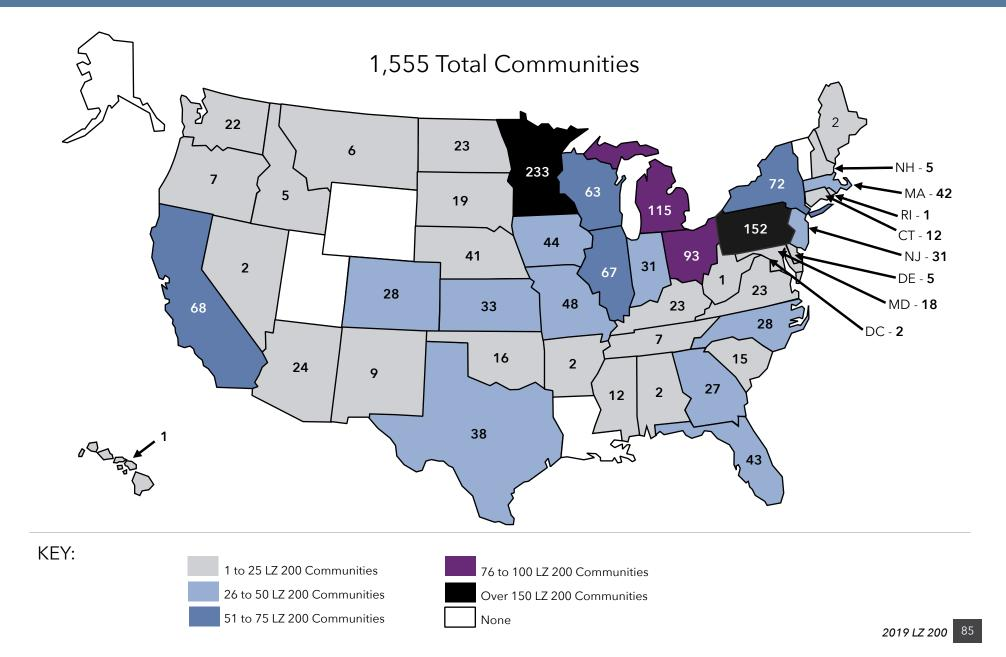
Organizational Characteristics: Communities Community Type Comparison, by Community, 2000 Through 2018 for 2019 LZ 200



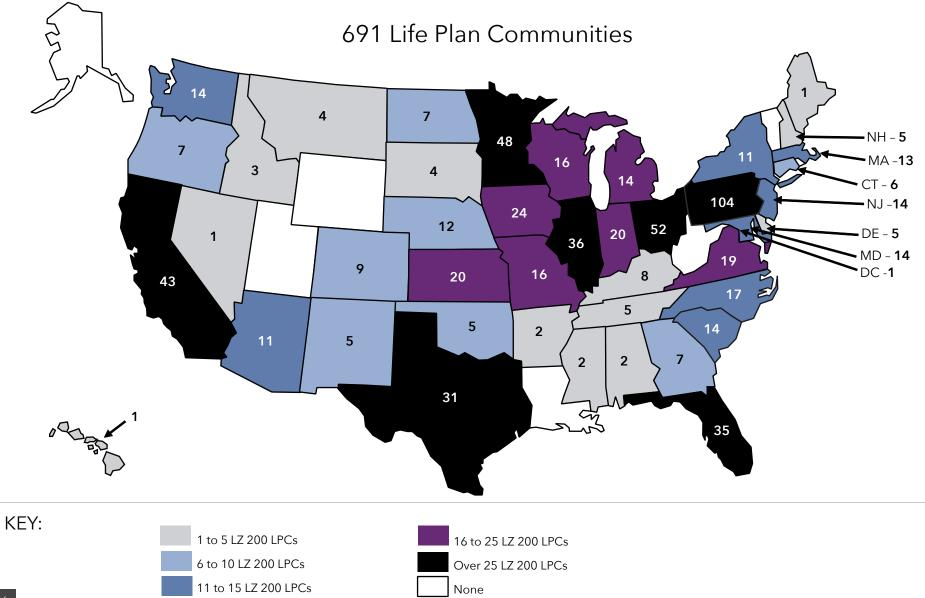
Organizational Characteristics: Locations Top Five States by Community Type

| | LPC | | | ILF | | | ALF | | | NH | |
|---|-----|-----|---|-----|----|---|-----|----|---|----|----|
| 1 | PA | 104 | 1 | MN | 51 | 1 | MN | 70 | 1 | MN | 53 |
| 2 | ОН | 52 | 2 | MI | 32 | 2 | MI | 35 | 2 | NY | 30 |
| 3 | MN | 48 | 3 | PA | 20 | 3 | WI | 18 | 3 | MI | 29 |
| 4 | СА | 43 | 4 | WI | 19 | 4 | NY | 14 | 4 | OH | 23 |
| 5 | IL | 36 | 5 | NY | 18 | 5 | PA | 13 | 5 | IL | 17 |

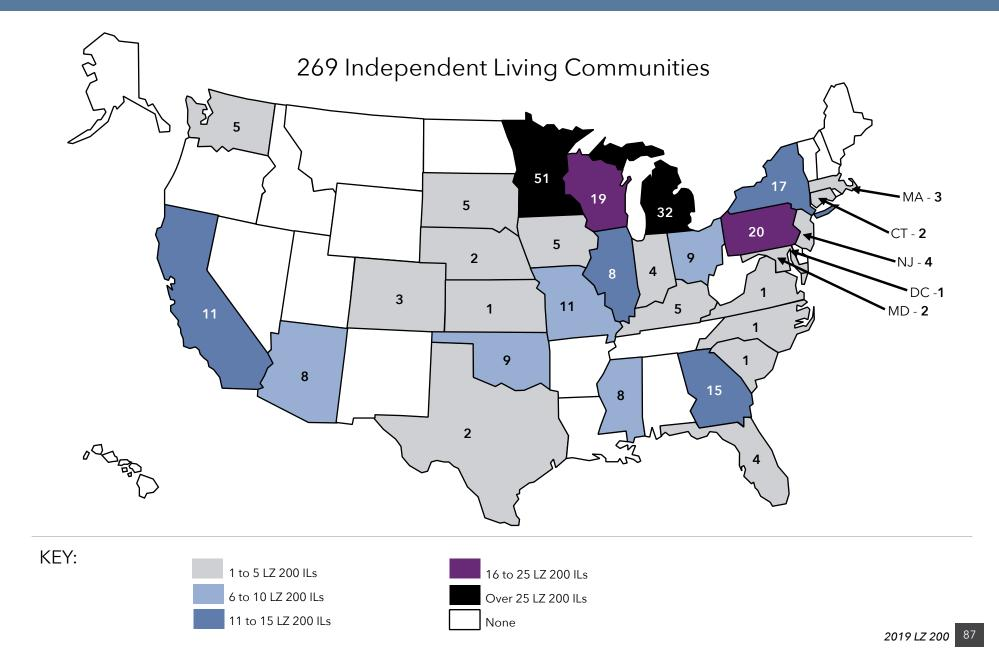
Organizational Characteristics: Locations Community Locations



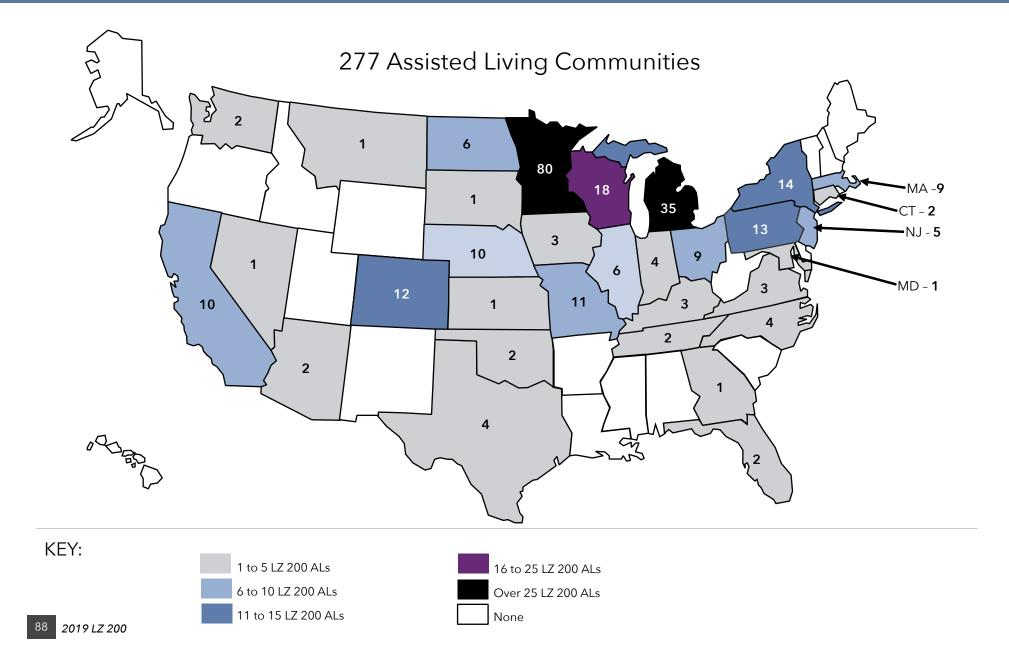
Organizational Characteristics: Locations Life Plan Community (LPC) Locations



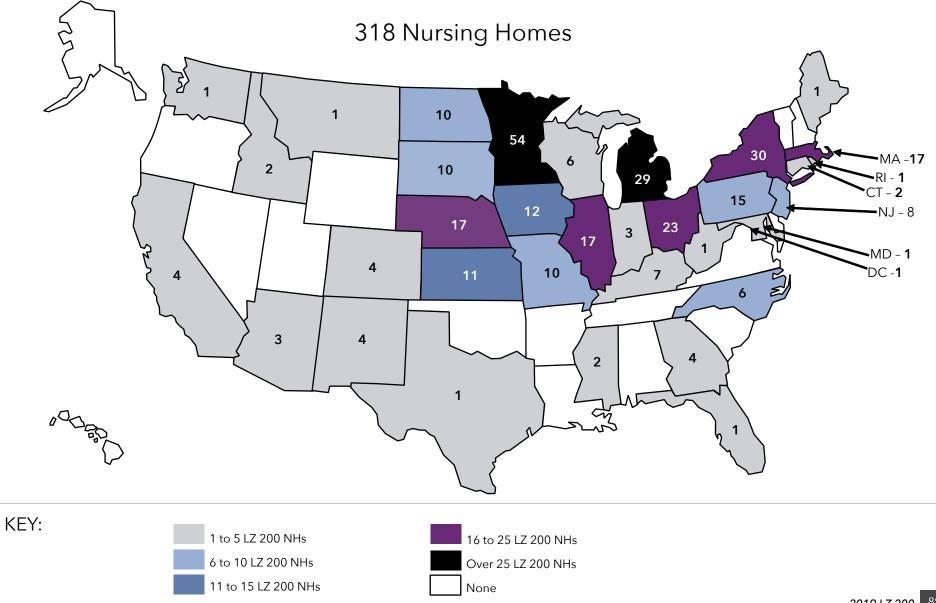
Organizational Characteristics: Locations Independent Living (IL) Community Locations



Organizational Characteristics: Locations Assisted Living (AL) Community Locations



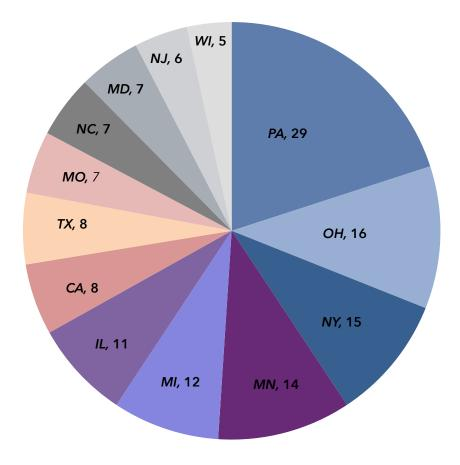
Organizational Characteristics: Locations Nursing Home (NH) Locations



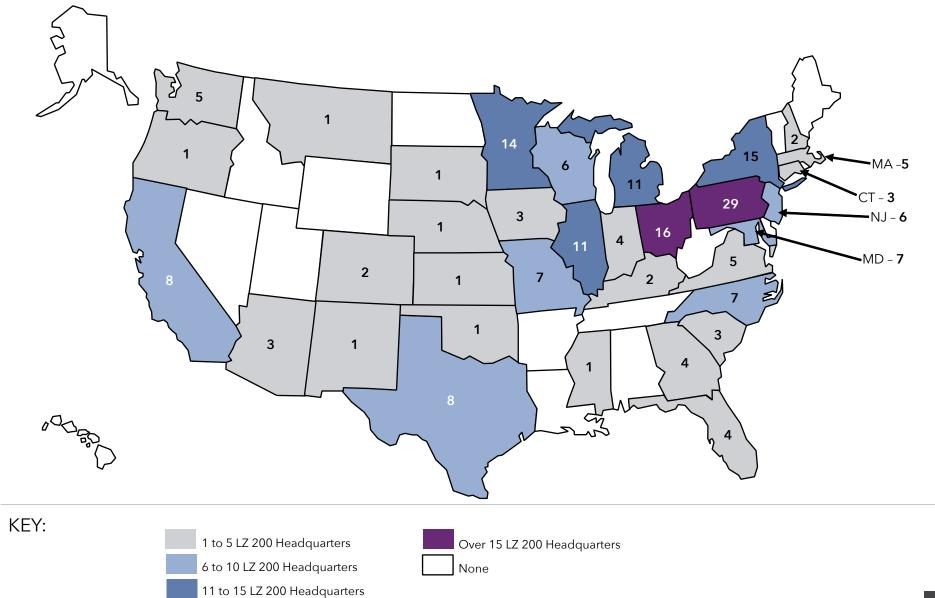
Organizational Characteristics: System Headquarters States with Largest Number of Headquarters' Locations

System Headquarters

The state shown for each of the LZ 200 indicates the location of their headquarters. Pennsylvania is home to more LZ 200 headquarters than any other state, more than twice as many as the next leading states of Ohio, New York, Minnesota, Michigan, and Illinois. Five of Pennsylvania's multi-site headquarters are among the largest 25.

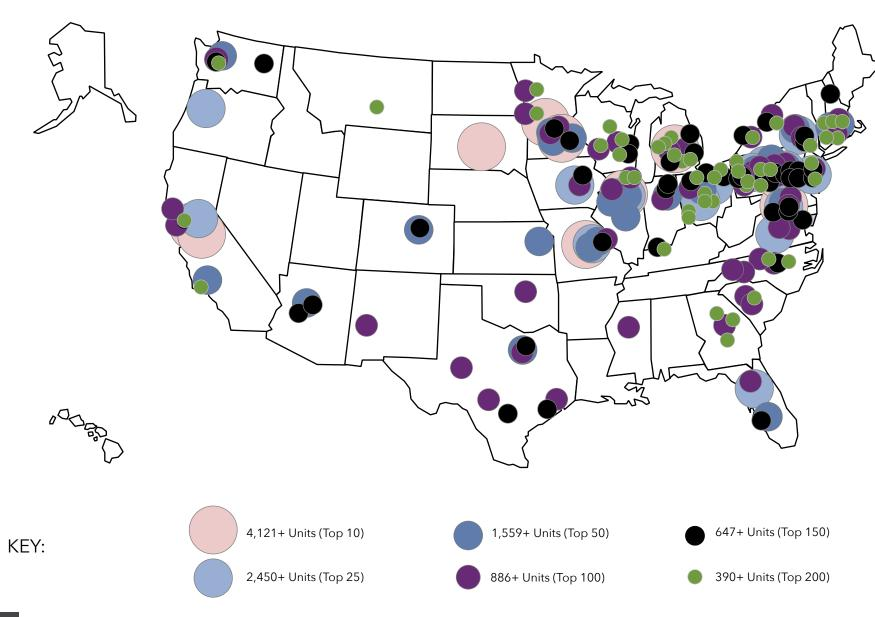


Organizational Characteristics: System Headquarters *Headquarters' Locations*

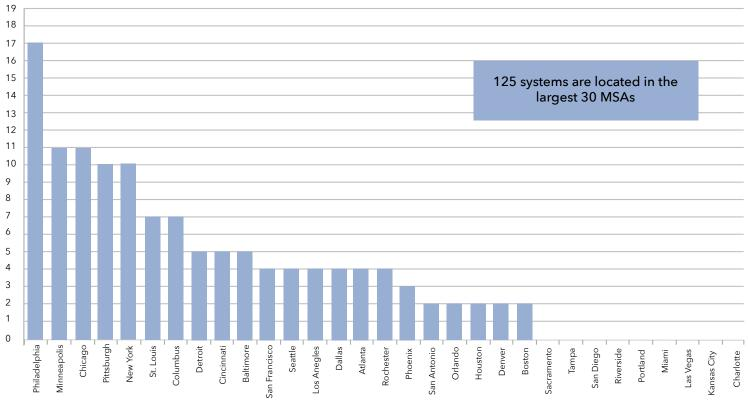


4<u>-4a</u>

Organizational Characteristics: System Headquarters Headquarters' Locations by Size



Organizational Characteristics: Metropolitan Statistical Areas (MSAs) Number of Headquarters Located in the Largest 30 MSAs



Metropolitan Statistical Areas (MSAs)

Metropolitan Statistical Areas (MSAs) are defined by the Office of Management and Budget (OMB) for purposes of tabulating statistics on clearly defined metropolitan boundaries. These boundaries are based on 2018 data from the U.S. Census Bureau. Areas are identified by county, with several counties making up a MSA. The locations of the communities owned by LZ 200 organizations in the largest 30 MSAs are charted, showing the number and type of communities within each of the MSAs.

Organizational Characteristics: Geographic Classifications

Classifications

A multi-site's geographic market area, what the LZ 200 listing terms its primary classification, offers a descriptive glimpse of the location of the multi-site's senior living properties. A multi-site's primary classification describes the market area that includes ALL its properties, regardless of type (including government-subsidized senior living). For some, the market area may be established by implicit boundaries, due to regulatory constraints or even due to the system's own name. Some multi-sites may change their names to more accurately reflect new growth strategies.

The LZ 200 are classified by their primary markets according to eight categories. Definitions and examples of the eight market categories are listed below:

 National. Systems whose properties are located among multiple states in more than one region of the United States. Several of the national systems focus their operations either west or east of the Mississippi River or Rocky Mountains. A few of the national systems have an abundance of properties broadly scattered across the country, for example: Pacific Retirement Services, Inc. (LZ 200 #20) – a national system with a disparate geographic distribution of its communities with locations primarily on the West Coast, but two communities in Wisconsin and one in Texas. Retirement Housing Foundation (LZ 200 #10) is a national system with communities in multiple states across the country.

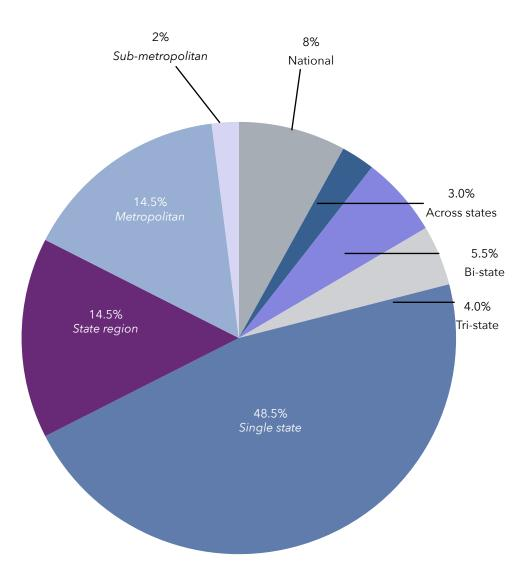
- Across States. Systems whose communities are located among multiple states, primarily in one region of the United States. Example: Acts Retirement Services (LZ 200 #3) is classified as an across states system with a focus in the Northeast, Mid-Atlantic, and Southeast U.S.
- Tri-state. Systems whose communities are located across three states, typically contiguous. Example: Presbyterian Senior Living (LZ 200 #15) has communities located in Delaware, Ohio, and Pennsylvania.
- Bi-state. Systems whose communities are located across two states, typically contiguous. Example: Springpoint Senior Living (LZ 200 #24) had all of its communities within New Jersey as of year-end 2016. In 2017, another organization affiliated with Springpoint, which now puts Springpoint communities in both New Jersey and Delaware, a Bi-state designation.

Organizational Characteristics: Geographic Classifications (Continued)

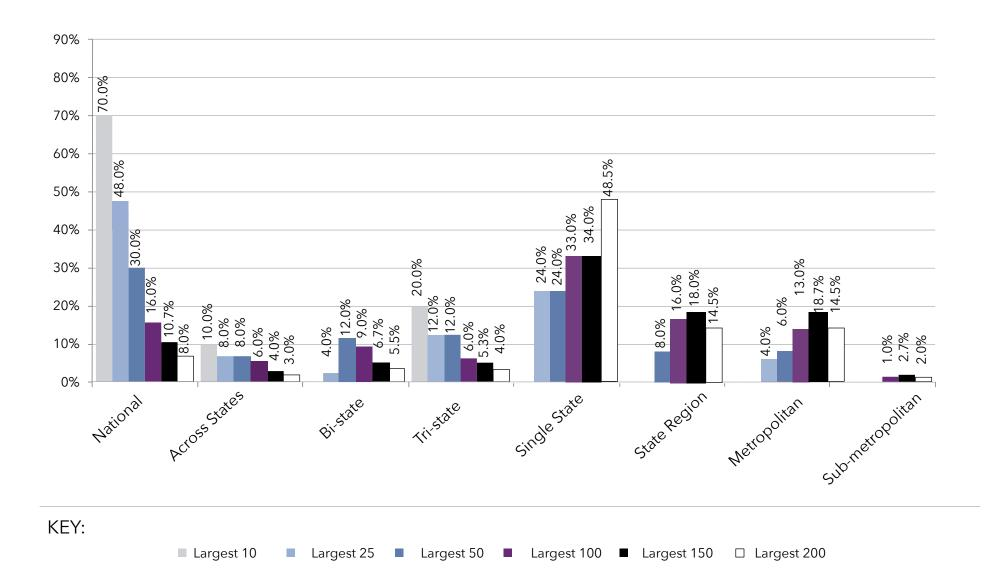
- Single State. Systems whose communities are contained within a single state's borders and are spread across the state. Example: SantaFe Senior Living (LZ 200 #59)–multiple communities within Florida, spread across the state (from southeast Florida to north central Florida, east and west).
- State Region. Systems whose communities are contained within a single region within a single state's borders. Example: WesleyLife (LZ 200 #44)multiple communities centrally concentrated in Iowa.
- Metropolitan. Systems whose communities are contained within a metropolitan area. Example: Presby's Inspired Life (LZ 200 #100)–multiple communities throughout the greater Philadelphia, Pennsylvania area.
- Sub-metropolitan. Systems whose communities are contained within a sub-section of a metropolitan area. The larger the metropolitan area, the more likely the possibility that a multi-site may emerge within a sub-metropolitan area. Example: The communities of Goodwin House Incorporated (LZ 200 #106) are in the southwestern quadrant of the DC-Arlington metropolitan area.

Organizational Characteristics: Geographic Classifications Primary Classifications

Chart 4-6a shows that a large majority, nearly 80%, of the LZ 200 organizations operate within a single state's boundaries (Single State, State Region, Metropolitan or Sub-metropolitan). Generally, a multi-site moves gradually from single state, to bi-state, to tristate, and then to a national multi-site. For example, Augustana Care Corporation operated in the Minneapolis area for most of its existence. In the 2000s, it added communities in other areas of Minnesota. In 2011, it expanded to Colorado; and as of 2018 has affiliated with Elim Care (MN) (which operates in Minnesota and North Dakota), to become Cassia (LZ 200 #13). National multisites are 8.0% of the LZ 200 and tend to be among the largest of the LZ 200 organizations; however, as noted earlier, a smaller percentage of these national multi-sites have communities that are broadly spread across the country.



Organizational Characteristics: Geographic Classifications Primary Classifications by Largest 10, 25, 50, 100, 150, & Total



Analysis of the Data: Classifications Secondary Classifications

A multi-site may have a secondary market, as well. For example, bi-state multi-site Lutheran Senior Services (LZ 200 #14) has a secondary metropolitan market in St. Louis. The secondary classification provides a snapshot of a system's geographic concentration of communities. More than 65 of the LZ 200 systems have such a market concentration.

| Primary Classification | Secondary Classification | # Organizations |
|---|-----------------------------|-----------------|
| | Across states | 5 |
| National | Bi-state | 1 |
| | Single-state | 4 |
| | Single-state | 3 |
| Across states | Metropolitan | 2 |
| T · · · | Single-state | 4 |
| Tri-state | Metropolitan | 2 |
| | Single-state | 3 |
| Bi-state | State region | 3 |
| | Metropolitan | 5 |
| Circula state | State region | 14 |
| Single-state | Metropolitan | 16 |
| State region | Metropolitan | 5 |
| State region | Sub-metropolitan | 1 |
| Metropolitan | Sub-metropolitan | 2 |
| Total Organizations with Secondary Classification | ins | 70 |

Organizational Characteristics: Corporate Name Changes in 2018

Corporate Name Changes

An ongoing trend among senior living organizations throughout the country, is that of changing the name of the organization to better reflect the services provided. Section 4-7 lists the 2018 name changes.

| 2018 Rank | Current System Name | Logo | Previous System Name |
|-----------|---|---|--|
| 13 | Cassia | | Augustana Care/Elim Care |
| 23 | Otterbein SeniorLife | Otterbein | Otterbein Senior Lifestyle Choices |
| 93 | Sequoia Living | SEQU®IA LIVING | Northern California Presbyterian Homes & Ser- vices |
| 95 | Wesley | WESLEY | Wesley Homes |
| 111 | Lutheran Social Ministries of Maryland | Lutheran Social Ministries Maryland | Carroll Lutheran Village |
| 180 | Avinity | | Twin Cities City Chirstian Homes |
| 198 | Parker Health Group, Inc. | Parker | Francis E. Parker Memorial Home, Inc. |
| 200 | SCBMA | SCEMA SOUTH CAROLINA BAPTIST MINISTRIES OF AGING | South Carolina Baptist Ministries of Aging |

Organizational Characteristics: Debt Ratings Rated Debt as of 12/31/2018

Ratings

There are currently three rating agencies that rate senior living debt: Moody's, Standard & Poor's, and Fitch Ratings, two of which, Standard & Poor's and Fitch Ratings, are currently active. A listing of multi-site organizations with debt rated by Standard & Poor's or Fitch Ratings is shown in Chart 4-8a. A multi-site with an "NR" shown as an agency's rating means that the multi-site did not have its debt rated by that agency as of 12/31/18. Of the LZ 200 organizations, 58% have outstanding debt rated by Fitch Ratings and/or Standard & Poor's. Chart 4-8b presents the categories of each of the ratings, showing that the majority, 52%, of the ratings for LZ 200 organizations fall in the "BBB" category (that is, with ratings of "BBB+," "BBB," or "BBB-").

| | | | Rated | |
|-----------|---|-------|-------|-----|
| 2019 Rank | System Name | State | Fitch | S&P |
| 135 | Moorings Park | FL | А | A+ |
| 34 | Willow Valley Communities | PA | А | UNR |
| 55 | Buckner Retirement Services, Inc | ТХ | А | UNR |
| 23 | Otterbein Senior Lifestyle Choices | ОН | UNR | А |
| 25 | Masonic Villages of the Grand Lodge of Pennsylvania | PA | UNR | А |
| Over 200 | Three Pillars Senior Living Community | WI | А | UNR |
| 21 | Front Porch Communities and Services | СА | А | A- |
| 3 | Acts Retirement-Services, Inc. | PA | A- | UNR |
| 7 | Covenant Retirement Communities | IL | A- | UNR |
| 10 | Retirement Housing Foundation | СА | A- | UNR |
| 12 | Westminster Communities of Florida | FL | A- | UNR |
| 47 | Covia Communities fka Episcopal Senior Communities | CA | A- | UNR |
| 87 | The Presbyterian Homes, Inc. | NC | A- | UNR |
| 137 | Emerald Communities | WA | A- | UNR |
| 167 | Episcopal Communities & Services | CA | A- | UNR |

Organizational Characteristics: Debt Ratings (Continued) Rated Debt as 12/31/2018

| | System Name | | Rated | |
|-----------|---|-------|-------|------|
| 2019 Rank | | State | Fitch | S&P |
| 132 | The RiverWoods Group | NH | A- | UNR |
| Over 200 | Sunset Retirement Communities | ОН | A- | UNR |
| 54 | Presbyterian Homes | IL | A- | BBB+ |
| 2 | The Evangelical Lutheran Good Samaritan Society | SD | A- | BBB |
| 62 | Immanuel | NE | AA | UNR |
| 22 | Concordia Lutheran Ministries | PA | UNR | AA- |
| 8 | HumanGood | CA | BBB+ | UNR |
| 15 | Presbyterian Senior Living | PA | BBB+ | UNR |
| 27 | Diakon Lutheran Social Ministries | PA | BBB+ | UNR |
| 30 | Shell Point Retirement Community | FL | UNR | BBB+ |
| 58 | Masonicare | СТ | BBB+ | UNR |
| 106 | Goodwin House Incorporated | VA | BBB+ | UNR |
| 125 | Lutheran Social Ministries | NJ | BBB+ | UNR |
| 151 | United Methodist Retirement Communities, Inc. | MI | BBB+ | UNR |
| 11 | Lifespace Communities, Inc. | IA | BBB | UNR |
| 16 | Lutheran Senior Services | МО | BBB | UNR |
| 17 | Asbury Communities, Inc. | MD | BBB | UNR |
| 18 | Ohio Living | ОН | BBB | UNR |
| 56 | Bethesda Health Group, Inc. | МО | BBB | UNR |
| 51 | Eskaton | СА | UNR | BBB |
| 64 | BHI Senior Living, Inc. | IN | BBB | UNR |
| 89 | Haverland Carter Lifestyle Group | NM | BBB | UNR |

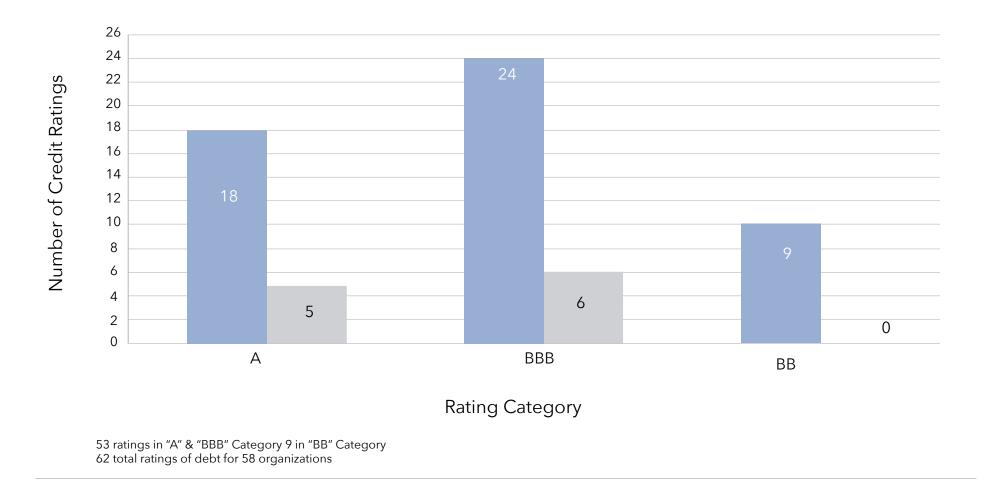
Organizational Characteristics: Debt Ratings (Continued) Rated Debt as of 12/31/2017 to 12/31/2018

| | | | Rated | |
|-----------|--|-------|-------|-----|
| 2019 Rank | System Name | State | Fitch | S&P |
| 94 | The United Methodist Retirement Homes, Inc. | NC | BBB | UNR |
| 102 | Givens Estates | NC | BBB | UNR |
| 122 | Garden Spot Communities | PA | UNR | BBB |
| 189 | The Loomis Communities | MA | UNR | BBB |
| 31 | Christian Horizons fka Christian Homes, Inc. | MO | BBB- | UNR |
| 35 | Franciscan Communities, Inc. | IL | BBB- | UNR |
| 69 | Holland Home | MI | BBB- | UNR |
| 103 | United Methodist Communities | NJ | BBB- | UNR |
| 115 | Messiah Lifeways | PA | BBB- | UNR |
| 117 | Life Enriching Communities | ОН | BBB- | UNR |
| 130 | Landis Communities | PA | BBB- | UNR |
| 131 | Brazos Presbyterian Homes | TX | BBB- | UNR |
| 38 | Transforming Age | WA | BB+ | UNR |
| 37 | Greencroft Communities | IN | BB+ | UNR |
| 61 | Presbyterian Villages of Michigan | MI | BB+ | UNR |
| 84 | Friendship Village St. Louis | MO | BB+ | UNR |
| 85 | Blue Skies of Texas | TX | BB+ | UNR |
| 138 | Morningside Ministries | TX | BB+ | UNR |
| 126 | Christian Care Centers | TX | BB+ | UNR |
| 176 | EHM Senior Solutions | MI | BB+ | UNR |
| 63 | Wesley Enhanced Living | PA | BB | UNR |

Organizational Characteristics: Debt Ratings Ratings by Category

KEY:

Fitch S&P



Revenues

Several years ago, the LZ 200 publication began capturing the type of revenue generated by each respective organization. As an additional means of evaluating the size of each organization, in addition to the total number of units and communities, overall revenue was also surveyed. Most of the organizations provided this information. To avoid detailing each organization's total revenue for fiscal year 2018, organizations were grouped into tiers based on their overall revenue. The largest LZ 200 organizations have revenues beyond \$200 million (27 organizations). The largest number of LZ 200 organizations fall within the Tier III category, which reflects annual revenue between \$50 million and \$99 million. Section 4-9 details the revenue statistics.

| | Number of LZ 200 Organizations | % of Total LZ 200 |
|------------------------------|-----------------------------------|----------------------|
| Tier I: > \$200 million | 27 | 16.3% |
| Tier II: \$100-\$199 million | 29 | 17.5% |
| Tier III: \$50-\$99 million | 64 | 38.6% |
| Tier IV: \$25-\$49 million | 42 | 25.3% |
| Tier V: < \$25 million | 4 | 2.4% |

2019 LZ 200

Analysis of the Data: Revenue Annual Revenue by Organization

| 2019 Rank | System | State | Annual Revenue Tier |
|-----------|---|-------|---------------------|
| 2 | The Evangelical Lutheran Good Samaritan Society | SD | Tier I |
| 1 | National Senior Campuses | MD | Tier I |
| 5 | Ascension Living | MO | Tier I |
| 6 | Trinity Health Senior Communities | MI | Tier I |
| 3 | Acts Retirement Services, Inc. | PA | Tier I |
| 4 | Presbyterian Homes and Services | MN | Tier I |
| 8 | HumanGood | CA | Tier I |
| 9 | Benedictine Health System | MN | Tier I |
| 42 | Covenant Health, Inc. | MA | Tier I |
| 41 | National Church Residences | ОН | Tier I |
| 7 | Covenant Living Communities & Services | IL | Tier I |
| 19 | The Carmelite System, Inc. | NY | Tier I |
| 14 | The Kendal Corporation | PA | Tier I |
| 20 | Pacific Retirement Services, Inc. | OR | Tier I |
| 26 | Volunteers of America | VA | Tier I |
| 13 | Cassia fka Augustana Care/Elim Care | MN | Tier I |
| 27 | Diakon Lutheran Social Ministries | PA | Tier I |
| 11 | Lifespace, Inc. | IA | Tier I |
| 15 | Presbyterian Senior Living | PA | Tier I |
| 17 | Asbury Communities, Inc. | MD | Tier I |
| 22 | Concordia Lutheran Ministries | PA | Tier I |
| 45 | Hebrew SeniorLife, Inc. | MA | Tier I |
| 18 | Ohio Living | ОН | Tier I |
| 16 | Lutheran Senior Services | MO | Tier I |
| 25 | Masonic Villages of the Grand Lodge of Pennsylvania | PA | Tier I |

Tier 1: > \$200 Million; Tier II: \$100 - \$\$199 Million; Tier III: \$50 - \$99 Million Revenue is only for those that provided it

Analysis of the Data: Revenue (Continued) Annual Revenue by Organization

| 2019 Rank | System | State | Annual Revenue Tier |
|-----------|---|-------|---------------------|
| 21 | Front Porch Communities and Services | CA | Tier I |
| 12 | Westminster Communities of Florida | FL | Tier I |
| 24 | Springpoint Senior Living Inc. | NJ | Tier II |
| 110 | The New Jewish Home | NY | Tier II |
| 40 | Loretto | NY | Tier II |
| 58 | Masonicare | СТ | Tier II |
| 23 | Otterbein SeniorLife fka Otterbein Senior Lifestyle Choices | ОН | Tier II |
| 47 | Covia Communities | CA | Tier II |
| 33 | Ecumen | MN | Tier II |
| 61 | Presbyterian Villages of Michigan | MI | Tier II |
| 75 | Lutheran SeniorLife | PA | Tier II |
| 51 | Eskaton | СА | Tier II |
| 46 | Presbyterian SeniorCare Network | PA | Tier II |
| 35 | Franciscan Communities, Inc. | IL | Tier II |
| 48 | Lutheran Life Communities | IL | Tier II |
| 29 | Presbyterian Manors of Mid-America, Inc. | KS | Tier II |
| 62 | Immanuel | NE | Tier II |
| 30 | Shell Point Reitrement Community | FL | Tier II |
| 69 | Holland Home | MI | Tier II |
| 49 | Providence Life Services | IL | Tier II |
| 10 | Retirement Housing Foundation | CA | Tier II |
| 54 | Presbyterian Homes | IL | Tier II |
| 60 | Lutheran Service Carolinas | NC | Tier II |
| 72 | Phoebe Ministries | PA | Tier II |
| 36 | Homewood Retirement Centers | MD | Tier II |

Tier 1: > \$200 Million; Tier II: \$100 - \$\$199 Million Revenue is only for those that provided it

Analysis of the Data: Revenue (Continued) Annual Revenue by Organization

| 2019 Rank | System | State | Annual Revenue Tier |
|-----------|--|-------|---------------------|
| 93 | Sequoia Living fka Northern California Presbyterian Homes & Services | CA | Tier II |
| 34 | Willow Valley Communities | PA | Tier II |
| 65 | SpiriTrust Lutheran | PA | Tier II |
| 57 | United Church Homes, Inc. | ОН | Tier II |
| 83 | Felician Services, Inc. | IL | Tier II |
| 44 | WesleyLife | IA | Tier III |
| 56 | Bethesda Health Group, Inc. | МО | Tier III |
| 127 | Samaritas | MI | Tier III |
| 38 | Transforming Age | WA | Tier III |
| 106 | Goodwin House Incorporated | VA | Tier III |
| 135 | Moorings Park | FL | Tier III |
| 100 | Presby's Inspired Life | PA | Tier III |
| 74 | Integrace, Inc. | MD | Tier III |
| 78 | Eventide | MN | Tier III |
| 71 | LifeSpire of Virginia | VA | Tier III |
| 86 | Liberty Lutheran Services | PA | Tier III |
| 104 | St. Ann's of Greater Rochester, Inc. | NY | Tier III |
| 108 | Christian Health Care Center | NJ | Tier III |
| 81 | Saint Therese | MN | Tier III |
| 70 | Pinnacle Living | VA | Tier III |
| 112 | Ingleside | MD | Tier III |
| 77 | Lutheran Homes of South Carolina, Inc. | SC | Tier III |
| 103 | United Methodist Communities | NJ | Tier III |
| 68 | Heritage Ministries | NY | Tier III |
| 76 | Methodist Retirement Communities | TX | Tier III |

Analysis of the Data: Revenue (Continued) Annual Revenue by Organization

| 2019 Rank | System | State | Annual Revenue Tier |
|-----------|--|-------|---------------------|
| 59 | SantaFe Senior Living Inc. | FL | Tier III |
| 37 | Greencroft Communities | IN | Tier III |
| 73 | Walker Methodist | MN | Tier III |
| 66 | Friendship Senior Options | IL | Tier III |
| 91 | United Church Homes and Services | NC | Tier III |
| 63 | Wesley Enhanced Living | PA | Tier III |
| 125 | Lutheran Social Ministries of New Jersey, Inc. | NJ | Tier III |
| 161 | Ebenezer Society | MN | Tier III |
| 64 | BHI Senior Living, Inc. | IN | Tier III |
| 43 | Bethesda Senior Living Communities | СО | Tier III |
| 94 | The United Methodist Retirement Homes, Inc. | NC | Tier III |
| 87 | The Presbyterian Homes, Inc. | NC | Tier III |
| 55 | Buckner Retirement Services, Inc. | ТХ | Tier III |
| 80 | Presbyterian Communities of South Carolina | SC | Tier III |
| 99 | St. John's | NY | Tier III |
| 151 | United Methodist Retirement Communities, Inc. | MI | Tier III |
| 79 | United Methodist Homes | NY | Tier III |
| 105 | Christian Living Communities | СО | Tier III |
| 193 | Council for Jewish Elderly | IL | Tier III |
| 160 | Episcopal Retirement Services | ОН | Tier III |
| 120 | National Lutheran Communities & Services | MD | Tier III |
| 163 | Porter Hills | MI | Tier III |
| 53 | Mississippi Methodist Senior Services, Inc. | MS | Tier III |
| 89 | Haverland Carter Lifestyle Group | NM | Tier III |
| 102 | Givens Estates | NC | Tier III |

Tier 1: > \$200 Million; Tier II: \$100 - \$\$199 Million; Tier III: \$50 - \$99 Million Revenue is only for those that provided it

Analysis of the Data: Revenue (Continued) Annual Revenue by Organization

| 2019 Rank | System | State | Annual Revenue Tier |
|-----------|---|-------|---------------------|
| 156 | Genacross Lutheran Services | ОН | Tier III |
| 164 | Sholom | MN | Tier III |
| 28 | Christian Care | AZ | Tier III |
| 167 | Episcopal Communities and Services for Seniors | CA | Tier III |
| 149 | Community Wellness Partners, Inc. | NY | Tier III |
| 150 | Wellspring Lutheran Services | MI | Tier III |
| 113 | Sun Health Senior Living, LLC | AZ | Tier III |
| 95 | Wesley fka Wesley Homes | WA | Tier III |
| 96 | Christian Care Communities | KY | Tier III |
| 129 | United Church of Christ Homes | PA | Tier III |
| 117 | Life Enriching Communities | ОН | Tier III |
| 85 | Blue Skies of Texas | TX | Tier III |
| 131 | Brazos Presbyterian Homes Inc. | TX | Tier III |
| 111 | Lutheran Social Ministries of Maryland fka Carroll Lutheran Village | MD | Tier III |
| 137 | Emerald Communities | WA | Tier III |
| 114 | Luthercare | PA | Tier III |
| 116 | Simpson Senior Services | PA | Tier III |
| 132 | The RiverWoods Group | NH | Tier III |
| 50 | Baptist Village Communities | ОК | Tier III |
| 84 | Friendship Villages of St. Louis | МО | Tier III |
| 97 | Menno Haven | PA | Tier IV |
| 109 | St. Andrew's Resources for Seniors | MO | Tier IV |
| 168 | Bethel | NY | Tier IV |
| 118 | Mather LifeWays | IL | Tier IV |
| 92 | Western Home Services | IA | Tier IV |

Tier 1: > \$200 Million; Tier II: \$100 - \$\$199 Million; Tier III: \$50 - \$99 Million; Tier IV: \$25-\$49 Million Revenue is only for those that provided it

Analysis of the Data: Revenue (Continued) Annual Revenue by Organization

| 2019 Rank | System | State | Annual Revenue Tier | |
|-----------|--|-------|---------------------|--|
| 107 | Living Branches | PA | Tier IV | |
| 170 | Friendly Senior Living | NY | Tier IV | |
| 154 | Smith Senior Living | IL | Tier IV | |
| 101 | Masonic Homes of Kentucky | КҮ | Tier IV | |
| 90 | Oakwood Lutheran Senior Ministries, Inc. | WI | Tier IV | |
| 121 | The Ohio Masonic Home | ОН | Tier IV | |
| 185 | Knute Nelson | MN | Tier IV | |
| 115 | Messiah Lifeways | PA | Tier IV | |
| 157 | St. John's Lutheran Ministries, Inc. | MT | Tier IV | |
| 159 | Baptist Homes Society | PA | Tier IV | |
| 123 | Sunnyside Communities | VA | Tier IV | |
| 141 | Maple Knoll Communities, Inc. | ОН | Tier IV | |
| 192 | Michigan Masonic Homes | MI | Tier IV | |
| 122 | Garden Spot Communities | PA | Tier IV | |
| 130 | Landis Communities | PA | Tier IV | |
| 181 | Presbyterian Homes of Georgia | GA | Tier IV | |
| 191 | Beechwood Health Care Center, Inc. | NY | Tier IV | |
| 88 | Baruch Senior Ministries | MI | Tier IV | |
| 133 | Cedar Community | WI | Tier IV | |
| 138 | Morningside Ministries | ТХ | Tier IV | |
| 126 | Christian Care Centers Inc. | ТХ | Tier IV | |
| 148 | Episcopal SeniorLife Communities | NY | Tier IV | |
| 178 | Redstone Presbyterian SeniorCare | PA | Tier IV | |
| 174 | Medford Leas | ЛЛ | Tier IV | |
| 142 | Sunset Retirement Communities & Services | MI | Tier IV | |

Analysis of the Data: Revenue (Continued) Annual Revenue by Organization

| 2019 Rank | System | State | Annual Revenue Tier |
|-----------|---|-------|---------------------|
| 134 | Vista Prairie Communities | MN | Tier IV |
| 198 | Parker Health Group, Inc. fka Francis E. Parker Memorial Home, Inc. | NJ | Tier IV |
| 162 | Friends Homes, inc. | NC | Tier IV |
| 119 | Wesley Willows | IL | Tier IV |
| 199 | Colonial Senior Services, Inc. | ОН | Tier IV |
| 145 | LifeStream Complete Senior Living, Inc. | AZ | Tier IV |
| 140 | Lutheran Life Villages | IN | Tier IV |
| 175 | Rockwood Retirement Communities | WA | Tier IV |
| 183 | Bethany St. Joseph Corporation | WI | Tier IV |
| 190 | Allegheny Lutheran Social Ministries | PA | Tier IV |
| 165 | Havenwood Heritage Heights | NH | Tier IV |
| 189 | The Loomis Communities | MA | Tier IV |
| 139 | United Methodist Memorial Home | IN | Tier V |
| 200 | Clark Retirement Community | MI | Tier V |
| 180 | Avinity fka Twin Cities City Christian Homes | MN | Tier V |
| 196 | Skaalen Retirement Services | WI | Tier V |
| 185 | The Loomis Communities | MA | Tier V |
| 190 | South Carolina Baptist Ministries for the Aging | SC | Tier V |
| 189 | Skaalen Retirement Services | WI | Tier V |

Tier 1: > \$200 Million; Tier II: \$100 - \$\$199 Million; Tier III: \$50 - \$99 Million; Tier IV: \$25-\$49 Million; Tier V: < \$25 Million Revenue is only for those that provided it

Analysis of the Data: Corporate Structure Most Common Corporate Positions Created in 2018

Corporate Staff

Corporate-level positions, as well as reporting executive changes in corporate staffing and corporate tenure, are reported in Charts 4-10a-c.

| Positions Added | Number of LZ 200 Adding the Position |
|---|--------------------------------------|
| Business Development/Strategy Officer | 8 |
| Chief Information/Technology Officer | 7 |
| Fundraising/Philanthropy | 6 |
| Chief Clinical/Health Officer | 5 |
| Workforce Development & Retention | 5 |
| Chief Compliance Officer | 4 |
| Corporate Director of Nursing | 4 |
| Director Resident Experience/Housing Operations | 4 |
| Chief Operating Officer | 3 |
| Corporate Director | 3 |
| General Counsel | 3 |

Note: Not all job titles were reported as the same; positions were grouped according to responsibility and most commonly used titles.

Analysis of the Data: Corporate Structure Corporate Staffing Changes

| 2019 Rank | System Name | State | 2018 | Previous | |
|-----------|---|-------|---------------------|----------------------|--|
| | | CEO | | | |
| 1 | National Senior Campuses | MD | Vacant | R. Alan Butler | |
| 13 | Augustana Care nka Cassia | MN | Robert Dahl | Tim Tucker | |
| 26 | Volunteers of America | VA | Michael W. King | Joseph A. Budzynski | |
| 48 | Lutheran Life Communities | IL | Jesse Jantzen | Roger Paulsberg | |
| 90 | Oakwood Lutheran Senior Ministries | WI | Vacant | Rick Bova | |
| 101 | Masonic Homes of Kentucky | KY | J. Scott Judy | Gary Marsh | |
| 113 | Sun Health Senior Living | AZ | Joseph E. La Rue | Ronald Guziak | |
| 126 | Christian Care Centers | ТХ | Sabrina Porter | Phil Elmore | |
| 181 | Presbyterian Homes of Georgia | GA | Dr. Frank McElroy | Gwen Hardy | |
| 193 | Council for Jewish Elderly | IL | Dan Fagin | Mark Weiner | |
| 199 | Colonial Senior Services | ОН | Brett Kirkpatrick | Jeffrey Thurman | |
| | | CFO | | | |
| 2 | The Evangelical Lutheran Good Samaritan Society | SD | JoAnn Kunkel | George Grant Tribble | |
| 13 | Augustana Care nka Cassia | MN | Kathy Youngquist | Craig Kittelson | |
| 25 | Masonic Villages of the Grand Lodge of Pennsylvania | PA | Pamela S. Formica | William J. Prazenica | |
| 26 | Volunteers of America | VA | Joseph A. Budzynski | Sharon Wilson Geno | |
| 32 | Senior Quality Lifestyles Corporation | ТХ | Glenn Neblett | Ben Cantrell | |
| 48 | Lutheran Life Communities | IL | Timothy Buist | Marie Carlson | |
| 78 | Eventide | MN | Darin Ohe | Wade Stubson | |
| 109 | St. Andrew's Resources for Seniors System | МО | Joseph Girardi | Gary Ventola | |
| 110 | The New Jewish Home | NY | Vacant | Elliot Hagler | |
| 115 | Messiah Lifeways | PA | Tracy Biesecker | Carolyn Jacobs | |
| 167 | Episcopal Communities and Services for Seniors | CA | Vacant | Tyra Sherman | |
| 99 | Morningside Ministries | ТХ | Jordan Lovelady | Joan Dixon | |

Analysis of the Data: Corporate Structure (Continued) Corporate Staffing Changes

| 2019 Rank | System Name | State | 2018 | Previous |
|-----------|---|---|------------------|--------------------|
| | | COO | | |
| 13 | Augustana Care nka Cassia | MN | Ron Sanford | Matthew Kern |
| 48 | Lutheran Life Communities | IL | Vacant | Shareen Anderson |
| 64 | BHI Senior Living | IN | Dan Carr | N/A |
| 90 | Oakwood Lutheran Senior Ministries | WI | Vacant | Michelle Godfrey |
| 97 | Menno Haven | PA | Roger Beins | Tim Johnson |
| 101 | Masonic Homes of Kentucky | KY | Vacant | J. Scott Judy |
| 116 | Simpson Senior Services | PA | Doug Flasher | Curt Evans |
| 125 | Lutheran Social Ministries of New Jersey | Lutheran Social Ministries of New Jersey NJ | | Elizabeth Sparling |
| 130 | Landis Communities | PA | Michelle Rassler | Eva Bering |
| 134 | Vista Prairie Communities | MN | Kim Webster | N/A |
| 138 | Morningside Ministries | ТХ | Vacant | Quinda Feil-Duncan |
| 150 | Wellspring Lutheran Services | MI | Sean de Four | Mike Logan |
| | | CIO/CTO | | |
| 2 | The Evangelical Lutheran Good Samaritan Society | SD | Joshua Robinson | Rustan Williams |
| 5 | Ascension Living | MO | Vacant | Sneha Patel |
| 8 | HumanGood | CA | Fleming Meng | Joe Gerardi |
| 9 | Benedictine Health System | MN | Shawn Johnson | Bill Krantz |
| 14 | The Kendal Corporation | PA | Kurt Rahner | Joseph Savery |
| 35 | Franciscan Communities | IL | Craig Cypress | Donald Naglich |
| 108 | Christian Health Care Center | NJ | Edward Rizgallah | Jennifer D'Angelo |
| 125 | Lutheran Social Ministries of New Jersey | NJ | Andrew Thompson | John Hoffler |
| | | | | |

Analysis of the Data: Corporate Structure *Corporate Tenure*

| Position | Average Tenure (years) | n* |
|----------|------------------------|-----|
| CEO | 15.87 | 151 |
| CFO | 11.08 | 146 |
| СОО | 12.21 | 89 |
| CIO | 9.49 | 70 |

* n represents the number of systems that reported information on that position and the position was filled.

Organizational Characteristics: Accreditation

Accreditation

Accredited Communities

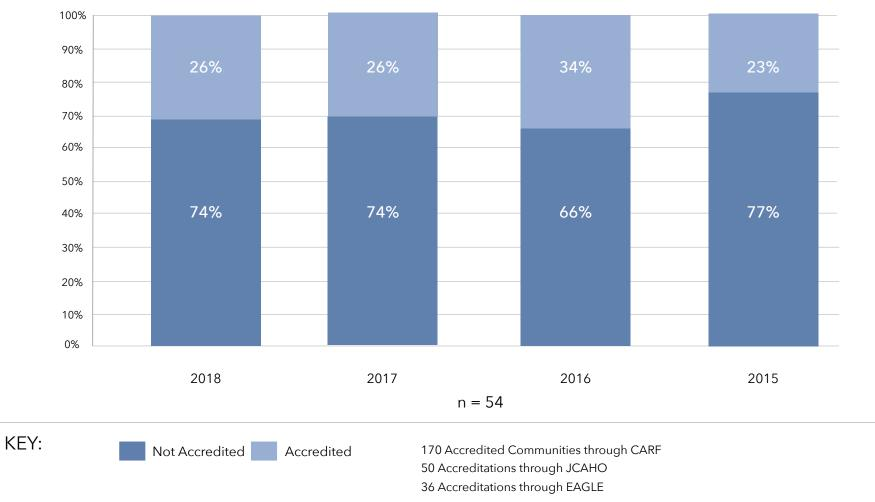
For senior living organizations, accreditation may be sought through several accrediting bodies, but LPC accreditation is granted only through CARF. CARF accredits LPCs and aging services networks that are part of home, community or hospital-based systems; sites under a corporate organization; and other types of providers. Accreditation is a voluntary program that fosters an independent, equitable and objective evaluation process by an outside organization. An accredited organization is one that has been evaluated and meets internationally recognizable standards. Professionals conduct on-site surveys determining the degree to which an organization meets these standards.

The listing of LZ 200 with organizations that have obtained CARF, JCAHO (Joint Commission on the Accreditation of Healthcare Organizations), or EAGLE (Educational Assessment Guidelines Leading toward Excellence) accreditation is shown in Chart 4-11a-b. A total of 170 communities within the LZ 200 are accredited through CARF; 50 have sought accreditation through JCAHO, and an additional 36 are accredited through EAGLE.

Organizational Characteristics: Accreditation (Continued) Accredited Communities

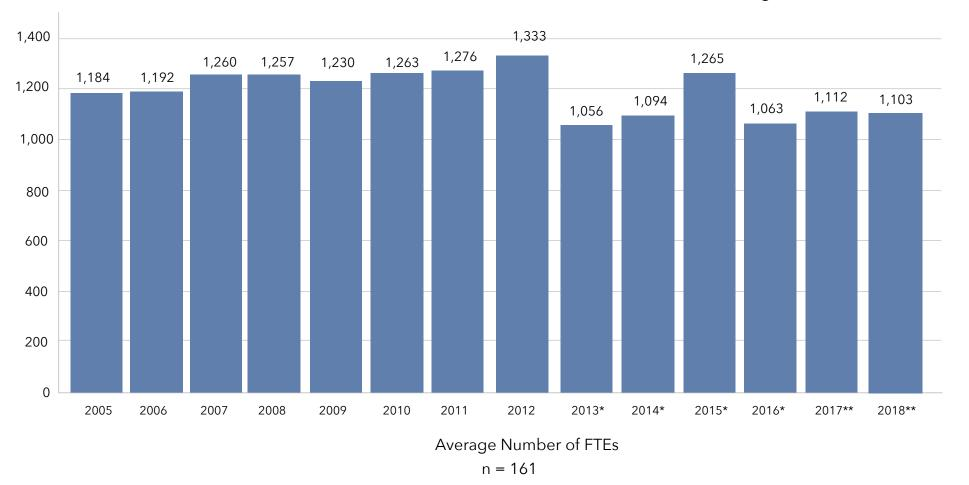
| Rank | | | ļ | Accreditati | on | | | | 4 | Accreditati | ion |
|---------|--|-------|------|-------------|-------|----------|---|----------|------|-------------|-------|
| 2019 Ra | System Name | State | CARF | JCAHO | EAGLE | 2010 P- | | State | CARF | ЈСАНО | EAGLE |
| 3 | Acts Retirement Services, Inc. | PA | 23 | 0 | 0 | 17 | Medford Leas | NJ | 2 | 0 | 0 |
| 15 | Presbyterian Senior Living | PA | 20 | 0 | 0 | 13 | Moorings Park | FL | 2 | 0 | 0 |
| 46 | Presbyterian SeniorCare Network | PA | 20 | 0 | 0 | 17 | Rockwood Retirement Communities | WA | 2 | 0 | 2 |
| 22 | Concordia Lutheran Ministries | PA | 14 | 0 | 0 | 15 | Smith Senior Living | IL | 2 | 0 | 0 |
| 14 | The Kendal Corporation | PA | 9 | 2 | 0 | 19 | Council for Jewish Elderly | IL | 1 | 0 | 0 |
| 17 | Asbury Communities, Inc. | MD | 7 | 0 | 7 | 42 | Covenant Health, Inc. | MA | 1 | 1 | 0 |
| 24 | Springpoint Senior Living Inc. | NJ | 7 | 1 | 0 | 13 | Landis Communities | PA | 1 | 0 | 0 |
| 20 | Pacific Retirement Services, Inc. | OR | 5 | 0 | 0 | 11 | · · · · · · · · · · · · · · · · · · · | MD | 1 | 0 | 0 |
| 47 | Covia Communities | CA | 4 | 0 | 0 | | Village | | | | |
| 70 | Pinnacle Living | VA | 4 | 0 | 0 | 58 | Masonicare | СТ | 1 | 0 | 0 |
| 64 | BHI Senior Living, Inc. | IN | 3 | 0 | 0 | 41 | National Church Residences | OH | 1 | 0 | 0 |
| 112 | Ingleside | MD | 3 | 0 | 0 | 1 | National Senior Campuses | MD | 1 | 1 | 0 |
| 74 | Integrace, Inc. | MD | 3 | 0 | 0 | 13 | | NH | 1 | 0 | 0 |
| 54 | Presbyterian Homes | IL | 3 | 0 | 0 | 11 | | IL | 1 | 0 | 1 |
| 178 | Redstone Presbyterian SeniorCare | PA | 3 | 0 | 0 | 5 | Ascension Living | MO | 0 | 19 | 0 |
| 93 | Sequoia Living fka Northern California Presbyterian Homes & Services | CA | 3 | 0 | 0 | 28 10 | Christian Care Christian Health Care Center | AZ NJ | 0 | 1 | 0 |
| 189 | The Loomis Communities | MA | 3 | 0 | 0 | 83 | Felician Services, Inc. | IL | 0 | 1 | 0 |
| 87 | The Presbyterian Homes, Inc. | NC | 3 | 0 | 0 | 35 | Franciscan Communities, Inc. | IL | 0 | 6 | 0 |
| 190 | Allegheny Lutheran Social Ministries | PA | 2 | 0 | 0 | 48 | Lutheran Life Communities | IL | 0 | 5 | 0 |
| 85 | Blue Skies of Texas | ТХ | 2 | 2 | 0 | 23 | Otterbein SeniorLife fka Otterbein Senior Lifestyle Choices | ОН | 0 | 0 | 14 |
| 160 | Episcopal Retirement Services | ОН | 2 | 0 | 0 | 49 | Providence Life Services | IL | 0 | 6 | 0 |
| 66 | Friendship Senior Options | IL | 2 | 0 | 0 | 12 | Samaritas | MI | 0 | 1 | 0 |
| 102 | Givens Estates | NC | 2 | 0 | 0 | 30 | Shell Point Reitrement Community | FL | 0 | 0 | 1 |
| 106 | Goodwin House Incorporated | VA | 2 | 0 | 0 | 11 | The New Jewish Home | NY | 0 | 2 | 0 |
| 165 | Havenwood Heritage Heights | NH | 2 | 0 | 0 | 10 | United Methodist Communities | NJ | 0 | 0 | 9 |
| 45 | Hebrew SeniorLife, Inc. | MA | 2 | 0 | 0 | 15 | United Methodist Retirement Communities, Inc. | MI | 0 | 0 | 2 |
| 174 | Medford Leas | NJ | 2 | 0 | 0 | 26 | Volunteers of America | VA | 0 | 1 | 0 |

Organizational Characteristics: Accreditation At Least One Accredited Community



Note: Data is self-report from providers and is not independently verified

Organizational Characteristics: Staffing Average Number of Employees, 2005-2018



2018** Average FTE/Resident: .63

*2013, 2014, 2015, and 2016 reflect change to the largest 150 organizations; and **2017 & **2018 reflect changes to the largest 200

Analysis of the Data: Staffing Summary of Employees, 2010-2018

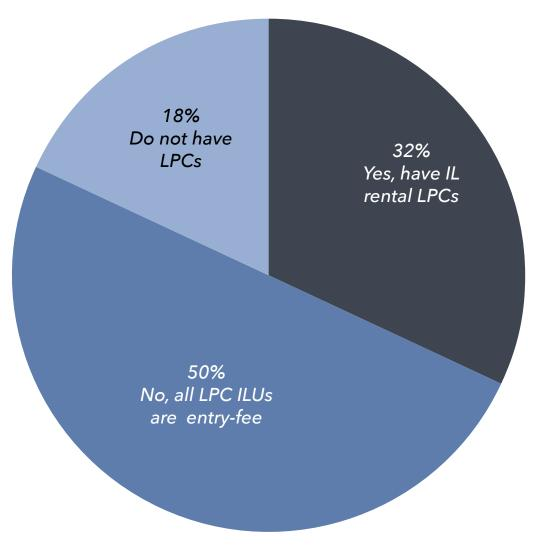
Staffing

The LZ 200 analysis includes an examination of the number of full-time equivalents (FTEs) each organization employs. An average of 1,103 FTEs were employed per organization throughout 2018. Note that the number of FTEs decreased in the 2018 publication with the expansion to the largest 200 organizations as the size of the organizations get smaller the further above the 150 ranking.

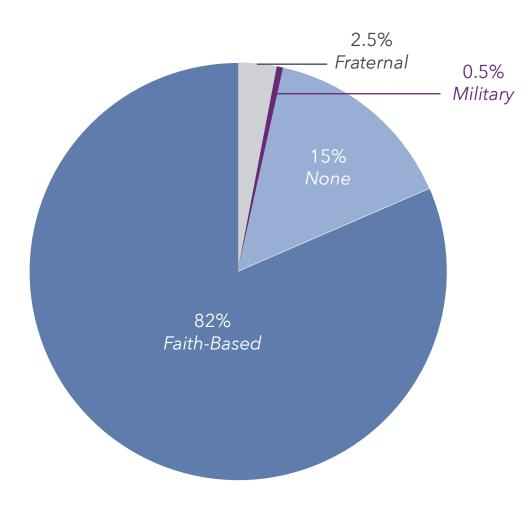
| | Analysis for 2018 LZ 200 by Year | |
|-------------------------------|----------------------------------|----------------------|
| Year | Average Number of FTEs | Average FTE/Resident |
| 2010 avg FTE/resident n=97 | 1,263 | 0.57 |
| 2011 avg FTE/resident n=96 | 1,276 | 0.56 |
| 2012 avg FTE/resident n=90 | 1,333 | 0.56 |
| 2013 avg FTE/unit n=85 | 1,056 | 0.68 |
| 2013* avg FTE/unit n=121 | 1,093 | 0.58 |
| 2014* avg FTE/unit n=123 | 1,265 | 0.61 |
| 2015* avg FTE/unit n=123 | 1,063 | 0.62 |
| 2016* avg FTE/unit n=129 | 1,112 | 0.67 |
| 2017** avg FTE/unit n=162 | 1,103 | 0.63 |
| 2018** avg FTE/unit n=161 | 1,103 | 0.63 |

*Reflects change to LZ 150 with the 2014 report **Reflects change to LZ 200 with the 2018 report

Organizational Characteristics: Rental LPCs Organizations with LPC Rental IL Option

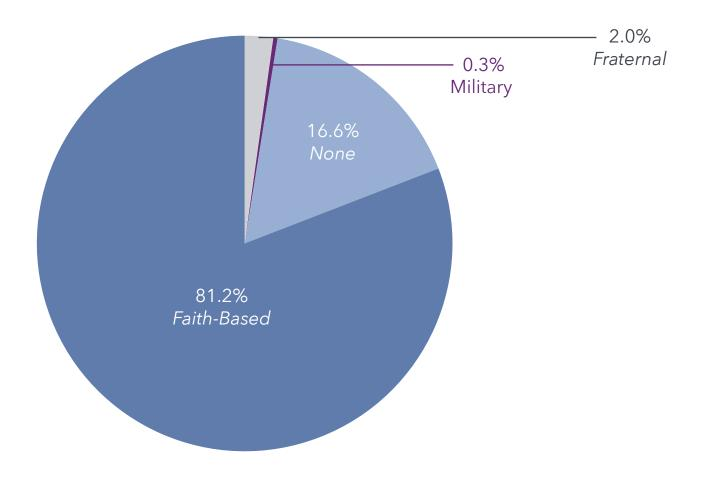


Analysis of the Data: Affiliations Affiliation by Total Number of Systems



Affiliation

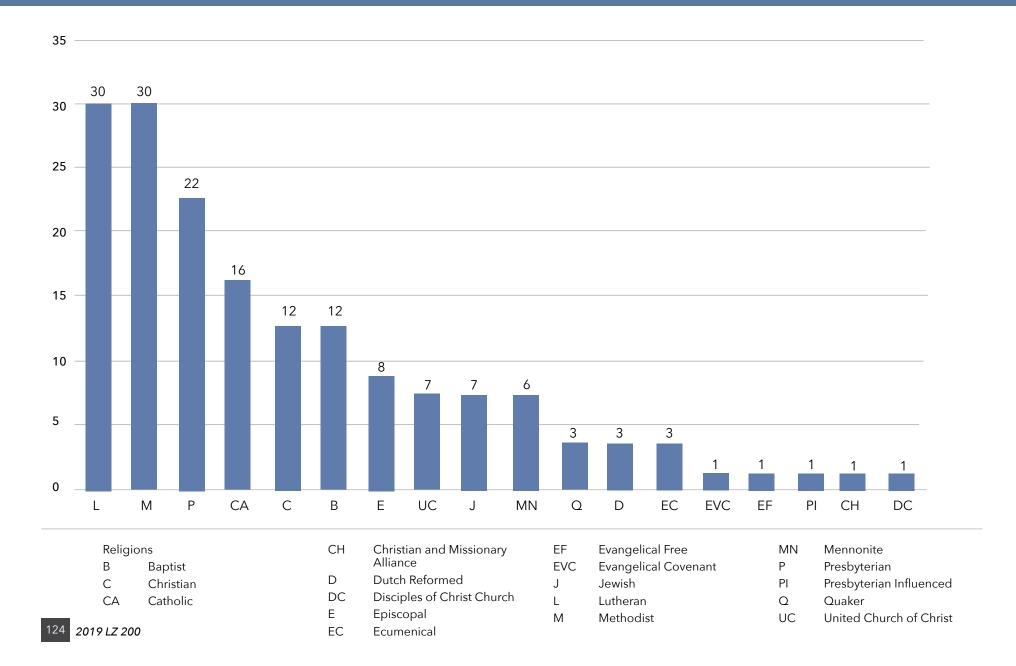
Eighty-two percent (82%) of the LZ 200 organizations have an affiliation with a religious organization, predominantly Lutheran, Presbyterian, and Catholic, or a fraternal or military group (Chart 4-14a). Lutheran organizations represent the largest number, with nearly 50,000 units. Presbyterian affiliation follows with nearly 40,000 units. Analysis of the Data: Affiliations Affiliation by Total Number of Units



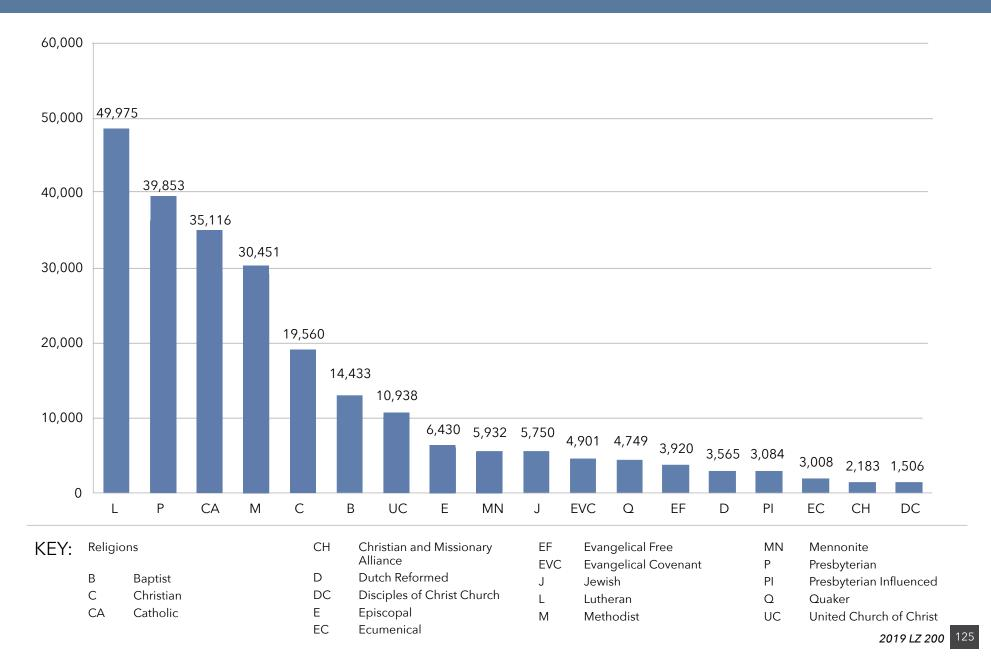
4-14b

2019 LZ 200 123

Analysis of the Data: Affiliations Faith-Based Affiliations, by Total Number of Systems



Analysis of the Data: Affiliations Faith-Based Affiliations, by Total Units



4-14d

Organizational Characteristics: Affordable Housing Comparison of Market-Rate Units Vs. Affordable Units of Housing Providers

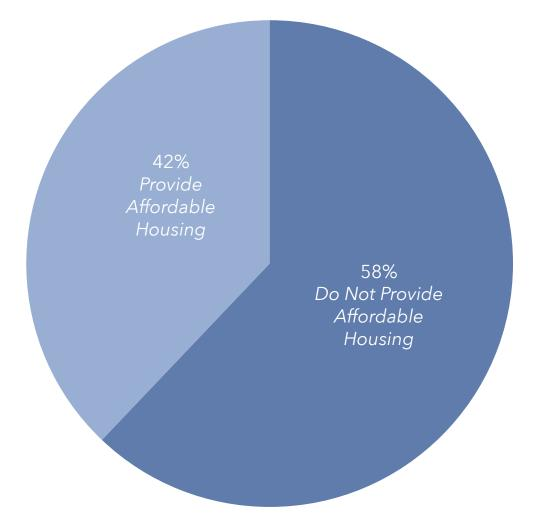
Affordable Housing

The ranking of the LZ 200 organizations by the number of affordable (non-market-rate) units is included with this research to show that several the LZ 200 have a strong commitment to the provision of this type of senior living. This ranking may allow senior management and others the opportunity to compare their organizations with other organizations that are providing services to a full spectrum of income levels. Section 4-15 and Chapter 6 detail these listings further. The data reveal that among the LZ 200, nearly half (42%) have affordable housing units. but the overwhelming portion of their portfolio of units is owned.



4-15a

Organizational Characteristics: Affordable Housing Percentage Providing Affordable Housing



4-15b

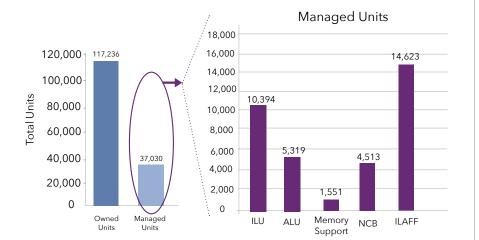
Organizational Characteristics: Managed Units & Communities Providers that Manage, Ranked by Managed-Only Units

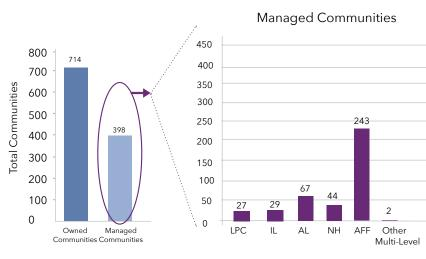
| LZ 200 | 2019 LZ | | | | Managed-only |
|------------------------|---------------------|---|-------|-------|--------------|
| LZ 200 Managed Rank | 2019 LZ 200 Rank | System Name | State | Units | Communities |
| 1 | 161 | Ebenezer Society | MN | 7,818 | 87 |
| 2 | 41 | National Church Residences | ОН | 3,623 | 58 |
| 3 | 51 | Eskaton | CA | 2,554 | 31 |
| 4 | 2 | The Evangelical Lutheran Good Samaritan Society | SD | 2,268 | 23 |
| 5 | 6 | Trinity Health Senior Communities | MI | 1,982 | 33 |
| 6 | 21 | Front Porch Communities and Services | CA | 1,642 | 23 |
| 7 | 61 | Presbyterian Villages of Michigan | MI | 1,580 | 9 |
| 8 | 57 | United Church Homes, Inc. | ОН | 1,476 | 12 |
| 9 | 33 | Ecumen | MN | 1,410 | 17 |
| 10 | 100 | Presby's Inspired Life | PA | 1,100 | 19 |
| 11 | 8 | HumanGood | CA | 865 | 10 |
| 12 | 109 | St. Andrew's Resources for Seniors | MO | 842 | 12 |
| 13 | 105 | Christian Living Communities | СО | 740 | 7 |
| 14 | 46 | Presbyterian SeniorCare Network | PA | 707 | 11 |
| 15 | 20 | Pacific Retirement Services, Inc. | OR | 617 | 2 |
| 16 | 13 | Cassia fka Augustana Care/Elim Care | MN | 578 | 9 |
| 17 | 87 | The Presbyterian Homes, Inc. | NC | 561 | 2 |
| 18 | 92 | Western Home Services | IA | 532 | 13 |
| 19 | 25 | Masonic Villages of the Grand Lodge of Pennsylvania | PA | 473 | 1 |
| 20 | 19 | The Carmelite System, Inc. | NY | 439 | 2 |
| 21 | 150 | Wellspring Lutheran Services | MI | 414 | 12 |
| 22 | 187 | Wesley Woods Senior Living | GA | 384 | 1 |
| 23 | 58 | Masonicare | СТ | 300 | 8 |
| 24 | 50 | Baptist Village Communities | ОК | 280 | 1 |
| 25 | 16 | Lutheran Senior Services | MO | 273 | 5 |
| 26 | 149 | Community Wellness Partners, Inc. | NY | 272 | 1 |
| 27 | 5 | Ascension Living | MO | 240 | 1 |
| 28 | 167 | Episcopal Communities and Services for Seniors | CA | 213 | 5 |

| 17000 | 004017 | | | Managed-only | |
|------------------------|---------------------|--|-------|--------------|-------------|
| LZ 200 Managed Rank | 2019 LZ 200 Rank | System Name | State | Units | Communities |
| 29 | 64 | BHI Senior Living, Inc. | IN | 199 | 2 |
| 30 | 127 | Samaritas | MI | 189 | 7 |
| 31 | 56 | Bethesda Health Group, Inc. | MO | 182 | 2 |
| 32 | 35 | Franciscan Communities, Inc. | IL | 178 | 2 |
| 33 | 125 | Lutheran Social Ministries of New Jersey, Inc. | NJ | 170 | 2 |
| 34 | 193 | Council for Jewish Elderly | IL | 165 | 1 |
| 35 | 106 | Goodwin House Incorporated | VA | 161 | 1 |
| 36 | 157 | St. John's Lutheran Ministries, Inc. | MT | 160 | 2 |
| 37 | 185 | Knute Nelson | MN | 143 | 5 |
| 38 | 183 | Bethany St. Joseph Corporation | WI | 135 | 3 |
| 39 | 47 | Covia Communities | CA | 107 | 1 |
| 40 | 73 | Walker Methodist | MN | 101 | 1 |
| 41 | 141 | Maple Knoll Communities, Inc. | ОН | 94 | 2 |
| 42 | 180 | Avinity fka Twin Cities City Christian Homes | MN | 88 | 2 |
| 43 | 49 | Providence Life Services | IL | 86 | 1 |
| 44 | 4 | Presbyterian Homes and Services | MN | 80 | 1 |
| 45 | 42 | Covenant Health, Inc. | MA | 70 | 1 |
| 46 | 88 | Baruch Senior Ministries | MI | 66 | 2 |
| 47 | 160 | Episcopal Retirement Services | ОН | 66 | 0 |
| 48 | 96 | Christian Care Communities | KY | 62 | 1 |
| 49 | 31 | Christian Horizons | МО | 60 | 1 |
| 50 | 178 | Redstone Presbyterian SeniorCare | PA | 50 | 1 |
| 51 | 10 | Retirement Housing Foundation | CA | 50 | 1 |
| 52 | 9 | Benedictine Health System | MN | 40 | 1 |
| 53 | 24 | Springpoint Senior Living Inc. | NJ | 40 | 1 |
| 54 | 155 | Deaconess Abundant Life Communities | MA | 40 | 1 |
| 55 | 60 | Lutheran Service Carolinas | NC | 33 | 1 |
| 51 | 89 | United Church Homes and Services | NC | 32 | 1 |

Organizational Characteristics: Managed Units & Communities Comparison of Owned vs. Managed Communities and Units of Providers that Manage





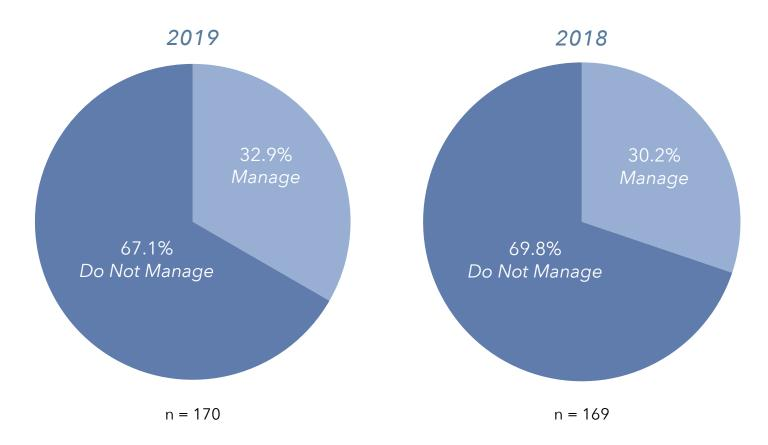


Managed Units 18,000 15,810 120,000 16,000 112.795 14,000 100,000 12,000 Total Units 80,000 10,000 60,000 8,000 5,629 6,000 5,407 40,000 32,530 4,446 4,000 20,000 2,000 1,214 0 0 Owned Managed ILU ALU Memory ILAFF NCB Units Units Support

2018

4-16b

Organizational Characteristics: Managed Percentage that Manage 2018 Versus 2019



Managed Units and Communities

There are several companies in the senior living sector whose primary business purpose is to provide management services to properties they do not own. The LZ 200 organizations are, in contrast, primarily property owners. More than 30% of the LZ 200 manage and own senior living units (Chart 4-16c), but the overwhelming portion of their portfolio of units is owned.

4-16c

| | | | | Units (as of 12/31/18) | | | | | |
|-----------------------------------|---------------------|---|-------|---------------------------|--------|-------|-------|-------|--|
| 2019 Combined MR & MGD Rank | 2019 LZ 200 Rank | System Name | State | Total | ILU | ALU | NCB | MGD | |
| 1 | 1 | National Senior Campuses | MD | 20,513 | 17,764 | 1,556 | 1,193 | 0 | |
| 2 | 2 | The Evangelical Lutheran Good Samaritan Society | SD | 18,825 | 5,038 | 2,179 | 9,340 | 2,268 | |
| 3 | 3 | Acts Retirement Services, Inc. | PA | 8,626 | 6,121 | 980 | 1,525 | 0 | |
| 4 | 161 | Ebenezer Society | MN | 8,393 | 0 | 320 | 255 | 7,818 | |
| 5 | 6 | Trinity Health Senior Communities | MI | 8,359 | 2,228 | 1,102 | 3,047 | 1,982 | |
| 6 | 5 | Ascension Living | MO | 7,962 | 1,957 | 1,203 | 4,562 | 240 | |
| 7 | 4 | Presbyterian Homes and Services | MN | 7,904 | 3,994 | 2,352 | 1,478 | 80 | |
| 8 | 8 | HumanGood | CA | 5,579 | 2,911 | 887 | 916 | 865 | |
| 9 | 41 | National Church Residences | ОН | 5,272 | 851 | 566 | 232 | 3,623 | |
| 10 | 7 | Covenant Living Communities & Services | IL | 4,901 | 3,116 | 842 | 943 | 0 | |
| 11 | 9 | Benedictine Health System | MN | 4,601 | 720 | 1,398 | 2,443 | 40 | |
| 12 | 13 | Cassia fka Augustana Care/Elim Care | MN | 4,498 | 522 | 1,512 | 1,886 | 578 | |
| 13 | 21 | Front Porch Communities and Services | CA | 4,461 | 2,108 | 193 | 518 | 1,642 | |
| 14 | 10 | Retirement Housing Foundation | CA | 4,147 | 2,645 | 841 | 611 | 50 | |
| 15 | 51 | Eskaton | CA | 4,060 | 392 | 688 | 426 | 2,554 | |
| 16 | 11 | Lifespace, Inc. | IA | 4,014 | 3,011 | 174 | 829 | 0 | |
| 17 | 12 | Westminster Communities of Florida | FL | 3,934 | 2,642 | 511 | 781 | 0 | |
| 18 | 16 | Lutheran Senior Services | MO | 3,833 | 1,679 | 744 | 1,137 | 273 | |
| 19 | 20 | Pacific Retirement Services, Inc. | OR | 3,701 | 2,311 | 380 | 393 | 617 | |
| 20 | 14 | The Kendal Corporation | PA | 3,640 | 2,516 | 612 | 512 | 0 | |
| 21 | 15 | Presbyterian Senior Living | PA | 3,601 | 1,920 | 547 | 1,134 | 0 | |
| 22 | 19 | The Carmelite System, Inc. | NY | 3,568 | 144 | 421 | 2,564 | 439 | |
| 23 | 33 | Ecumen | MN | 3,519 | 376 | 1,391 | 342 | 1,410 | |
| 24 | 17 | Asbury Communities, Inc. | MD | 3,353 | 2,120 | 501 | 732 | 0 | |
| 25 | 18 | Ohio Living | ОН | 3,309 | 1,747 | 575 | 987 | 0 | |

MGD - Managed unit counts include both managed market-rate and managed affordable units

| | | | | Units (as of 12/31/18) | | | | |
|-----------------------------------|---------------------|---|-------|---------------------------|-------|-------|-------|-------|
| 2019 Combined MR & MGD Rank | 2019 LZ 200 Rank | System Name | State | Total | ILU | ALU | NCB | MGD |
| 26 | 25 | Masonic Villages of the Grand Lodge of Pennsylvania | PA | 2,982 | 1,566 | 259 | 684 | 473 |
| 27 | 57 | United Church Homes, Inc. | ОН | 2,857 | 336 | 275 | 770 | 1,476 |
| 28 | 61 | Presbyterian Villages of Michigan | MI | 2,850 | 917 | 251 | 102 | 1,580 |
| 29 | 22 | Concordia Lutheran Ministries | PA | 2,712 | 912 | 1,137 | 663 | 0 |
| 30 | 23 | Otterbein SeniorLife fka Otterbein Senior Lifestyle Choices | ОН | 2,626 | 1,123 | 476 | 1,027 | 0 |
| 31 | 24 | Springpoint Senior Living Inc. | NJ | 2,586 | 1,753 | 302 | 491 | 40 |
| 32 | 26 | Volunteers of America | VA | 2,480 | 595 | 868 | 1,017 | 0 |
| 33 | 27 | Diakon Lutheran Social Ministries | PA | 2,410 | 918 | 531 | 961 | 0 |
| 34 | 28 | Christian Care | AZ | 2,399 | 1,911 | 420 | 68 | 0 |
| 35 | 29 | Presbyterian Manors of Mid-America, Inc. | KS | 2,325 | 920 | 563 | 842 | 0 |
| 36 | 46 | Presbyterian SeniorCare Network | PA | 2,298 | 396 | 520 | 675 | 707 |
| 37 | 31 | Christian Horizons | МО | 2,241 | 383 | 312 | 1,486 | 60 |
| 38 | 30 | Shell Point Reitrement Community | FL | 2,183 | 1,406 | 449 | 328 | 0 |
| 39 | 32 | Senior Quality Lifestyle Corporation | ΤX | 2,139 | 1,236 | 462 | 441 | 0 |
| 40 | 35 | Franciscan Communities, Inc. | IL | 2,123 | 739 | 436 | 770 | 178 |
| 41 | 34 | Willow Valley Communities | PA | 2,049 | 1,552 | 214 | 283 | 0 |
| 42 | 100 | Presby's Inspired Life | PA | 2,015 | 463 | 192 | 260 | 1,100 |
| 43 | 36 | Homewood Retirement Centers | MD | 1,838 | 1,115 | 272 | 451 | 0 |
| 44 | 37 | Greencroft Communities | IN | 1,837 | 639 | 588 | 610 | 0 |
| 45 | 38 | Transforming Age | WA | 1,817 | 1,177 | 578 | 62 | 0 |
| 46 | 50 | Baptist Village Communities | ОК | 1,801 | 939 | 257 | 325 | 280 |
| 47 | 39 | ArchCare | NY | 1,782 | 0 | 59 | 1,723 | 0 |
| 48 | 42 | Covenant Health, Inc. | MA | 1,706 | 0 | 364 | 1,272 | 70 |
| 49 | 47 | Covia Communities | CA | 1,696 | 1,076 | 137 | 376 | 107 |
| 50 | 40 | Loretto | NY | 1,684 | 210 | 551 | 923 | 0 |

MGD - Managed unit counts include both managed market-rate and managed affordable units

4-16d

| | | | | Units (as of 12/31/18) | | | | |
|-----------------------------------|---------------------|---|-------|---------------------------|-----|-------|-----|-----|
| 2019 Combined MR & MGD Rank | 2019 LZ 200 Rank | System Name | State | Total | ILU | ALU | NCB | MGD |
| 51 | 109 | St. Andrew's Resources for Seniors | MO | 1,681 | 379 | 179 | 281 | 842 |
| 52 | 58 | Masonicare | СТ | 1,626 | 651 | 309 | 366 | 300 |
| 53 | 43 | Bethesda Senior Living Communities | со | 1,621 | 155 | 1,466 | 0 | 0 |
| 54 | 49 | Providence Life Services | IL | 1,612 | 725 | 801 | 0 | 86 |
| 55 | 105 | Christian Living Communities | СО | 1,595 | 464 | 195 | 196 | 740 |
| 56 | 44 | WesleyLife | IA | 1,594 | 765 | 338 | 491 | 0 |
| 57 | 45 | Hebrew SeniorLife, Inc. | MA | 1,592 | 659 | 119 | 814 | 0 |
| 58 | 56 | Bethesda Health Group, Inc. | MO | 1,578 | 733 | 78 | 585 | 182 |
| 59 | 48 | Lutheran Life Communities | IL | 1,551 | 408 | 360 | 783 | 0 |
| 60 | 87 | The Presbyterian Homes, Inc. | NC | 1,531 | 648 | 133 | 189 | 561 |
| 61 | 52 | Magnolia Manor, Inc. | GA | 1,483 | 339 | 335 | 809 | 0 |
| 62 | 92 | Western Home Services | IA | 1,482 | 526 | 229 | 195 | 532 |
| 63 | 53 | Mississippi Methodist Senior Services, Inc. | MS | 1,446 | 788 | 338 | 320 | 0 |
| 64 | 64 | BHI Senior Living, Inc. | IN | 1,419 | 289 | 611 | 320 | 199 |
| 65 | 54 | Presbyterian Homes | IL | 1,411 | 854 | 196 | 361 | 0 |
| 66 | 55 | Buckner Retirement Services, Inc. | ΤX | 1,398 | 829 | 280 | 289 | 0 |
| 67 | 60 | Lutheran Service Carolinas | NC | 1,335 | 311 | 259 | 732 | 33 |
| 68 | 59 | SantaFe Senior Living Inc. | FL | 1,306 | 876 | 316 | 114 | 0 |
| 69 | 62 | Immanuel | NE | 1,268 | 645 | 393 | 230 | 0 |
| 70 | 73 | Walker Methodist | MN | 1,241 | 579 | 212 | 349 | 101 |
| 71 | 63 | Wesley Enhanced Living | PA | 1,235 | 629 | 246 | 360 | 0 |
| 72 | 65 | SpiriTrust Lutheran | PA | 1,216 | 557 | 315 | 344 | 0 |
| 73 | 66 | Friendship Senior Options | IL | 1,215 | 751 | 181 | 283 | 0 |
| 74 | 67 | American Baptist Homes of the Midwest | MN | 1,200 | 374 | 209 | 617 | 0 |
| 75 | 68 | Heritage Ministries | NY | 1,195 | 293 | 183 | 719 | 0 |

MGD - Managed unit counts include both managed market-rate and managed affordable units

| | | | | Units (as of 12/31/18) | | | | |
|-----------------------------------|---------------------|--|-------|---------------------------|-----|-----|-----|-----|
| 2019 Combined MR & MGD Rank | 2019 LZ 200 Rank | System Name | State | Total | ILU | ALU | NCB | MGD |
| 76 | 69 | Holland Home | MI | 1,184 | 737 | 288 | 159 | 0 |
| 77 | 70 | Pinnacle Living | VA | 1,175 | 493 | 443 | 239 | 0 |
| 78 | 71 | LifeSpire of Virginia | VA | 1,171 | 735 | 219 | 217 | 0 |
| 79 | 72 | Phoebe Ministries | PA | 1,163 | 370 | 259 | 534 | 0 |
| 80 | 74 | Integrace, Inc. | MD | 1,133 | 630 | 228 | 275 | 0 |
| 81 | 75 | Lutheran SeniorLife | PA | 1,123 | 489 | 192 | 442 | 0 |
| 82 | 76 | Methodist Retirement Communities | ТΧ | 1,088 | 504 | 331 | 253 | 0 |
| 83 | 77 | Lutheran Homes of South Carolina, Inc. | SC | 1,074 | 410 | 307 | 357 | 0 |
| 84 | 78 | Eventide | MN | 1,067 | 71 | 442 | 554 | 0 |
| 85 | 79 | United Methodist Homes | NY | 1,066 | 364 | 271 | 431 | 0 |
| 86 | 150 | Wellspring Lutheran Services | MI | 1,049 | 125 | 169 | 341 | 414 |
| 87 | 88 | Baruch Senior Ministries | MI | 1,023 | 2 | 955 | 0 | 66 |
| 88 | 80 | Presbyterian Communities of South Carolina | SC | 1,015 | 412 | 329 | 274 | 0 |
| 89 | 106 | Goodwin House Incorporated | VA | 1,011 | 580 | 121 | 149 | 161 |
| 90 | 81 | Saint Therese | MN | 1,009 | 466 | 133 | 410 | 0 |
| 91 | 82 | Elant | NY | 995 | 148 | 144 | 703 | 0 |
| 92 | 96 | Christian Care Communities | KY | 992 | 365 | 160 | 405 | 62 |
| 93 | 83 | Felician Services, Inc. | IL | 990 | 177 | 268 | 545 | 0 |
| 94 | 91 | United Church Homes and Services | NC | 985 | 535 | 90 | 328 | 32 |
| 95 | 84 | Friendship Villages of St. Louis | MO | 982 | 691 | 83 | 208 | 0 |
| 96 | 85 | Blue Skies of Texas | ТΧ | 980 | 724 | 129 | 127 | 0 |
| 97 | 86 | Liberty Lutheran Services | PA | 972 | 437 | 318 | 217 | 0 |
| 98 | 127 | Samaritas | MI | 957 | 294 | 120 | 354 | 189 |
| 99 | 89 | Haverland Carter Lifestyle Group | NM | 954 | 414 | 442 | 98 | 0 |
| 100 | 90 | Oakwood Lutheran Senior Ministries, Inc. | WI | 953 | 621 | 220 | 112 | 0 |

MGD - Managed unit counts include both managed market-rate and managed affordable units

4-16d

| | | | | Units (as of 12/31/18) | | | | |
|-----------------------------------|---------------------|--|-------|---------------------------|-----|-----|-----|-----|
| 2019 Combined MR & MGD Rank | 2019 LZ 200 Rank | System Name | State | Total | ILU | ALU | NCB | MGD |
| 101 | 93 | Sequoia Living fka Northern California Presbyterian Homes & Services | CA | 946 | 702 | 103 | 141 | 0 |
| 102 | 94 | The United Methodist Retirement Homes, Inc. | NC | 943 | 633 | 108 | 202 | 0 |
| 103 | 125 | Lutheran Social Ministries of New Jersey, Inc. | NJ | 939 | 277 | 182 | 310 | 170 |
| 104 | 95 | Wesley fka Wesley Homes | WA | 930 | 592 | 154 | 184 | 0 |
| 105 | 97 | Menno Haven | PA | 918 | 484 | 178 | 256 | 0 |
| 106 | 98 | Presbyterian Communities & Services | ТХ | 917 | 377 | 208 | 332 | 0 |
| 107 | 99 | St. John's | NY | 916 | 403 | 38 | 475 | 0 |
| 108 | 149 | Community Wellness Partners, Inc. | NY | 912 | 124 | 0 | 516 | 272 |
| 109 | 101 | Masonic Homes of Kentucky | KY | 895 | 450 | 201 | 244 | 0 |
| 110 | 102 | Givens Estates | NC | 894 | 673 | 91 | 130 | 0 |
| 111 | 103 | United Methodist Communities | NJ | 878 | 88 | 542 | 248 | 0 |
| 112 | 104 | St. Ann's of Greater Rochester, Inc. | NY | 863 | 246 | 75 | 542 | 0 |
| 113 | 187 | Wesley Woods Senior Living | GA | 861 | 361 | 93 | 23 | 384 |
| 114 | 107 | Living Branches | PA | 849 | 460 | 246 | 143 | 0 |
| 115 | 108 | Christian Health Care Center | NJ | 840 | 491 | 95 | 254 | 0 |
| 116 | 110 | The New Jewish Home | NY | 838 | 24 | 0 | 814 | 0 |
| 117 | 111 | Lutheran Social Ministries of Maryland fka Carroll Lutheran Village | MD | 823 | 639 | 69 | 115 | 0 |
| 118 | 112 | Ingleside | MD | 820 | 606 | 79 | 135 | 0 |
| 119 | 113 | Sun Health Senior Living, LLC | AZ | 813 | 634 | 64 | 115 | 0 |
| 120 | 114 | Luthercare | PA | 810 | 473 | 126 | 211 | 0 |
| 121 | 115 | Messiah Lifeways | PA | 806 | 439 | 183 | 184 | 0 |
| 122 | 116 | Simpson Senior Services | PA | 802 | 454 | 170 | 178 | 0 |
| 123 | 117 | Life Enriching Communities | ОН | 800 | 522 | 134 | 144 | 0 |
| 124 | 118 | Mather LifeWays | IL | 798 | 665 | 56 | 77 | 0 |
| 125 | 119 | Wesley Willows | IL | 798 | 536 | 171 | 91 | 0 |

MGD - Managed unit counts include both managed market-rate and managed affordable units

| | | | | Units (as of 12/31/18) | | | | |
|-----------------------------------|---------------------|--|-------|---------------------------|-----|-----|-----|-----|
| 2019 Combined MR & MGD Rank | 2019 LZ 200 Rank | System Name | State | Total | ILU | ALU | NCB | MGD |
| 126 | 120 | National Lutheran Communities & Services | MD | 795 | 435 | 180 | 180 | 0 |
| 127 | 121 | The Ohio Masonic Home | ОН | 788 | 378 | 246 | 164 | 0 |
| 128 | 141 | Maple Knoll Communities, Inc. | ОН | 780 | 388 | 91 | 207 | 94 |
| 129 | 167 | Episcopal Communities and Services for Seniors | CA | 777 | 436 | 80 | 48 | 213 |
| 130 | 122 | Garden Spot Communities | PA | 774 | 569 | 86 | 119 | 0 |
| 131 | 123 | Sunnyside Communities | VA | 772 | 496 | 142 | 134 | 0 |
| 132 | 124 | Amsterdam Continuing Care Health System, Inc. | NY | 771 | 229 | 44 | 498 | 0 |
| 133 | 126 | Christian Care Centers Inc. | ΤХ | 768 | 409 | 232 | 127 | 0 |
| 134 | 128 | Grace Inspired Ministries | PA | 767 | 451 | 151 | 165 | 0 |
| 135 | 129 | United Church of Christ Homes | PA | 766 | 267 | 124 | 375 | 0 |
| 136 | 130 | Landis Communities | PA | 748 | 496 | 149 | 103 | 0 |
| 137 | 157 | St. John's Lutheran Ministries, Inc. | MT | 748 | 145 | 257 | 186 | 160 |
| 138 | 131 | Brazos Presbyterian Homes Inc. | ТΧ | 747 | 425 | 121 | 201 | 0 |
| 139 | 132 | The RiverWoods Group | NH | 742 | 531 | 124 | 87 | 0 |
| 140 | 133 | Cedar Community | WI | 740 | 411 | 203 | 126 | 0 |
| 141 | 134 | Vista Prairie Communities | MN | 736 | 100 | 636 | 0 | 0 |
| 142 | 135 | Moorings Park | FL | 731 | 511 | 114 | 106 | 0 |
| 143 | 136 | Methodist ElderCare Services | ОН | 726 | 337 | 283 | 106 | 0 |
| 144 | 137 | Emerald Communities | WA | 725 | 527 | 92 | 106 | 0 |
| 145 | 138 | Morningside Ministries | ΤX | 707 | 343 | 154 | 210 | 0 |
| 146 | 139 | United Methodist Memorial Home | IN | 699 | 188 | 255 | 256 | 0 |
| 147 | 140 | Lutheran Life Villages | IN | 692 | 150 | 115 | 427 | 0 |
| 148 | 142 | Sunset Retirement Communities & Services | MI | 681 | 299 | 268 | 114 | 0 |
| 149 | 143 | CRISTA Senior Living | WA | 680 | 382 | 131 | 167 | 0 |
| 150 | 144 | Vincentian Collaborative Services | PA | 675 | 66 | 82 | 527 | 0 |

MGD - Managed unit counts include both managed market-rate and managed affordable units

4-16d

| | | | | Units (as of 12/31/18) | | | | |
|-----------------------------------|---------------------|---|-------|---------------------------|-----|-----|-----|-----|
| 2019 Combined MR & MGD Rank | 2019 LZ 200 Rank | System Name | State | Total | ILU | ALU | NCB | MGD |
| 151 | 145 | LifeStream Complete Senior Living, Inc. | AZ | 674 | 369 | 138 | 167 | 0 |
| 152 | 146 | Elder Care Alliance | CA | 658 | 135 | 464 | 59 | 0 |
| 153 | 147 | Albright Care Services | PA | 649 | 289 | 71 | 289 | 0 |
| 154 | 148 | Episcopal SeniorLife Communities | NY | 647 | 334 | 131 | 182 | 0 |
| 155 | 160 | Episcopal Retirement Services | ОН | 642 | 267 | 115 | 194 | 66 |
| 156 | 155 | Deaconess Abundant Life Communities | MA | 638 | 377 | 138 | 83 | 40 |
| 157 | 183 | Bethany St. Joseph Corporation | WI | 632 | 135 | 158 | 204 | 135 |
| 158 | 151 | United Methodist Retirement Communities, Inc. | MI | 631 | 330 | 216 | 85 | 0 |
| 159 | 185 | Knute Nelson | MN | 627 | 211 | 180 | 93 | 143 |
| 160 | 152 | Chelsea Jewish Lifecare, Inc. | MA | 623 | 3 | 256 | 364 | 0 |
| 161 | 153 | Baptist Retirement Homes of North Carolina | NC | 621 | 272 | 140 | 209 | 0 |
| 162 | 154 | Smith Senior Living | IL | 612 | 322 | 144 | 146 | 0 |
| 163 | 193 | Council for Jewish Elderly | IL | 606 | 36 | 165 | 240 | 165 |
| 164 | 156 | Genacross Lutheran Services | ОН | 598 | 142 | 171 | 285 | 0 |
| 165 | 180 | Avinity fka Twin Cities City Christian Homes | MN | 593 | 341 | 164 | 0 | 88 |
| 166 | 158 | Shepherd of the Valley Lutheran Retirement Services | ОН | 587 | 238 | 229 | 120 | 0 |
| 167 | 159 | Baptist Homes Society | PA | 584 | 257 | 138 | 189 | 0 |
| 168 | 162 | Friends Homes, inc. | NC | 573 | 364 | 100 | 109 | 0 |
| 169 | 163 | Porter Hills | MI | 571 | 338 | 132 | 101 | 0 |
| 170 | 164 | Sholom | MN | 568 | 154 | 142 | 272 | 0 |
| 171 | 165 | Havenwood Heritage Heights | NH | 567 | 367 | 63 | 137 | 0 |
| 172 | 166 | The Knolls | NY | 565 | 170 | 135 | 260 | 0 |
| 173 | 168 | Bethel | NY | 563 | 170 | 130 | 263 | 0 |
| 174 | 169 | Christian Village Communities | ОН | 559 | 221 | 190 | 148 | 0 |
| 175 | 178 | Redstone Presbyterian SeniorCare | PA | 557 | 296 | 134 | 77 | 50 |

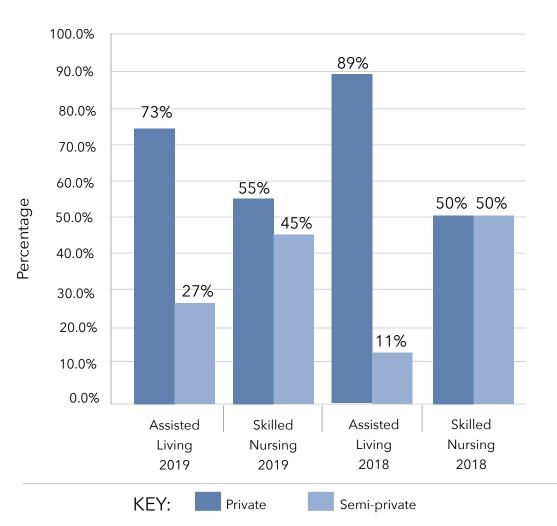
MGD - Managed unit counts include both managed market-rate and managed affordable units

| | | | | Units (as of 12/31/18) | | | | |
|-----------------------------------|---------------------|---|-------|---------------------------|-----|-----|-----|-----|
| 2019 Combined MR & MGD Rank | 2019 LZ 200 Rank | System Name | State | Total | ILU | ALU | NCB | MGD |
| 176 | 170 | Friendly Senior Living | NY | 554 | 298 | 56 | 200 | 0 |
| 177 | 171 | Bethany Lutheran Homes, Inc. | WI | 545 | 170 | 252 | 123 | 0 |
| 178 | 172 | Church Homes, Inc. | СТ | 542 | 319 | 24 | 199 | 0 |
| 179 | 173 | Cardinal Ritter Senior Services | МО | 541 | 205 | 90 | 246 | 0 |
| 180 | 174 | Medford Leas | NJ | 536 | 393 | 119 | 24 | 0 |
| 181 | 175 | Rockwood Retirement Communities | WA | 529 | 365 | 99 | 65 | 0 |
| 182 | 176 | EHM Senior Solutions | MI | 529 | 112 | 70 | 347 | 0 |
| 183 | 177 | The Lutheran Home Association | MN | 525 | 161 | 157 | 207 | 0 |
| 184 | 179 | United Methodist Homes | СТ | 507 | 90 | 297 | 120 | 0 |
| 185 | 181 | Presbyterian Homes of Georgia | GA | 501 | 117 | 89 | 295 | 0 |
| 186 | 182 | Judson Services, Inc. | ОН | 500 | 227 | 135 | 138 | 0 |
| 187 | 184 | The Eliza Jennings Senior Care Network | ОН | 486 | 175 | 89 | 222 | 0 |
| 188 | 186 | United Methodist Services for the Aging | PA | 480 | 173 | 168 | 139 | 0 |
| 189 | 188 | Presbyterian Homes and Services of Kentucky | KY | 466 | 185 | 0 | 281 | 0 |
| 190 | 189 | The Loomis Communities | MA | 459 | 359 | 58 | 42 | 0 |
| 191 | 190 | Allegheny Lutheran Social Ministries | PA | 451 | 203 | 96 | 152 | 0 |
| 192 | 191 | Beechwood Health Care Center, Inc. | NY | 447 | 110 | 65 | 272 | 0 |
| 193 | 192 | Michigan Masonic Homes | MI | 442 | 38 | 155 | 249 | 0 |
| 194 | 194 | Willow Brook Christian Communities | OH | 437 | 230 | 123 | 84 | 0 |
| 195 | 195 | Baptist Life Communities | KY | 428 | 150 | 60 | 218 | 0 |
| 196 | 196 | Skaalen Retirement Services | WI | 421 | 229 | 101 | 91 | 0 |
| 197 | 197 | A.G. Rhodes | GA | 418 | 0 | 0 | 418 | 0 |
| 198 | 198 | Parker Health Group, Inc. fka Francis E. Parker Memorial Home, Inc. | NJ | 407 | 0 | 60 | 347 | 0 |
| 199 | 199 | Colonial Senior Services, Inc. | OH | 403 | 175 | 100 | 128 | 0 |
| 200 | 200 | Clark Retirement Community | MI | 402 | 110 | 253 | 39 | 0 |

MGD - Managed unit counts include both managed market-rate and managed affordable units

4-16d

Organizational Characteristics: Assisted and Skilled Composition *Percentage That Offer Private Versus Semi-Private Units*



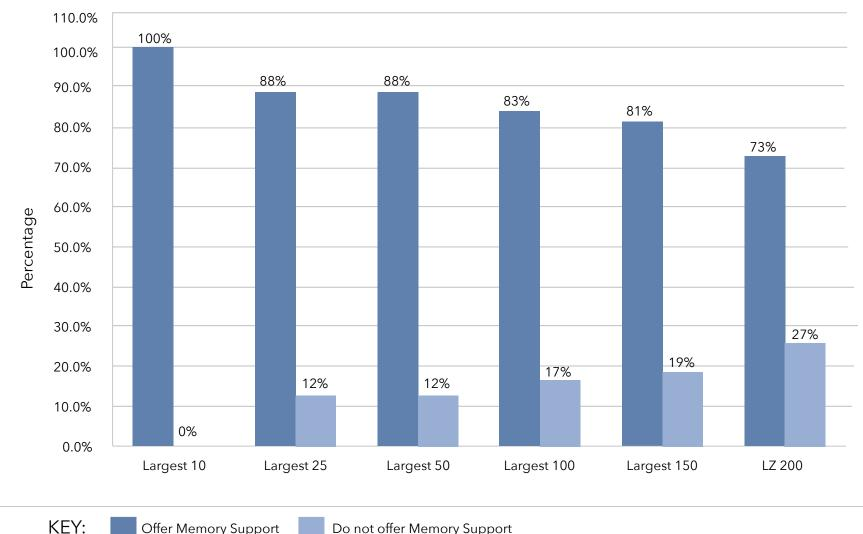
Assisted and Skilled Composition

In the last four years, this report has tracked the proportion of assisted living and skilled nursing units that are private versus semiprivate. There is a clear trend toward private assisted living units, with 73% being private. On the other hand, the skilled nursing units are (55%/45%) between semi-private and private.

4-17a

This year's publication is the ninth in which the percentage of LZ 200 organizations that own and operate memory support (MS) units is analyzed. Section 4-17 details the percentage of LZ 200, by the largest 10, 25, 50, 100, 150, and 200, that offer specialized memory support units. Roughly 73% of the organizations offer memory support, with more than 32% offering both assisted living and skilled nursing memory care services. An additional 33% offer only assisted living memory support.

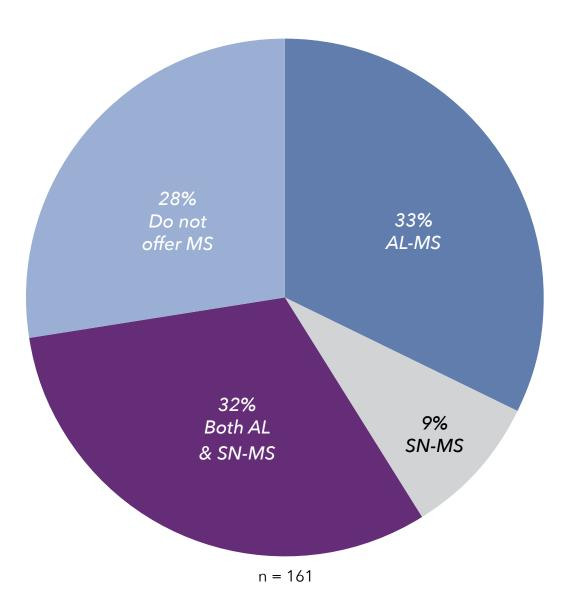
Organizational Characteristics: Assisted and Skilled Composition Percentage That Offer Memory Support



Offer Memory Support

Do not offer Memory Support

Organizational Characteristics: Assisted and Skilled Composition Type of Memory Support Offered

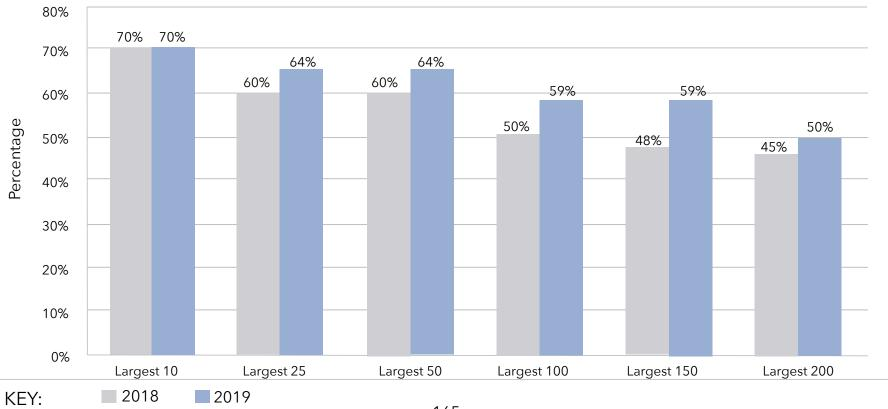


4-17c

Organizational Characteristics: Home & Community-Based Services Percentage Offering HCBS to Non-Residents

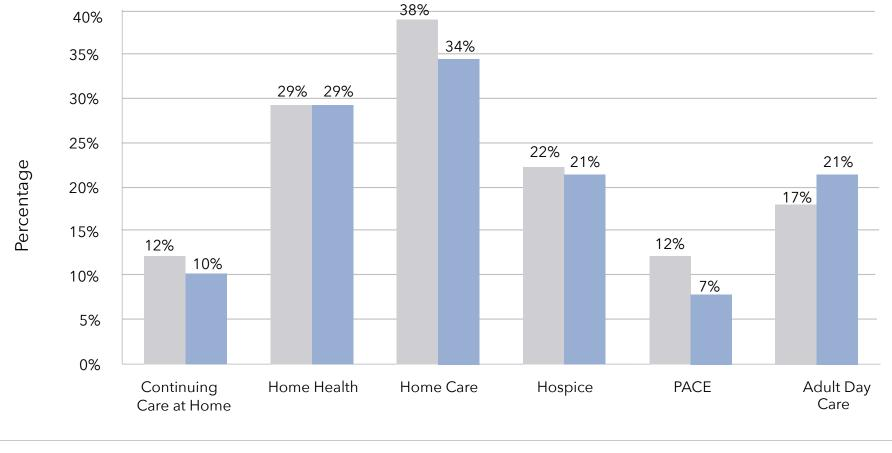
Home and Community-Based Services (HCBS)

This year's survey gathered overall feedback on the percentage of providers offering home and community-based services, and specifically drilled down into Continuing Care at Home (CCaH), Program of All-Inclusive Care for the Elderly (PACE), and hospice services for individuals in the greater community. Overall, 70% of the LZ 200 organizations offer home and community-based services to non-residents. CCaH, a model that grew in popularity several years ago, is offered by 10% of the LZ 200. Approximately seven percent (7%) have PACE programs, and hospice services are being provided by 21%.



4-18a

Organizational Characteristics: Home & Community-Based Services Offering: PACE, CCaH, External Hospice & Other Home Care



4-18b

KEY: 2018 2019

| 2018 HCBS Annual | | | |
|------------------|---|-------|---------------------|
| Revenue Rank | System Name | State | HCBS Annual Revenue |
| 1 | Hebrew SeniorLife, Inc. | MA | >\$50 million |
| 2 | Trinity Health Senior Communities | MI | >\$50 million |
| 3 | The Evangelical Lutheran Good Samaritan Society | SD | >\$50 million |
| 4 | Concordia Lutheran Ministries | PA | >\$50 million |
| 5 | Holland Home | MI | >\$50 million |
| 6 | Presbyterian Villages of Michigan | MI | >\$50 million |
| 7 | Masonicare | СТ | >\$50 million |
| 8 | Ascension Living | МО | >\$50 million |
| 9 | Immanuel | NE | \$25-\$50 million |
| 10 | Ohio Living | ОН | \$25-\$50 million |
| 11 | The New Jewish Home | NY | \$25-\$50 million |
| 12 | SpiriTrust Lutheran | PA | \$25-\$50 million |
| 13 | United Methodist Retirement Communities, Inc. | MI | \$25-\$50 million |
| 14 | Presbyterian Homes and Services | MN | \$10-\$24 million |
| 15 | Felician Services, Inc. | IL | \$10-\$24 million |
| 16 | United Church Homes and Services | NC | \$10-\$24 million |
| 17 | Covenant Living Communities & Services | IL | \$10-\$24 million |
| 18 | National Church Residences | ОН | \$10-\$24 million |
| 19 | WesleyLife | IA | \$10-\$24 million |
| 20 | Lutheran Social Ministries of New Jersey, Inc. | NJ | \$10-\$24 million |
| 21 | Lutheran SeniorLife | PA | \$10-\$24 million |
| 22 | Acts Retirement Services, Inc. | PA | \$10-\$24 million |
| 23 | Ecumen | MN | \$10-\$24 million |
| 24 | Knute Nelson | MN | \$10-\$24 million |
| 25 | Lutheran Homes of South Carolina, Inc. | SC | \$10-\$24 million |

4-18c

| 2018 HCBS Annual Revenue Rank | System Name | State | HCBS Annual Revenue |
|----------------------------------|---|-------|---------------------|
| 26 | Providence Life Services | IL | \$10-\$24 million |
| 27 | Sholom | MN | <\$10 million |
| 28 | Wesley fka Wesley Homes | WA | <\$10 million |
| 29 | Liberty Lutheran Services | PA | <\$10 million |
| 30 | Springpoint Senior Living Inc. | NJ | <\$10 million |
| 31 | Moorings Park | FL | <\$10 million |
| 32 | Lutheran Senior Services | МО | <\$10 million |
| 33 | Eskaton | СА | <\$10 million |
| 34 | Volunteers of America | VA | <\$10 million |
| 35 | Bethesda Health Group, Inc. | МО | <\$10 million |
| 36 | Covenant Health, Inc. | MA | <\$10 million |
| 37 | Lutheran Life Communities | IL | <\$10 million |
| 38 | Masonic Villages of the Grand Lodge of Pennsylvania | PA | <\$10 million |
| 39 | Franciscan Communities, Inc. | IL | <\$10 million |
| 40 | Presbyterian SeniorCare Network | PA | <\$10 million |
| 41 | HumanGood | СА | <\$10 million |
| 42 | Western Home Services | IA | <\$10 million |
| 43 | Samaritas | MI | <\$10 million |
| 44 | Goodwin House Incorporated | VA | <\$10 million |
| 45 | Redstone Presbyterian SeniorCare | PA | <\$10 million |
| 46 | Avinity fka Twin Cities City Christian Homes | MN | <\$10 million |
| 47 | Wellspring Lutheran Services | MI | <\$10 million |
| 48 | Maple Knoll Communities, Inc. | ОН | <\$10 million |
| 49 | Sunnyside Communities | VA | <\$10 million |
| 50 | Bethel | NY | <\$10 million |

n = 92

Reflects revenues for those who provided their information.

| 2018 HCBS Annual | | | |
|------------------|---|-------|---------------------|
| Revenue Rank | System Name | State | HCBS Annual Revenue |
| 51 | Asbury Communities, Inc. | MD | <\$10 million |
| 52 | Christian Care Centers Inc. | TX | <\$10 million |
| 53 | The Kendal Corporation | PA | <\$10 million |
| 54 | Porter Hills | MI | <\$10 million |
| 55 | Baptist Village Communities | ОК | <\$10 million |
| 56 | Benedictine Health System | MN | <\$10 million |
| 57 | Christian Living Communities | CO | <\$10 million |
| 58 | Otterbein SeniorLife fka Otterbein Senior Lifestyle Choices | ОН | <\$10 million |
| 59 | Ingleside | MD | <\$10 million |
| 60 | The United Methodist Retirement Homes, Inc. | NC | <\$10 million |
| 61 | Cedar Community | WI | <\$10 million |
| 62 | St. John's Lutheran Ministries, Inc. | MT | <\$10 million |
| 63 | Council for Jewish Elderly | IL | <\$10 million |
| 64 | Parker Health Group, Inc. fka Francis E. Parker Memorial Home, Inc. | NJ | <\$10 million |
| 65 | Willow Valley Communities | PA | <\$10 million |
| 66 | Methodist Retirement Communities | TX | <\$10 million |
| 67 | Community Wellness Partners, Inc. | NY | <\$10 million |
| 68 | Michigan Masonic Homes | MI | <\$10 million |
| 69 | Messiah Lifeways | PA | <\$10 million |
| 70 | St. Andrew's Resources for Seniors | МО | <\$10 million |
| 71 | Saint Therese | MN | <\$10 million |
| 72 | Sunset Retirement Communities & Services | MI | <\$10 million |
| 73 | Allegheny Lutheran Social Ministries | PA | <\$10 million |
| 74 | United Methodist Communities | NJ | <\$10 million |
| 75 | Buckner Retirement Services, Inc. | TX | <\$10 million |

n = 92

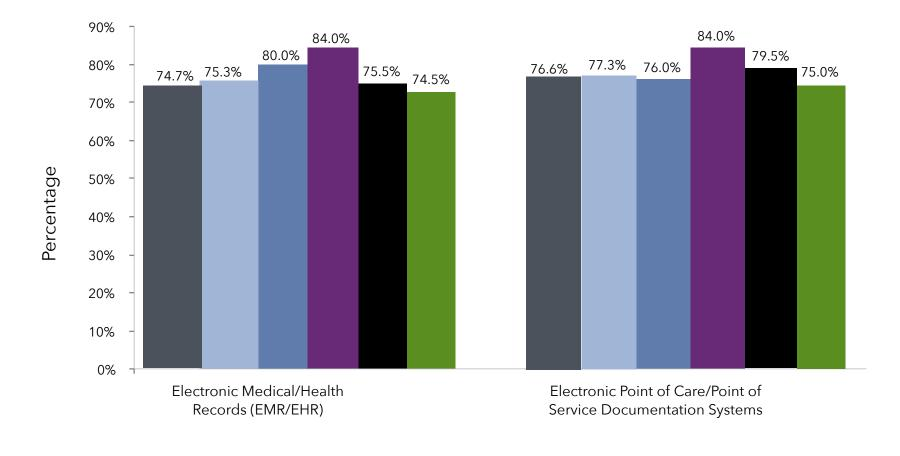
4-18c

| 2018 HCBS Annual Revenue Rank | System Name | State | HCBS Annual Revenue |
|----------------------------------|--------------------------------------|-------|---------------------|
| 76 | Sun Health Senior Living, LLC | AZ | <\$10 million |
| 77 | Masonic Homes of Kentucky | KY | <\$10 million |
| 78 | Menno Haven | PA | <\$10 million |
| 79 | BHI Senior Living, Inc. | IN | <\$10 million |
| 80 | Landis Communities | PA | <\$10 million |
| 81 | Colonial Senior Services, Inc. | ОН | <\$10 million |
| 82 | Lutheran Service Carolinas | NC | <\$10 million |
| 83 | The Loomis Communities | МА | <\$10 million |
| 84 | Lutheran Life Villages | IN | <\$10 million |
| 85 | Greencroft Communities | IN | <\$10 million |
| 86 | Garden Spot Communities | PA | <\$10 million |
| 87 | Christian Care | AZ | <\$10 million |
| 88 | St. John's | NY | <\$10 million |
| 89 | Bethany St. Joseph Corporation | WI | <\$10 million |
| 90 | United Methodist Homes | NY | <\$10 million |
| 91 | Baptist Homes Society | PA | <\$10 million |
| 92 | St. Ann's of Greater Rochester, Inc. | NY | <\$10 million |

n = 92

Reflects revenues for those who provided their information.

Organizational Chracteristics: Technology Adoption Percentage of Communities/Operations Using Electronic Documentation Technologies

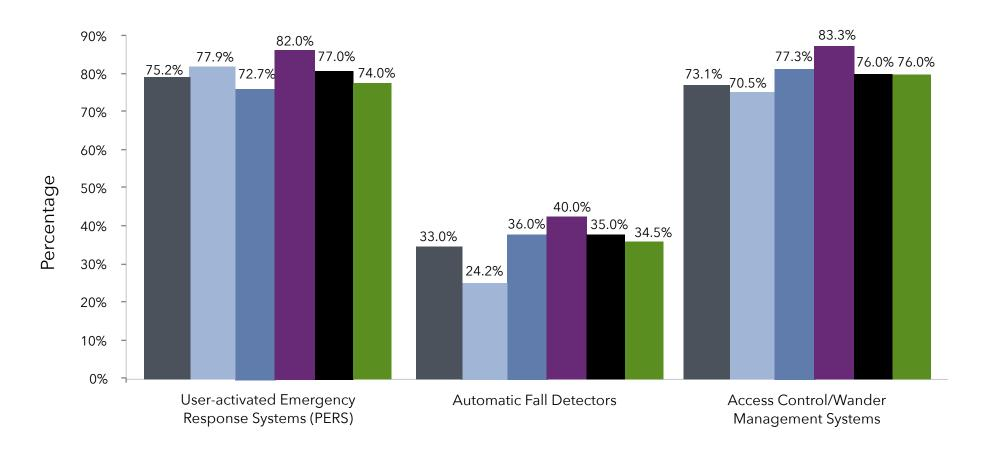





*Reflects LZ 200 increase with 2018 report n = 161

4-19a

Organizational Chracteristics: Technology Adoption Percentage Communities/Operations Using Safety Monitoring Technologies



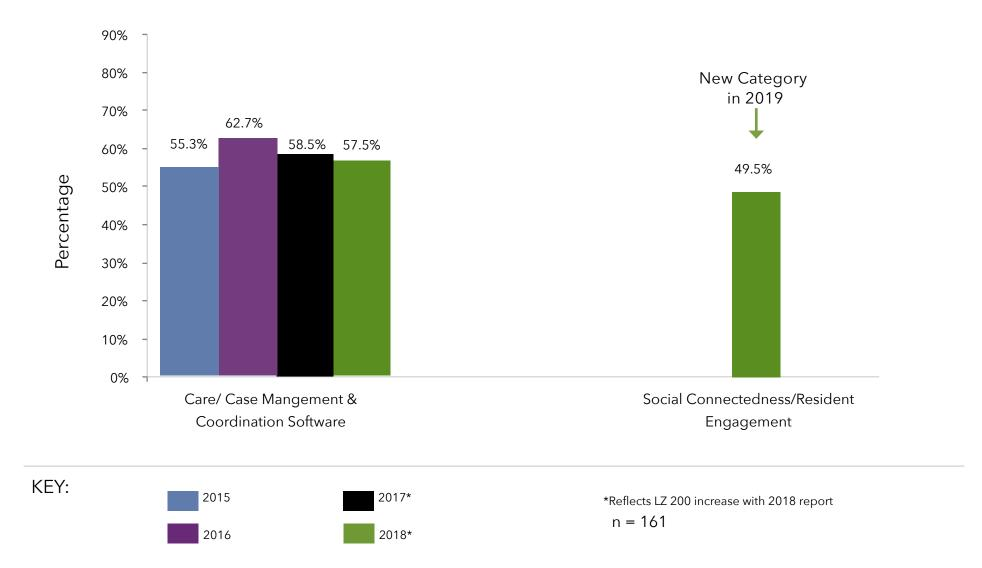






*Reflects LZ 200 increase with 2018 report n = 161

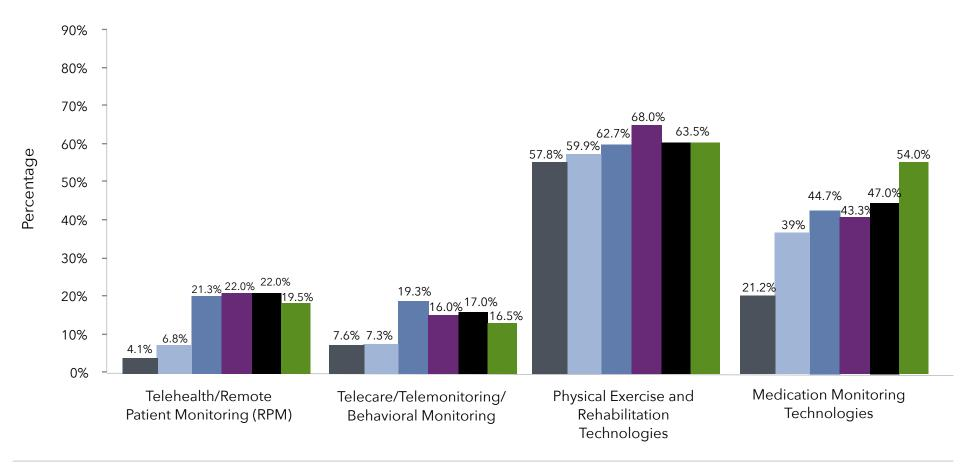
Organizational Chracteristics: Technology Adoption Percentage of Coordination Software & Resident Engagement Technologies



4-19c

Organizational Chracteristics: Technology Adoption

Percentage of Communities/Operations Using Health & Wellness Monitoring Technologies









*Reflects LZ 200 increase with 2018 report n = 161

Organizational Chracteristics: Technology Adoption Type of EMR/EHR Technology

| Type of EMR/EHR Technololgy | | |
|-----------------------------|---------------|--|
| Most Mentions | # of Mentions | |
| PointClickCare | 51 | |
| Netsmart | 48 | |
| MatrixCare | 47 | |
| Eldermark | 6 | |
| American HealthTech | 4 | |
| American Data | 3 | |
| Cerner | 3 | |
| Other | 31 | |

147 responses, but multiple mentions

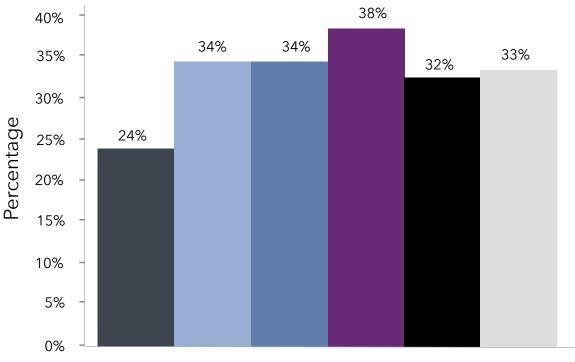
Technology

Beginning with the 2013 LZ 100, information was gathered regarding the adoption of various aging-related technologies. The technology findings are integrated into section 4-19. The majority of LZ 200 organizations, nearly 75% respectively, reported adopting User-Activated Emergency Response Systems and Access Control/Wander Management Systems. Additional detailed findings are reported throughout that section. Data was once again gathered this year for single-site organizations. Chapter 6 reveals the proportion of single-site organizations who have adopted various technologies.

Organizational Chracteristics: Joint Ventures Percentage Engaged in a Joint Venture


Joint Ventures

In-line with trending around partnerships and collaboration, the publication explores the number of LZ 200 organizations that are engaged in joint ventures, Accountable Care Organization (ACO), or bundled payment agreements. Slightly more than one-third of the LZ 200 organizations reported being in a joint venture, most commonly, with another not-for-profit organization, a hospital/health system or a home health/home care agency. Slightly more than 40% of the organizations are in a formal ACO or bundled payment contract for formal health care reform.



Yes, in at least one joint venture

4-20a

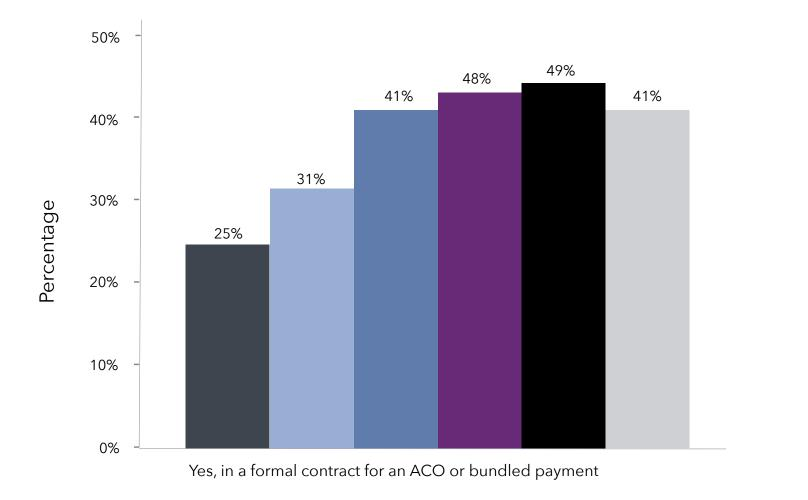


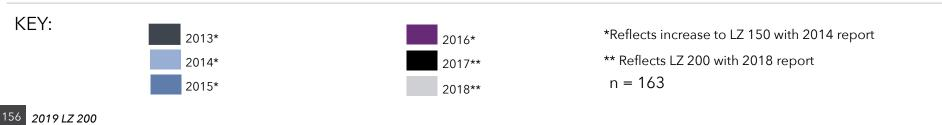
Organizational Chracteristics: Joint Ventures Type of Joint Venture

| Type of Joint Venture | | |
|------------------------------------|---------------|--|
| Most Mentions | # of Mentions | |
| Another NFP Senior Living Provider | 28 | |
| Hospital/Health System | 21 | |
| Home Health/Home Care | 18 | |
| Physican's Group | 12 | |
| Hospice | 12 | |
| Rehabilitation/Therapy | 10 | |
| PACE | 4 | |
| HUD/Affordable Housing | 3 | |
| Case Management | 1 | |

n = 164

Organizational Chracteristics: Joint Ventures Organizations in an ACO, Bundled Payment Contract





Chapter 5

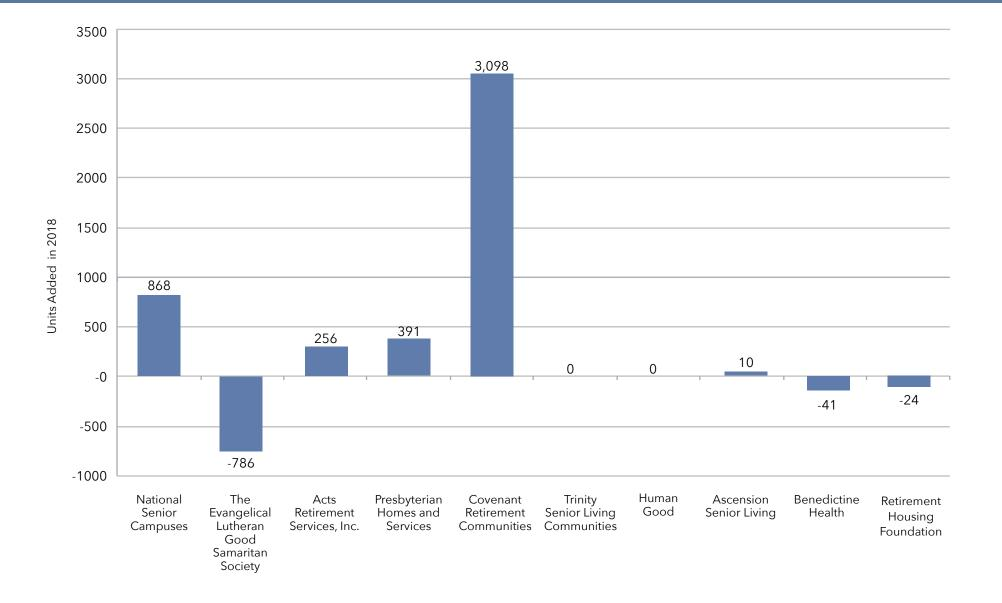




Growth and Change

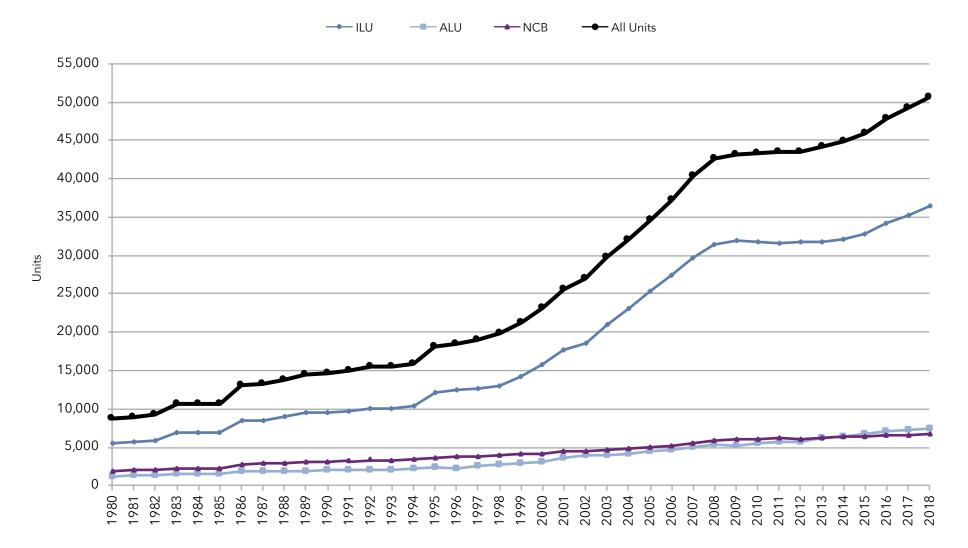
This section is focused on the ways the LZ 200 have grown and changed throughout their histories. The prior three year's Largest 10 providers included three new multi-sites: Benedictine Health, Ascension Senior Living, and Trinity Senior Living Communities. Due to incomplete data for these organizations to the new list, the historical pace of growth charts were excluded from this year's publication.

Growth: Growth of Largest 10 Systems



5-1

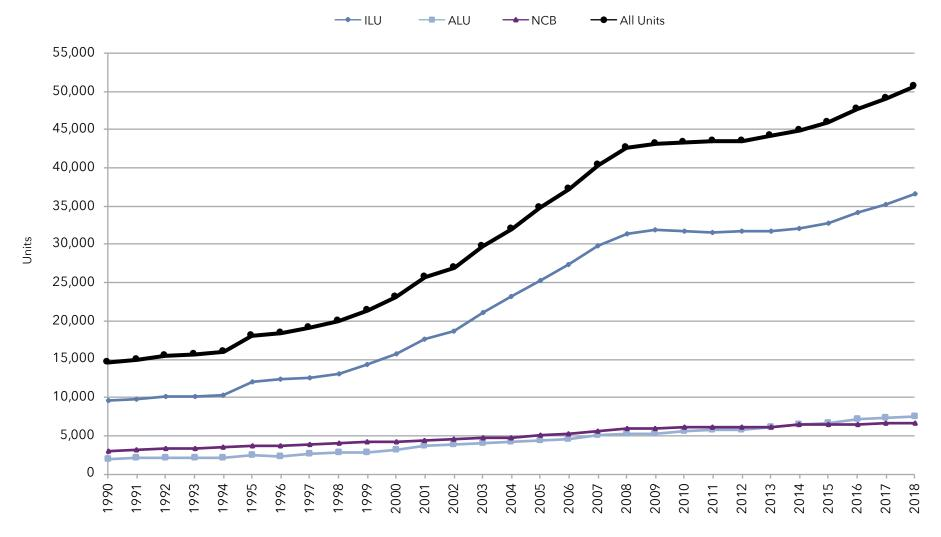
Growth: Growth of Largest 10 Systems, Combined Unit Mix From 1980 (Excludes Evangelical Lutheran Good Samaritan Society, Trinity Health Senior Communities, Ascension Senior Living, Benedictine Health System)



5-<u>1a</u>

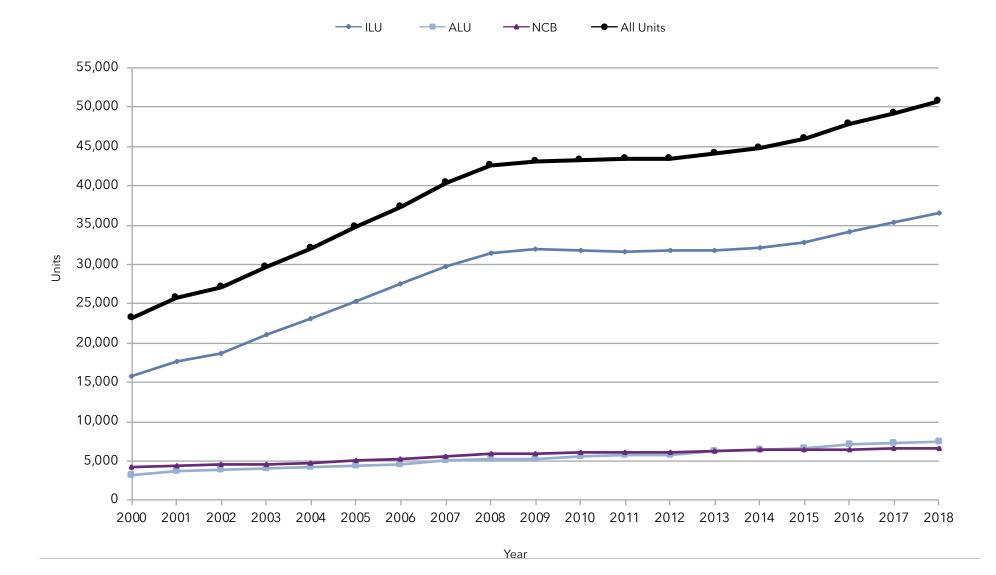
Growth: Growth of Largest 10 Systems, Combined Unit Mix From 1990 (Excludes Evangelical Lutheran Good Samaritan Society, Trinity Health Senior Communities, Ascension Senior Living, Benedictine Health System)

5-1b



Year

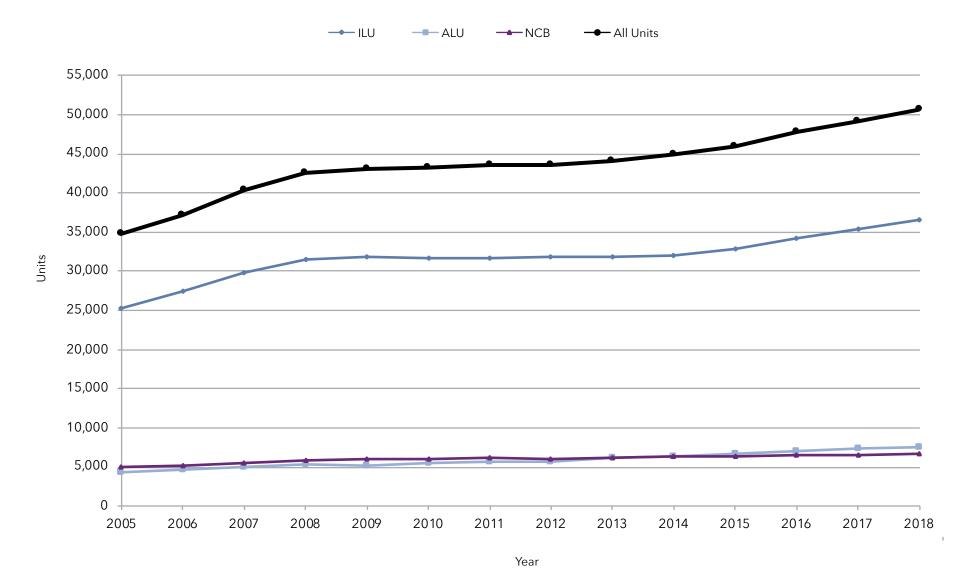
Growth: Growth of Largest 10 Systems, Combined Unit Mix From 2000 (Excludes Evangelical Lutheran Good Samaritan Society, Trinity Health Senior Communities, Ascension Senior Living, Benedictine Health System)



2019 LZ 200

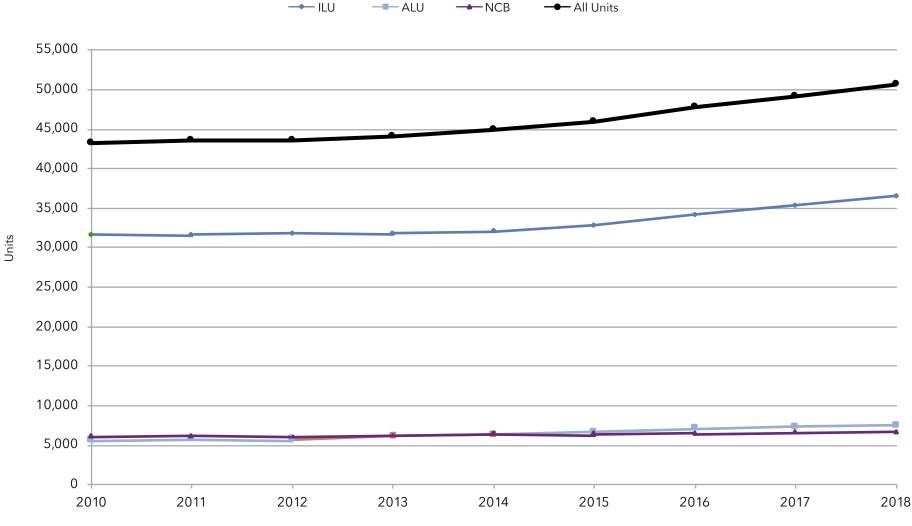
5-1c

Growth: Growth of Largest 10 Systems, Combined Unit Mix From 2005 (Excludes Evangelical Lutheran Good Samaritan Society, Trinity Health Senior Communities, Ascension Senior Living, Benedictine Health System)



5-1d

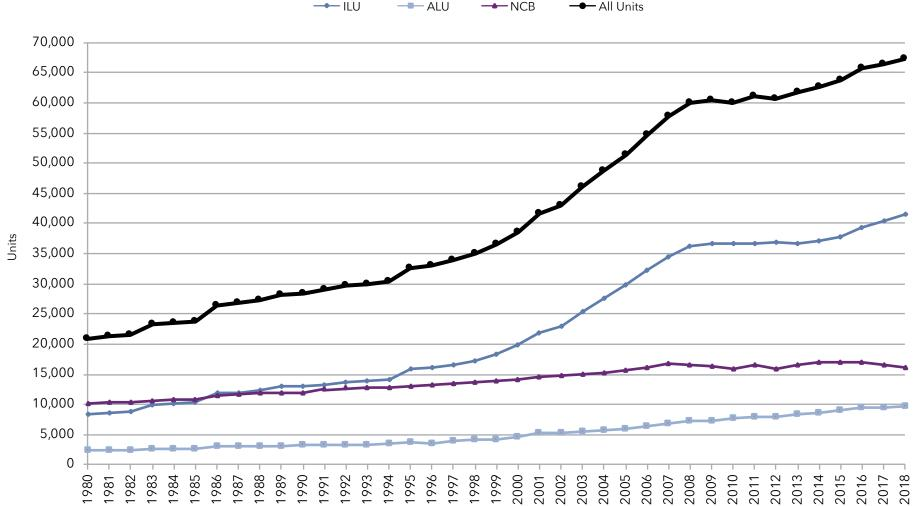
Growth: Growth of Largest 10 Systems, Combined Unit Mix From 2010 (Excludes Evangelical Lutheran Good Samaritan Society, Trinity Health Senior Communities, Ascension Senior Living, Benedictine Health System)



- All Units -----NCB

Year

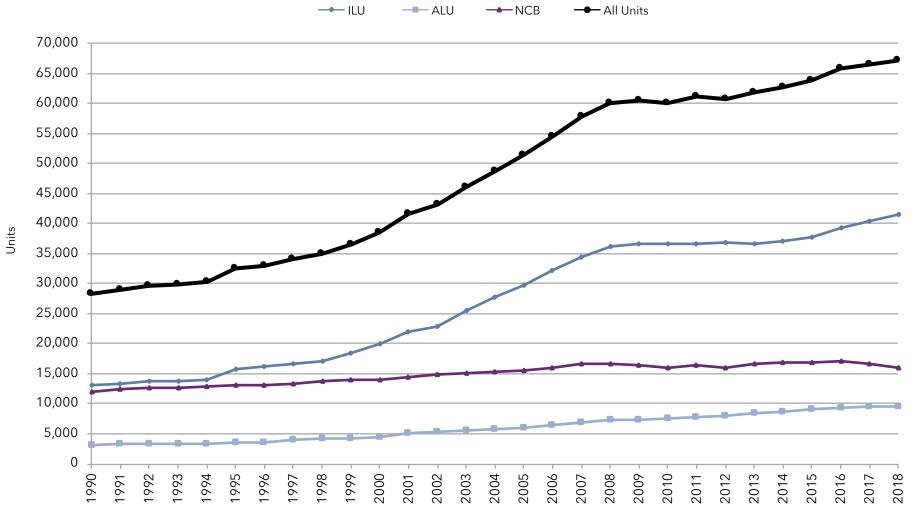
Growth: Growth of Largest 10 Systems, Combined Unit Mix From 1980 (Excludes Trinity Health Senior Communities, Ascension Senior Living, Benedictine Health System)



--- All Units

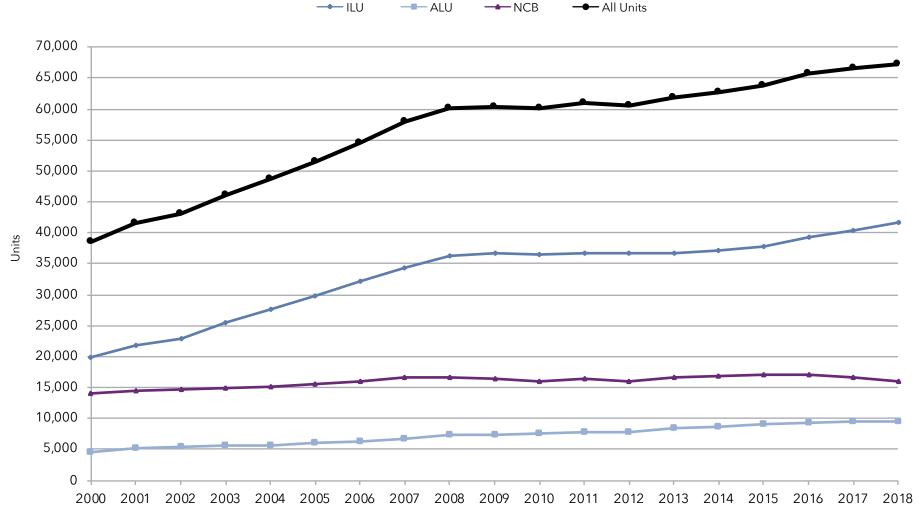
Year

Growth: Growth of Largest 10 Systems, Combined Unit Mix From 1990 (Excludes Trinity Health Senior Communities, Ascension Senior Living, Benedictine Health System)



5-2b

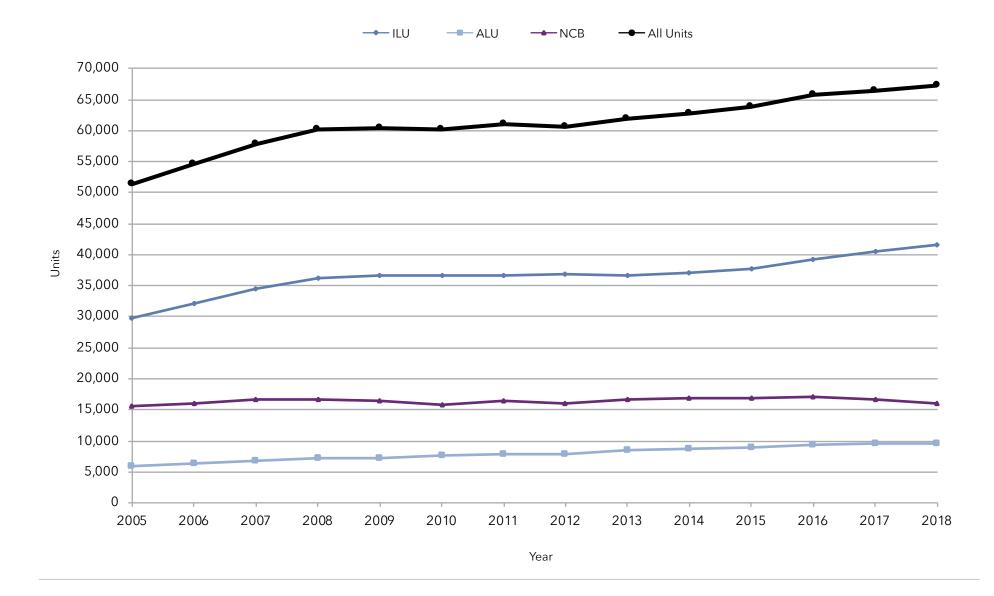
Growth: Growth of Largest 10 Systems, Combined Unit Mix From 2000 (Excludes Trinity Health Senior Communities, Ascension Senior Living, Benedictine Health System)



Year

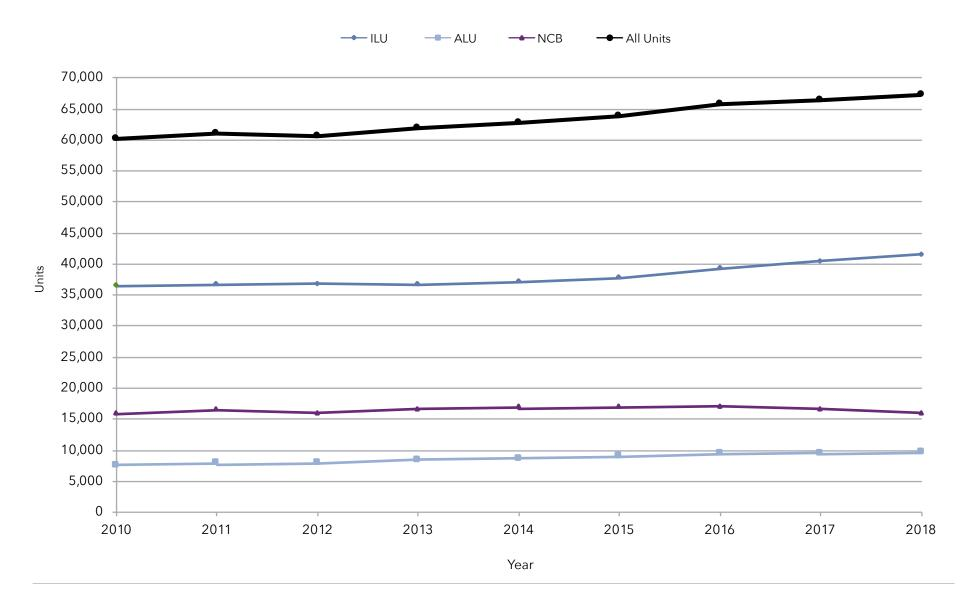
5-2c

Growth: Growth of Largest 10 Systems, Combined Unit Mix From 2005 (Excludes Trinity Health Senior Communities, Ascension Senior Living, Benedictine Health System)



5-2d

Growth: Growth of Largest 10 Systems, Combined Unit Mix From 2005 (Excludes Trinity Health Senior Communities, Ascension Senior Living, Benedictine Health System)

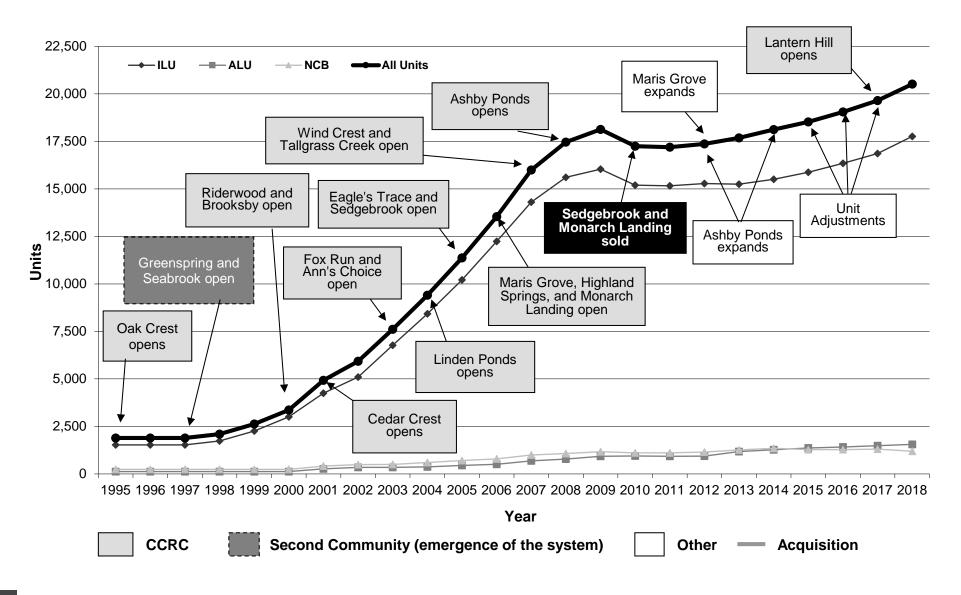


Pace of Growth: The Largest 25

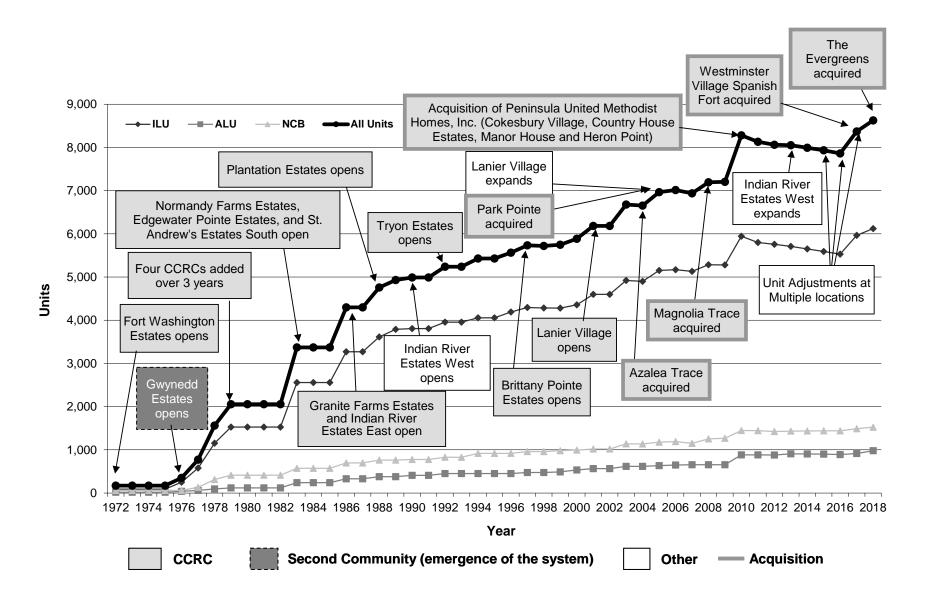
Pace of Growth charts (Charts 5-2a-t) trace the growth patterns of 20 of the 25 largest multi-sites in the LZ 200. Each significant point of growth in a multi-site's history is marked and explained on the chart. Five of the largest 25 organizations of the LZ 200 were excluded because of insufficient historical detail: The Evangelical Lutheran Good Samaritan Society (LZ 200 #2), Ascension Senior Living (LZ 200 #5), Trinity Health Senior Communities (LZ 200 #6), Benedictine Health (LZ 200 #9), and The Carmelite System (LZ 200 #19). The Pace of Growth charts show the different methods of change the systems are employing. Significant new community construction and expansions are noted, with the addition of the second community highlighted in a dashed box. Mergers and acquisitions (gray-framed box) and dispositions (bold black box) are also highlighted.

We encourage readers to study each of the Pace of Growth charts, comparing not only the differing pace by which these organizations have grown and changed, but the methods by which these changes have occurred.

Growth: Pace of Growth National Senior Campuses (MD)

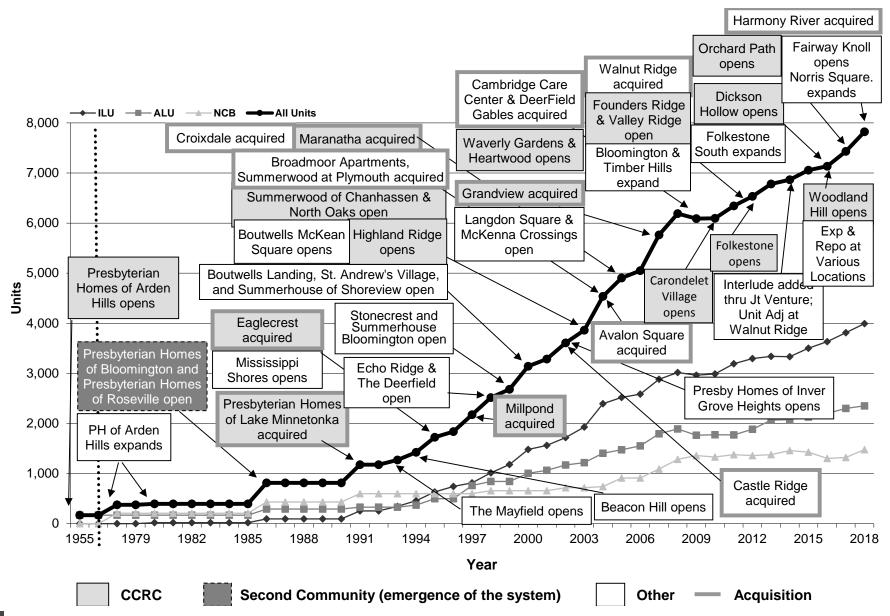


Growth: Pace of Growth ACTS Retirement-Life Communities (PA)

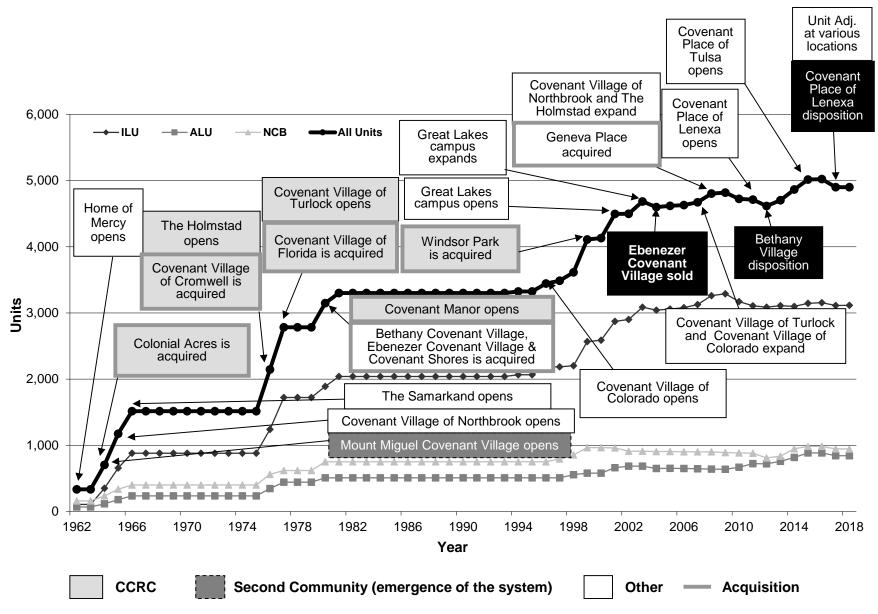


5-2b

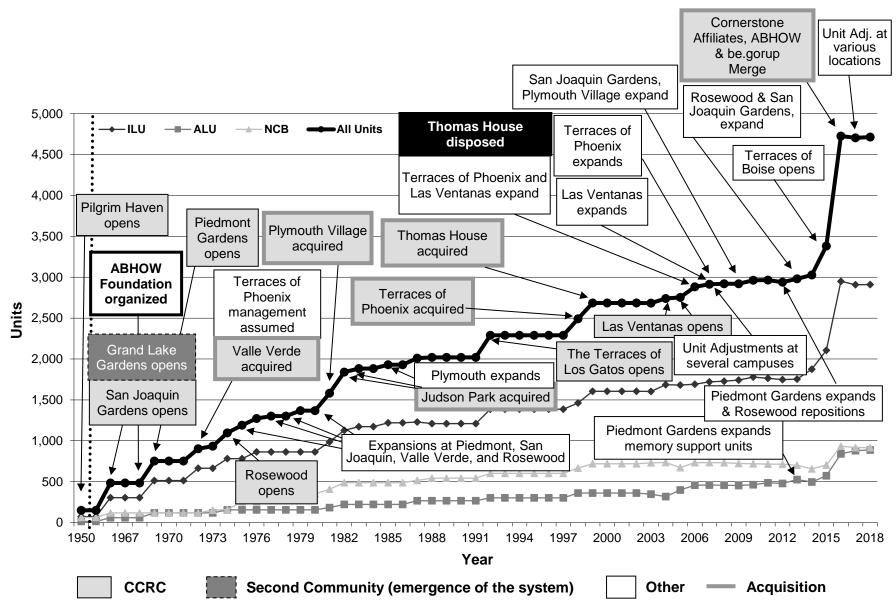
Growth: Pace of Growth Presbyterian Homes and Services (MN)



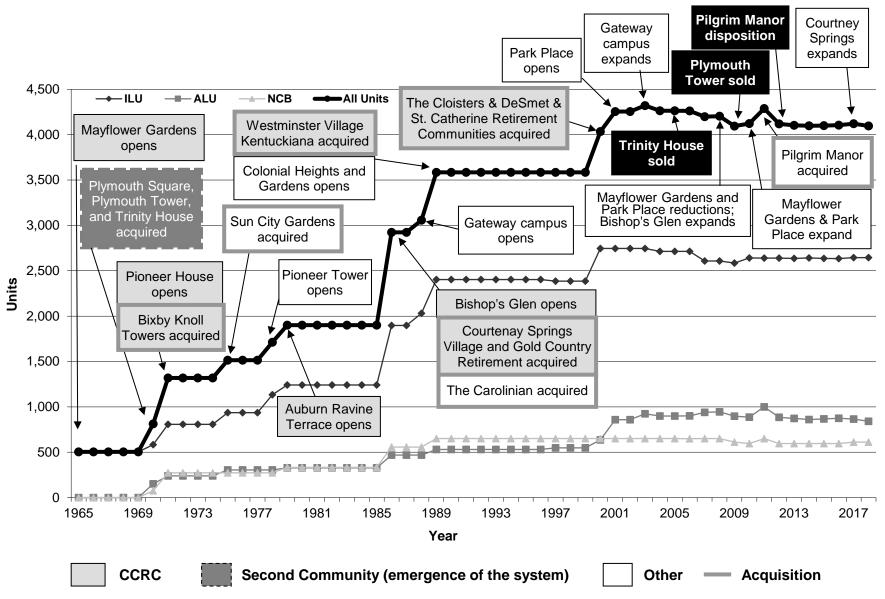
Growth: Pace of Growth Covenant Living Communities & Services (IL)



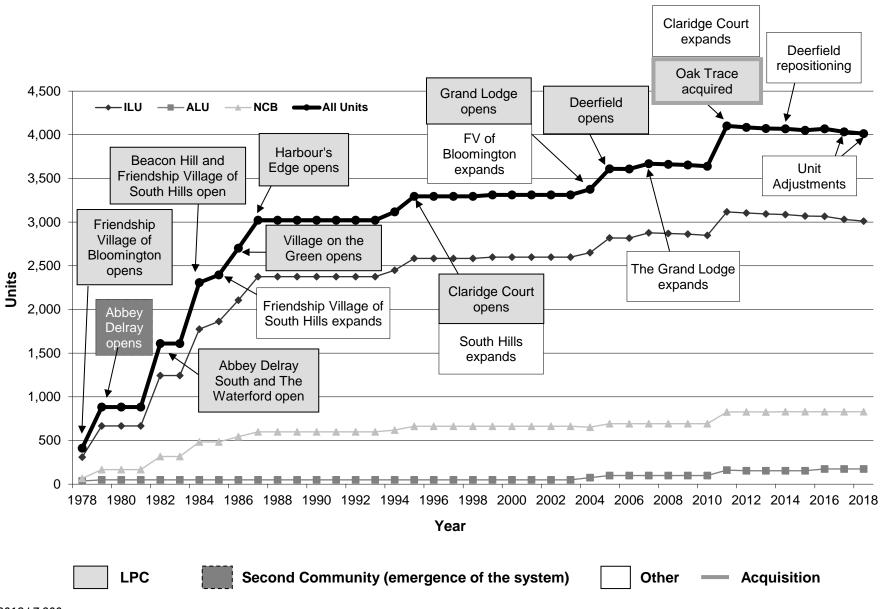
Growth: Pace of Growth HumanGood (CA)



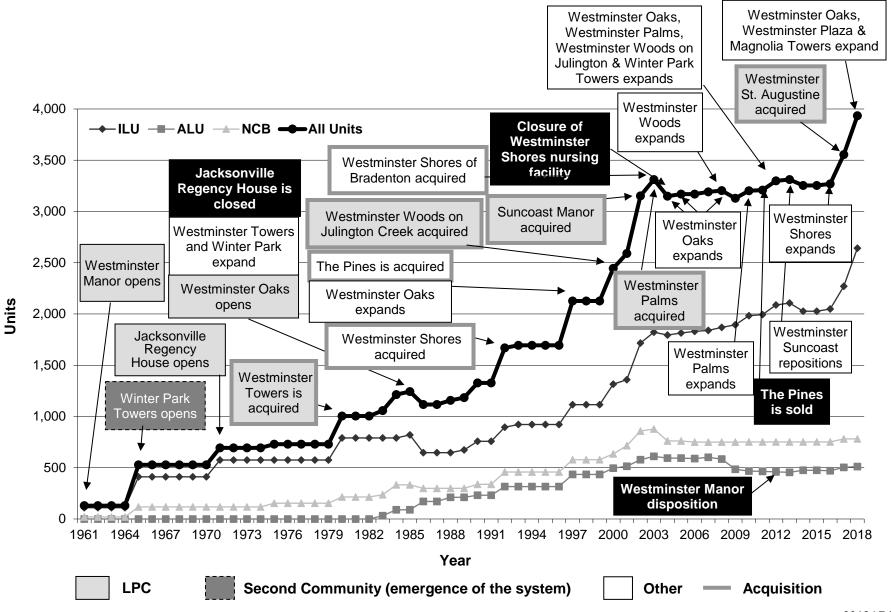
Growth: Pace of Growth Retirement Housing Foundation (CA)



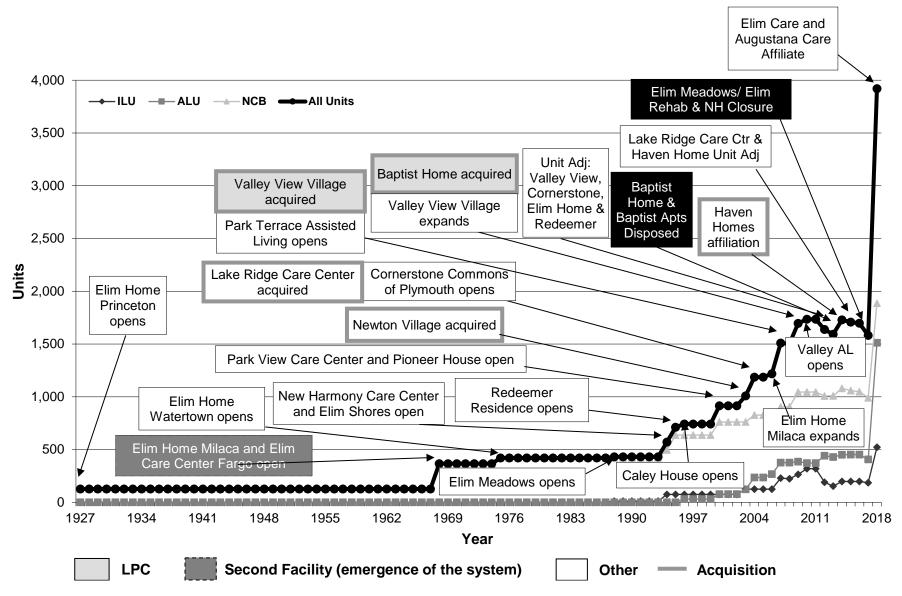
Growth: Pace of Growth Lifespace Communities, Inc. (IA)



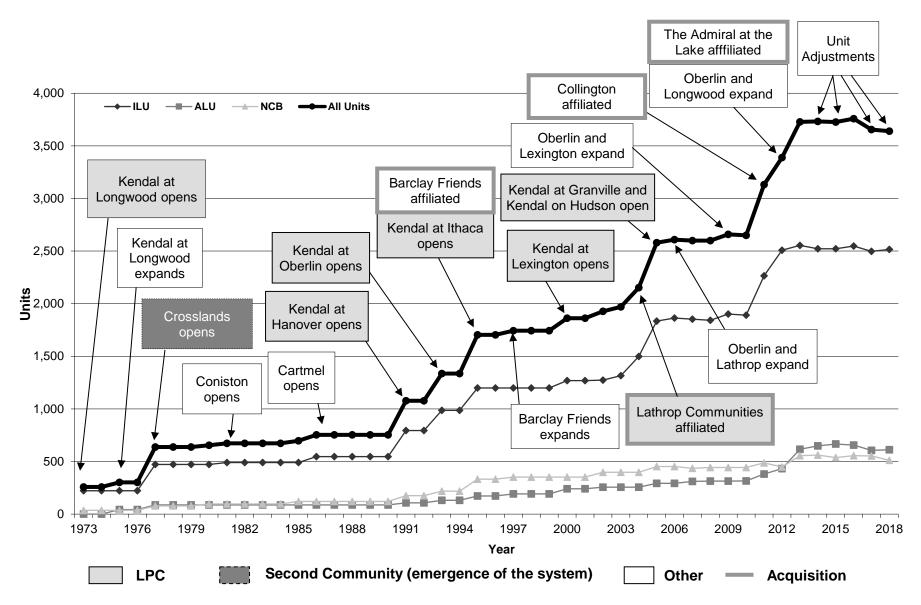
Growth: Pace of Growth Westminster Communities of Florida (FL)



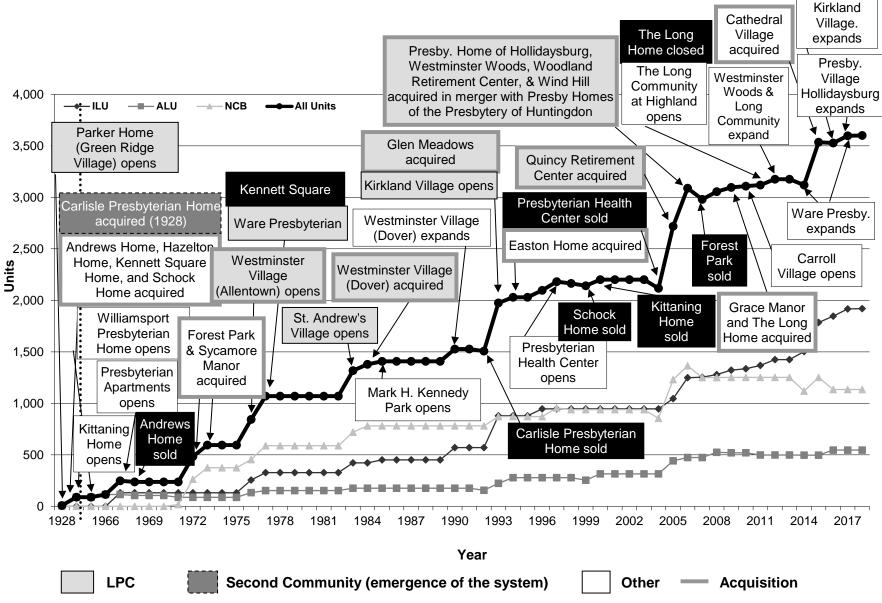
Growth: Pace of Growth Cassia fka Augustana Care/Elim Care (MN)



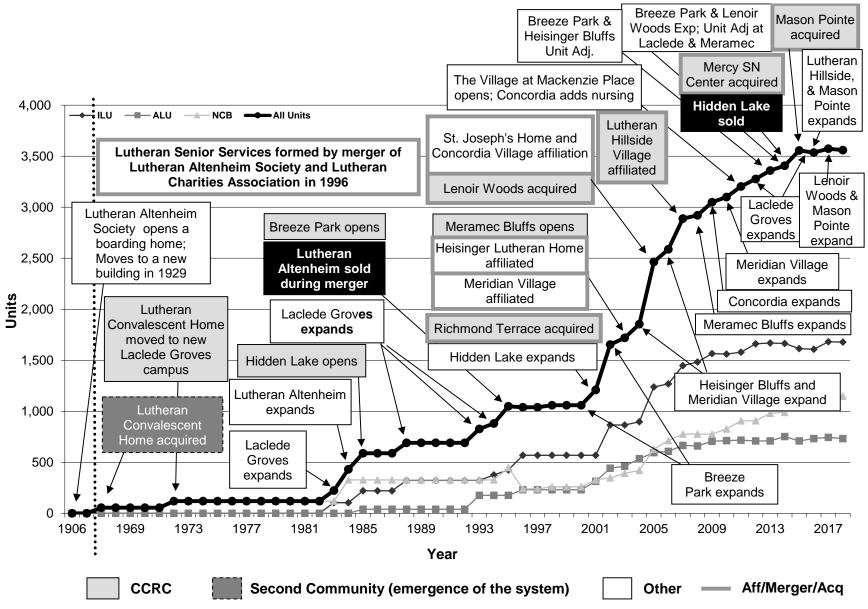
Growth: Pace of Growth The Kendal Corporation (PA)



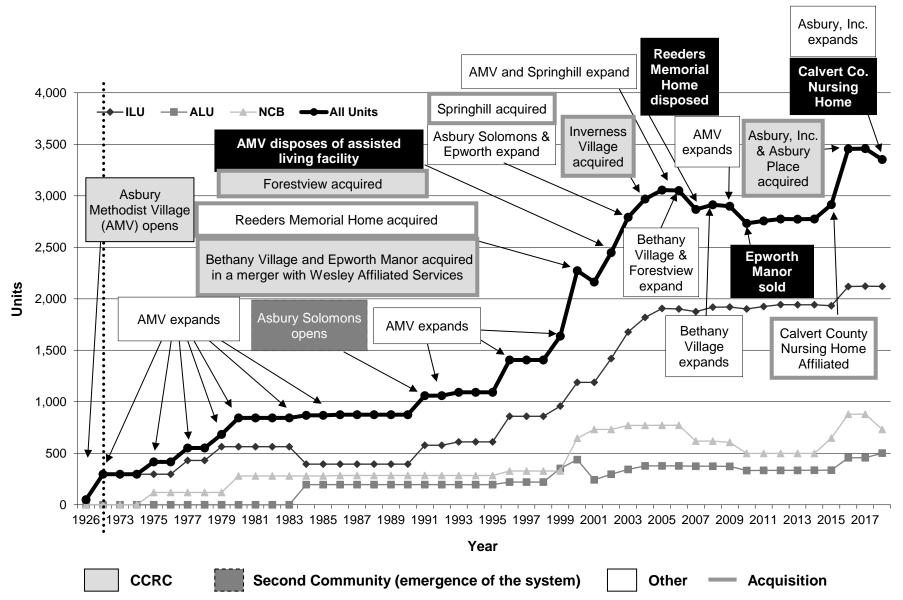
Growth: Pace of Growth Presbyterian Senior Living (PA)



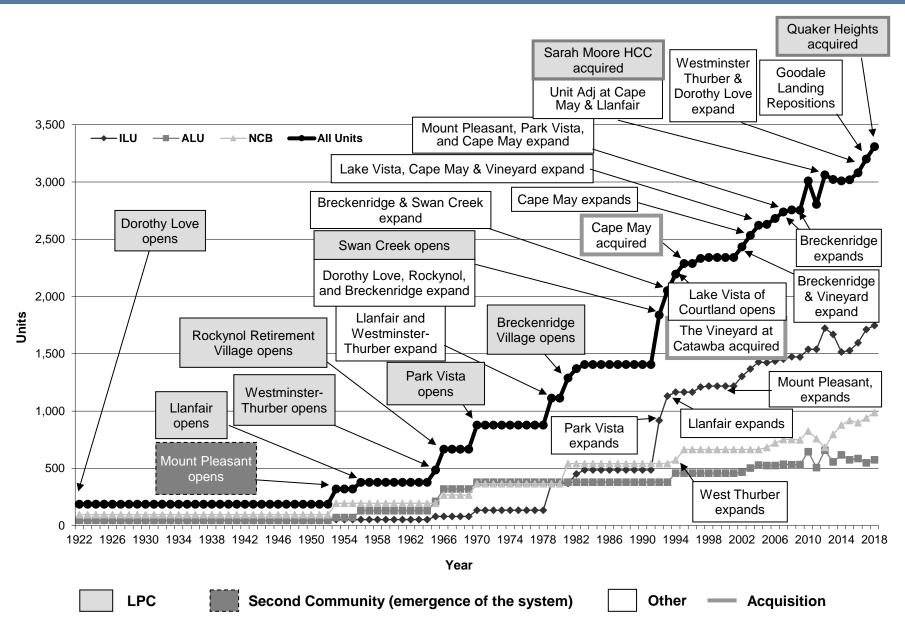
Growth: Pace of Growth Lutheran Senior Services (MO)



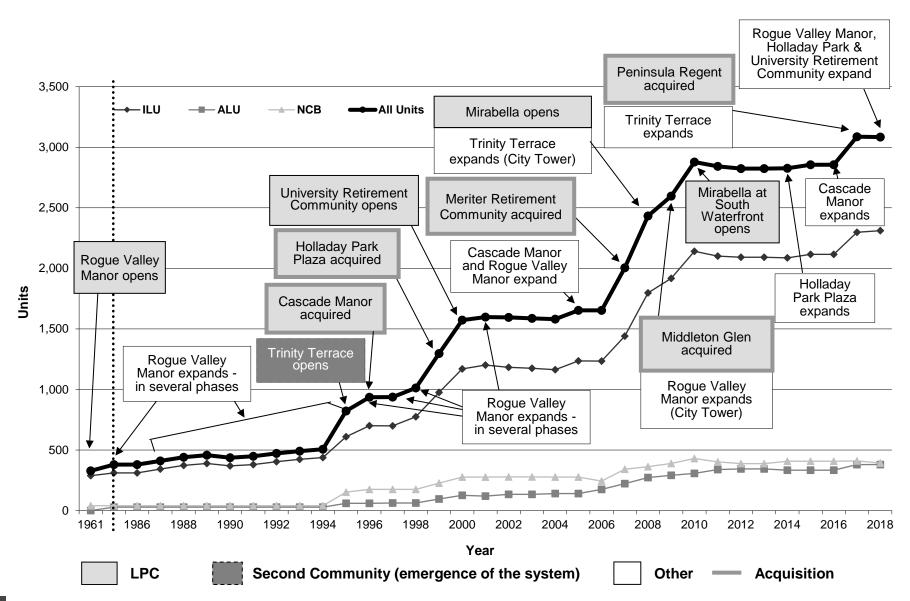
Growth: Pace of Growth Asbury Communities (MD)



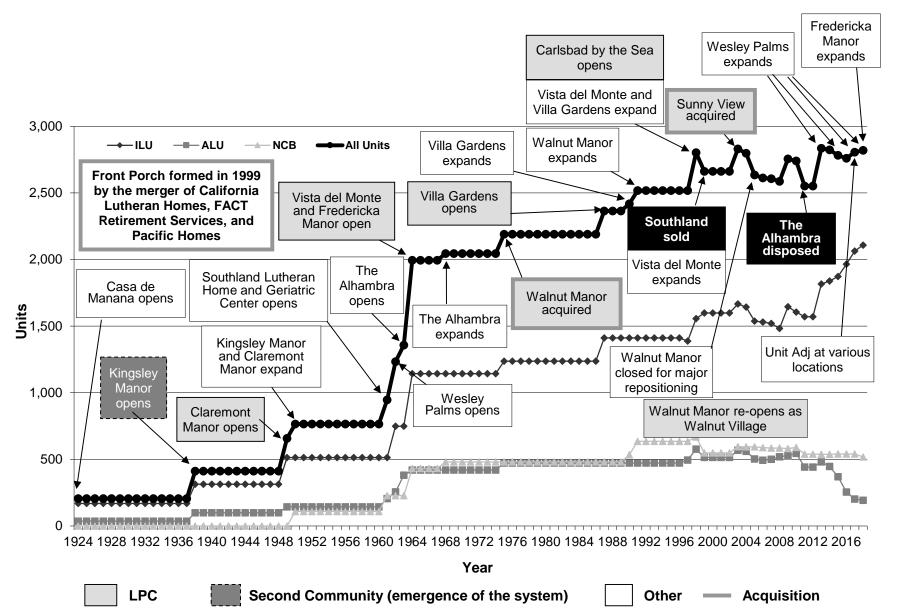
Growth: Pace of Growth <u>Ohio Living (</u>OH)



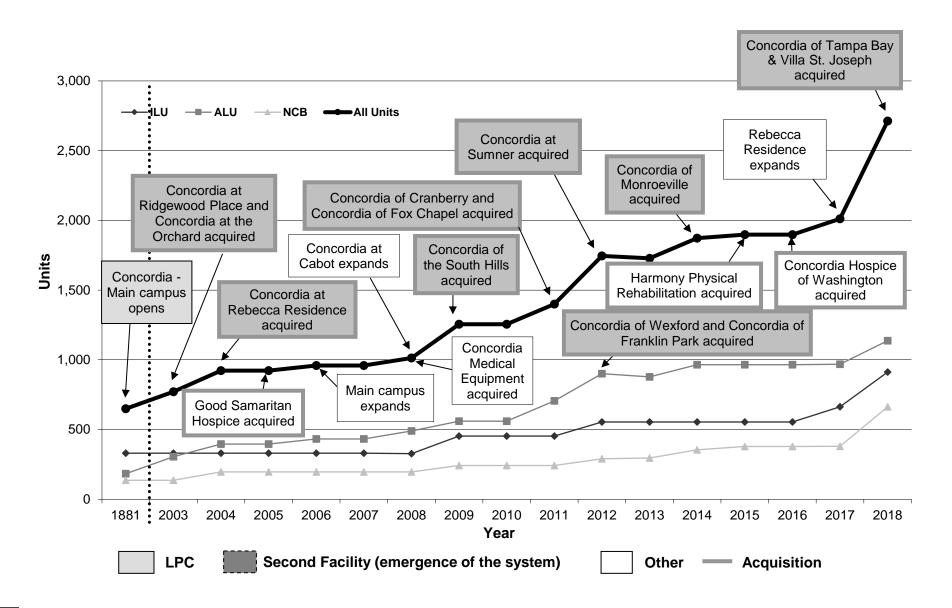
Growth: Pace of Growth Pacific Retirement Services (OR)



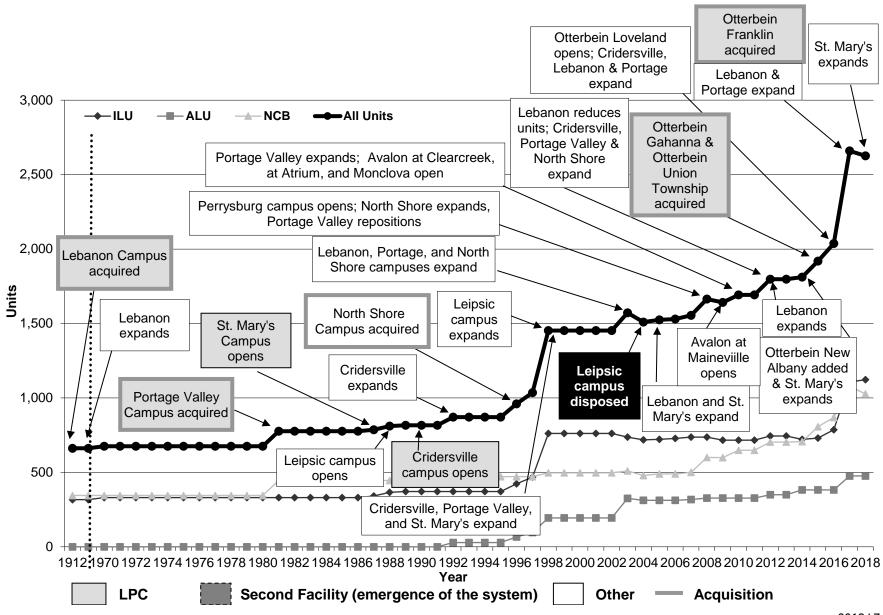
Growth: Pace of Growth Front Porch Communities and Services (CA)



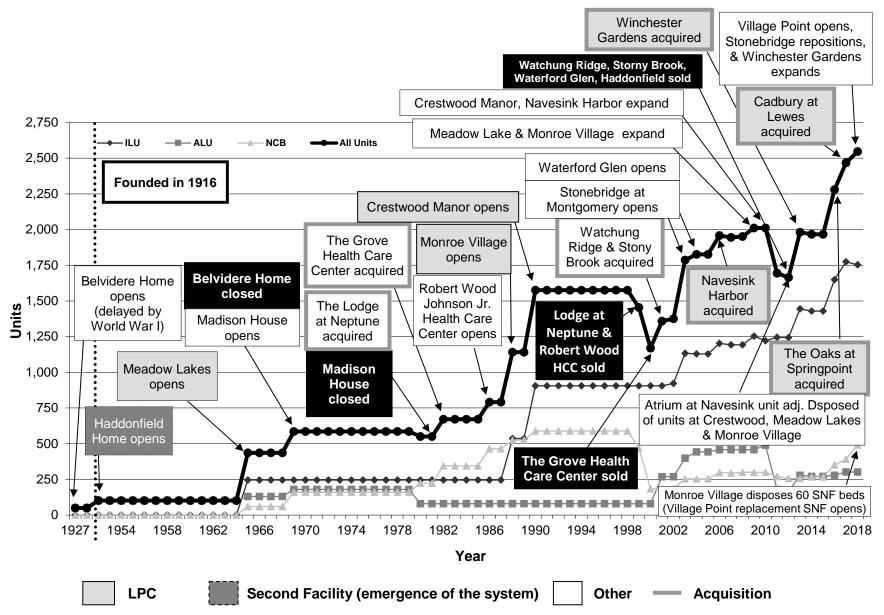
Growth: Pace of Growth Concordia Lutheran Ministries (PA)



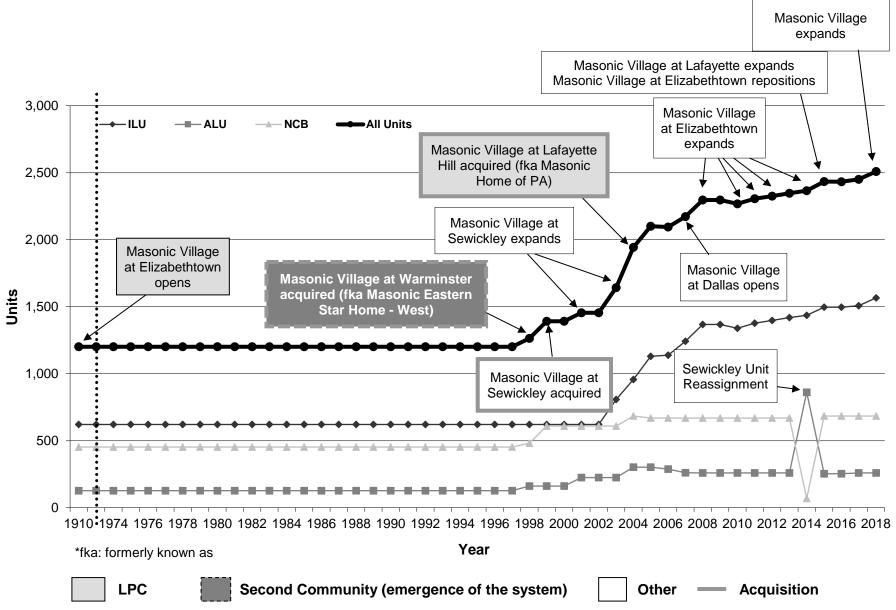
Growth: Pace of Growth Otterbein SeniorLife (OH)



Growth: Pace of Growth *Springpoint (NJ)*



Growth: Pace of Growth Masonic Villages of the Grand Lodge (PA)



Growth: Aggregate Growth

Aggregate Growth

Section 5-3 of the report details the pace of growth among the LZ 200 organizations in terms of average annual growth and aggregate growth. These tables list the organizations within the LZ 200 that have increased in size the fastest between 2017 and 2018, 2000 and 2018, and 1990 and 2018 (Charts 5-3a-c).

Average annual growth is calculated through a geometric mean calculation that captures the time factor in growth. For example, an organization may have taken 50 years to double in size, but then it may have doubled again in a five-year period. These changes in growth rates are not uncommon and may be the result of a combination of a new management team with a new focus or an existing team's shift in focus and a decision to accelerate.

Growth: Aggregate Growth Organizations by Aggregate Growth, by Period

| 2019 Rank | System Name | State | Growth* | | | |
|--------------|-------------------------------------|-------|-------------------------|------------------------------|----------------|------------------------------|
| | | | Aggregate Growth (%) | Average Annual Growth (%) | Units Added | Total Units (as of 12/31/18) |
| Growth in | n 2018 (n=200) | | | | | |
| 131 | Brazos Presbyterian Homes | ТХ | 46.59% | 87.22% | 348 | 747 |
| 5 | Ascension Senior Living | MO | 40.12% | 67.00% | 3,098 | 7,722 |
| 101 | Masonic Homes of Kentucky | KY | 25.92% | 34.99% | 232 | 895 |
| 22 | Concordia Lutheran Ministries | PA | 25.85% | 34.86% | 701 | 2,712 |
| 95 | Wesley fka Wesley Homes | WA | 23.98% | 31.54% | 223 | 930 |
| Growth fi | rom 2000 to 2018 (n=111) | | | | | |
| 1 | National Senior Campuses | MD | 681.75% | 18.69% | 17,889 | 20,513 |
| 154 | Smith Senior Living | IL | 565.22% | 17.11% | 520 | 612 |
| 38 | Transforming Age | WA | 400.55% | 14.36% | 1,454 | 1,817 |
| 40 | Loretto | NY | 345.50% | 13.26% | 1,306 | 1,684 |
| 59 | SantaFe Senior Living | FL | 342.71% | 13.20% | 1,011 | 1,306 |
| Growth fi | rom 1990 to 2018 (n=122) | | | | | |
| 40 | Loretto | NY | 879.07% | 10.93% | 1,512 | 1,684 |
| 102 | Givens Estates Retirement Community | NC | 871.74% | 10.89% | 802 | 894 |
| 4 | Presbyterian Homes and Services | MN | 860.00% | 10.83% | 7,009 | 7,824 |
| 82 | Elant | NY | 729.17% | 10.09% | 875 | 995 |
| 154 | Smith Senior Living | IL | 716.00% | 10.01% | 537 | 612 |

* Aggregate Growth was calculated by dividing the units added over the time period by the original number of units at the beginning of the time period for each organization. Average Annual Growth was calculated by finding the geometric mean over the period (1, 13, or 23 years).

Note that some systems were founded after the beginning of the time period so they had zero units at the start of the period. Aggregate and Annual Growth rates can not be calculated in these instances.

Growth: Aggregate Growth Organizations by Growth in Units, by Period

| | | | Growth* | | | |
|---------------|---|-------|----------------|------------------------------|---------------------------------|--|
| 2019 Rank | System Name | State | Units Added | Average Annual Growth (%) | Total Units (as of 12/31/18) | |
| Growth in 201 | 8 (n=200) | | | | | |
| 5 | Ascension Senior Living | МО | 3,098 | 40.12% | 7,722 | |
| 6 | Trinity Health Senior Communities | MI | 1,499 | 23.51% | 6,377 | |
| 1 | National Senior Campuses | MD | 868 | 4.23% | 20,513 | |
| 22 | Concordia Lutheran Ministries | PA | 701 | 25.85% | 2,712 | |
| 4 | Presbyterian Homes and Services | MN | 391 | 5.00% | 7,824 | |
| Growth from 2 | 000 to 2018 (n=179) | | | | | |
| 1 | National Senior Campuses | MD | 17,889 | 681.75% | 20,513 | |
| 2 | The Evangelical Lutheran Good Samaritan Society | SD | 5,750 | 53.21% | 16,557 | |
| 4 | Presbyterian Homes and Services | MN | 5,143 | 191.83% | 7,824 | |
| 3 | Acts Retirement-Life Communities | PA | 2,877 | 50.04% | 8,626 | |
| 16 | Lutheran Senior Services | МО | 2,500 | 235.85% | 3,560 | |
| Growth from 1 | 990 to 2018 (n=194) | | | | | |
| 1 | National Senior Campuses | MD | n/a** | n/a** | 20,513 | |
| 4 | Presbyterian Homes and Services | MN | 7,009 | 860.00% | 7,824 | |
| 2 | The Evangelical Lutheran Good Samaritan Society | SD | 6,772 | 69.21% | 16,557 | |
| 3 | Acts Retirement-Life Communities | PA | 3,695 | 74.93% | 8,626 | |
| 14 | The Kendal Corporation | PA | 2,887 | 383.40% | 3,640 | |

* Aggregate Growth was calculated by dividing the units added over the time period by the original number of units at the beginning of the time period for each organization. Average Annual Growth was calculated by finding the geometric mean over the period (1, 13, or 23 years).

**Note that some systems were founded after the beginning of the time period so they had zero units at the start of the period. Aggregate and Annual Growth rates can not be calculated in these instances.

Growth: Aggregate Growth Organizations by Aggregate Growth for the Largest Systems (Over 2,000 Units)

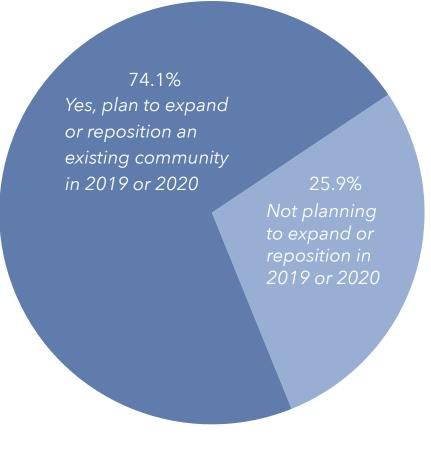
| | System Name | State | Growth* | | | |
|---------------|------------------------------------|-------|-------------------------|------------------------------|----------------|------------------------------------|
| 2019 Rank | | | Aggregate Growth (%) | Average Annual Growth (%) | Units Added | Total Units (as of 12/31/18) |
| Growth in 201 | 8 (n=21) | | | | | |
| 5 | Ascension Senior Living | МО | 40.12% | 67.00% | 3,098 | 7,722 |
| 22 | Concordia Lutheran Ministries | PA | 25.85% | 34.86% | 701 | 2,712 |
| 6 | Trinity Senior Living | MI | 23.51% | 30.73% | 1,499 | 6,377 |
| 28 | Christian Care | AZ | 13.76% | 15.95% | 330 | 2,399 |
| 12 | Westminster Communities of Florida | FL | 9.63% | 10.66% | 379 | 3,934 |
| Growth from 2 | 2000 to 2018 (n=31) | | | | | |
| 1 | National Senior Campuses | MD | 681.75% | 18.69% | 17,889 | 20,513 |
| 22 | Concordia Lutheran Ministries | PA | 317.87% | 12.66% | 2,063 | 2,712 |
| 28 | Christian Care | AZ | 299.17% | 12.23% | 1,798 | 2,399 |
| 16 | Lutheran Senior Services | МО | 235.85% | 10.62% | 2,500 | 3,560 |
| 33 | Ecumen | MN | 218.58% | 10.14% | 1,447 | 2,109 |
| Growth from ' | 1990 to 2018 (n=33) | | | | | |
| 1 | National Senior Campuses | MD | n/a** | n/a** | 20,513 | 20,513 |
| 4 | Presbyterian Homes and Services | MN | 860.00% | 10.83% | 7,009 | 7,824 |
| 28 | Christian Care | AZ | 638.15% | 9.51% | 2,074 | 2,399 |
| 20 | Pacific Retirement Services | OR | 574.84% | 9.07% | 2,627 | 3,084 |
| 16 | Lutheran Senior Services | МО | 415.20% | 7.74% | 2,869 | 3,560 |

* Aggregate Growth was calculated by dividing the units added over the time period by the original number of units at the beginning of the time period for each organization. Average Annual Growth was calculated by finding the geometric mean over the period (1, 13, or 23 years).

**Note that some systems were founded after the beginning of the time period so they had zero units at the start of the period. Aggregate and Annual Growth rates can not be calculated in these instances.

5-3c

Growth: Future Growth Plans Percentage Planning to Expand or Reposition in Next Two Years



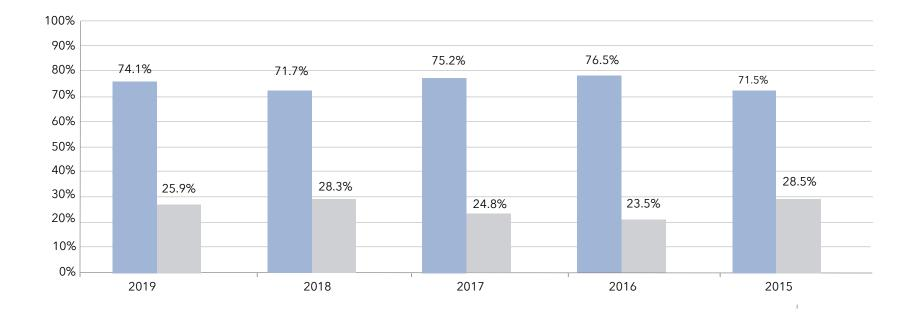
Future Growth Plans

Arguably, much information can be gathered about potential future growth, whether it would be in the form of bricks-andmortar or expanding home and community-based services. For purposes of the LZ 200, feedback is gathered on the intent to grow through affiliation, new campus development, or expansion in the next two years. Roughly 74% of the LZ 200 reported intentions to expand or reposition an existing campus in 2019 or 2020. Approximately 38% reported that they intend to grow via the construction of new communities or from affiliation. Another 28% responded "maybe" to this growth in 2019 or 2020.

n = 166

Growth: Future Growth Plans

Percentage Planned Expansions or Repositions Since 2015





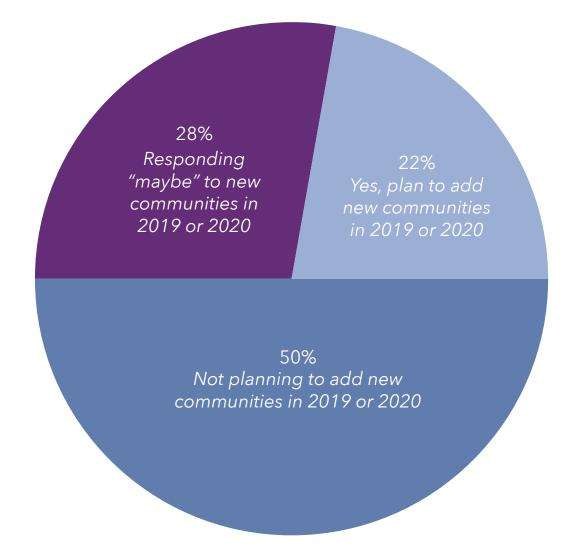
Yes, plan to expand or reposition an existing community

Not planning to expand or reposition

n = 166

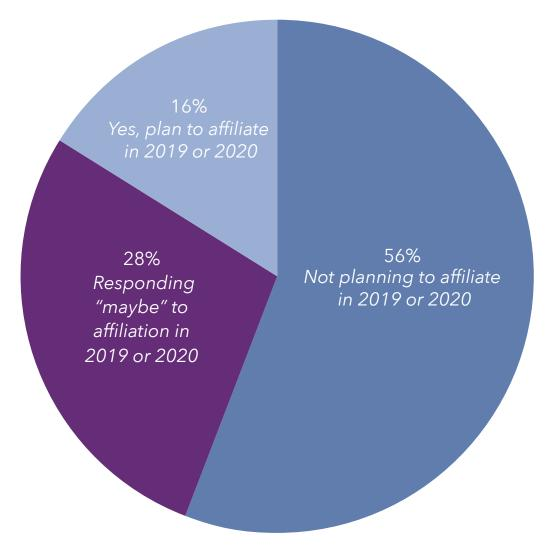
Growth: Future Growth Plans

Percentage Planning to Add A New Community Through Development or Affiliation



5-5a

Growth: Future Growth Plans Percentage Planning to Grow Through Affiliation



5-5b

Type of Growth: Expansion, New Communities, Merger/Acquisition/Affiliation, Disposition

Charts 5-6a-c and 5-7a-j describe how the largest 10, largest 25, largest 50, largest 100, largest 150 and all 200 multi-site organizations have grown through expanding existing campuses, construction of new communities or merger/acquisition/affiliation and/or disposition.

Properties have been classified according to the following definitions:

Expansion: The addition of new units to an existing community. Note: if a new community is added to an existing campus, this is also considered an expansion.

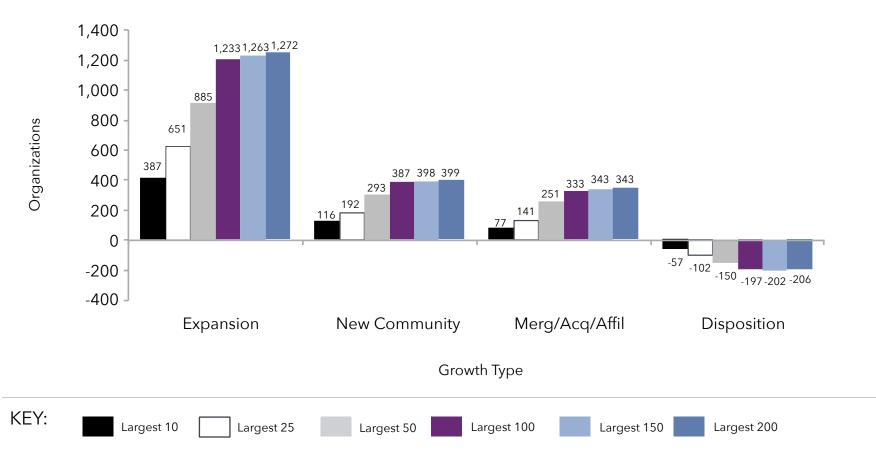
New Community: Growth by the addition of units through construction at a new location.

Merger/Acquisition/Affiliation: Growth of a multi-site organization by the addition of units through merger, acquisition or affiliation.

Type of Growth: Expansion, New Communities, Merger/Acquisition/Affiliation, Disposition (Continued) The charts at 5-6a-c analyze how communities have changed through the above-described venues over a 10, 20, and greater than 30-year period (1980-2018). More than 1,272 communities have been added from campus expansion since 1980 (Chart 5-8a). Dispositions have also increased dramatically. Of the 206 community dispositions that occurred from 1980-2018 among the LZ 200 (Chart 5-6a), roughly 197 of these dispositions occurred in approximately the last decade (Chart 5-6c). The most common dispositions in recent years have been free-standing nursing homes or assisted living and financially distressed Life Plan Communities.

Charts 5-7a-j are used to present incremental growth by five-year period and cumulative growth by five-year period for each of the LZ 200 groupings (largest 10, largest 25, largest 50, largest 100, largest 150, and largest 200). The second of each pair of charts shows the incremental change of the multi-sites, that is, how many existing properties have experienced expansion; how many properties have been added through new community construction or through merger, acquisition and/or affiliation; and how many properties have been lost through disposition each year. For the incremental growth charts, the final five-year period is provided with the current year shown alone. The cumulative growth charts provide the number of properties added or lost through each of these methods through the period shown.

Growth: Type of Growth by Organizations Number of Organizations Changing, by Growth Type, 1980 through 2018



Note: Expansion to LZ 150 begins with data in year 2013 and Expansion to LZ 200 begins with data in year 2017.

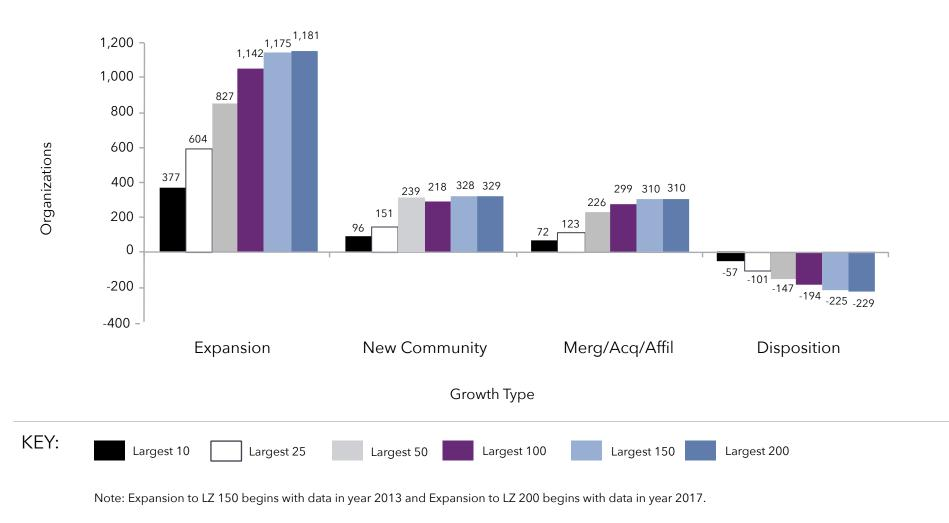
Expansion: The addition of new units to an existing community. Note: If a new community is added to an existing campus, this is also considered an expansion.

New Community: Growth by the addition of units through construction of a new location.

Merger/Aquisition/Affiliation: Growth of a multi-site organization by the addition of units through merger, aquisition or affiliation.

Growth: Type of Growth by Organizations

Number of Organizations Changing, by Growth Type, 1990 through 2018

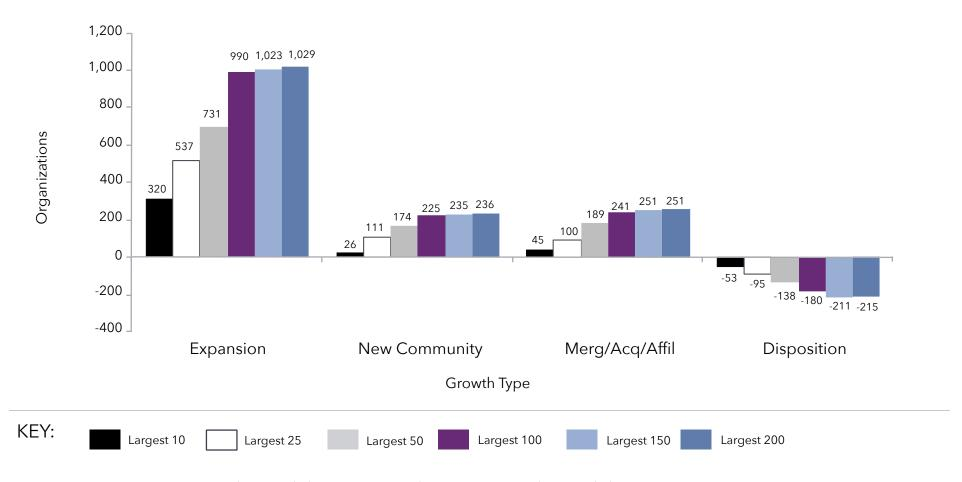


Expansion: The addition of new units to an existing community. Note: If a new community is added to an existing campus, this is also considered an expansion.

New Community: Growth by the addition of units through construction of a new location.

Merger/Aquisition/Affiliation: Growth of a multi-site organization by the addition of units through merger, aquisition or affiliation.

Growth: Type of Growth by Organizations Number of Organizations Changing, by Growth Type, 2000 through 2018



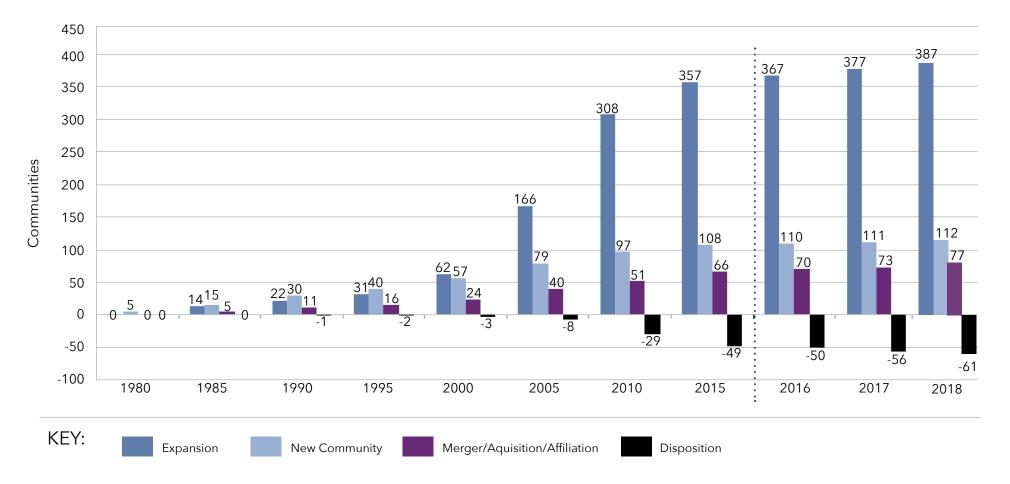
Note: Expansion to LZ 150 begins with data in year 2013 and Expansion to LZ 200 begins with data in year 2017.

Expansion: The addition of new units to an existing community. Note: If a new community is added to an existing campus, this is also considered an expansion.

New Community: Growth by the addition of units through construction of a new location.

Merger/Aquisition/Affiliation: Growth of a multi-site organization by the addition of units through merger, aquisition or affiliation.

Growth: Type of Growth by Communities *Cumulative Growth of Largest 10 Systems*



Note: Expansion to LZ 150 begins with data in year 2013 and Expansion to LZ 200 begins with data in year 2017.

Expansion: The addition of new units to an existing community. Note: If a new community is added to an existing campus, this is also considered an expansion.

New Community: Growth by the addition of units through construction of a new location.

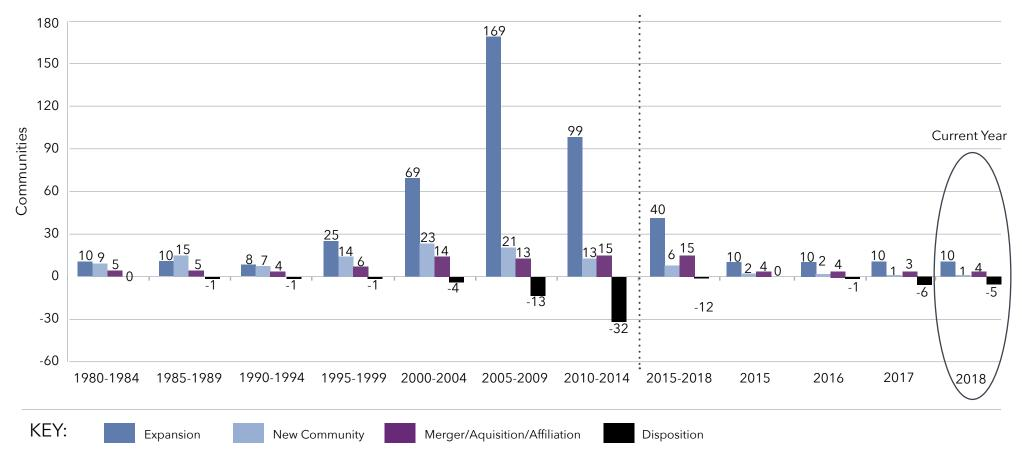
Merger/Aquisition/Affiliation: Growth of a multi-site organization by the addition of units through merger, aquisition or affiliation.

Disposition: The sale or closure of a community.

Cumulative totals are as of 1/1 of that year.

5-7a

Growth: Type of Growth by Communities Incremental Growth of Largest 10 Systems



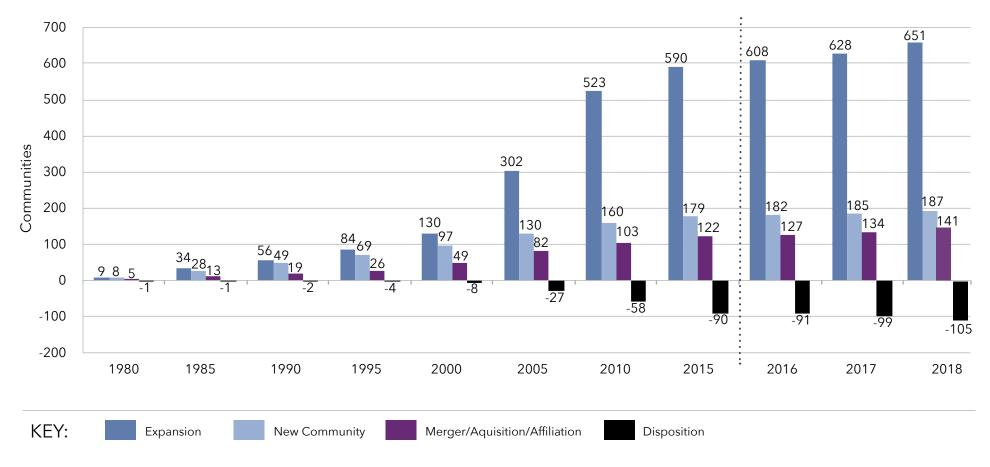
Note: Expansion to LZ 150 begins with data in year 2013 and Expansion to LZ 200 begins with data in year 2017.

Expansion: The addition of new units to an existing community. Note: If a new community is added to an existing campus, this is also considered an expansion.

New Community: Growth by the addition of units through construction of a new location.

Merger/Aquisition/Affiliation: Growth of a multi-site organization by the addition of units through merger, aquisition or affiliation.

Growth: Type of Growth by Communities *Cumulative Growth of Largest 25 Systems*



Note: Expansion to LZ 150 begins with data in year 2013 and Expansion to LZ 200 begins with data in year 2017.

Expansion: The addition of new units to an existing community. Note: If a new community is added to an existing campus, this is also considered an expansion.

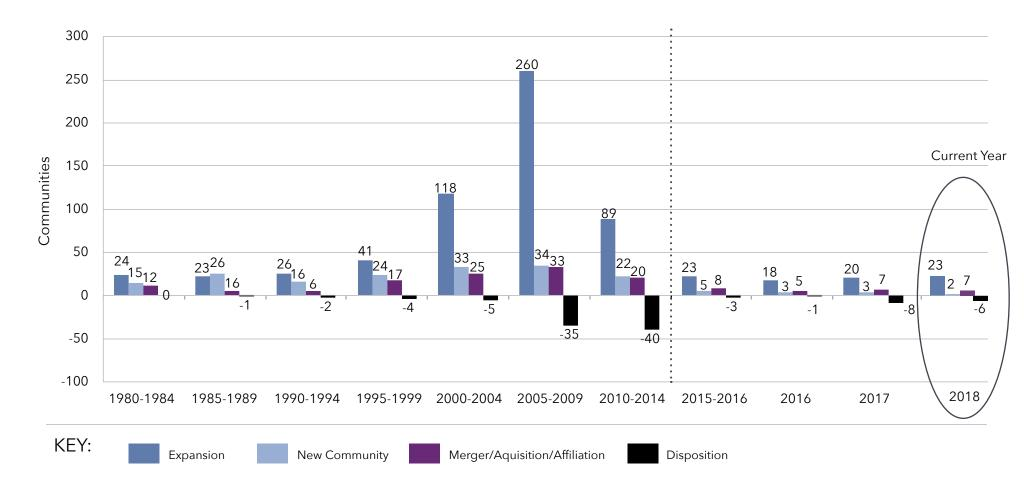
New Community: Growth by the addition of units through construction of a new location.

Merger/Aquisition/Affiliation: Growth of a multi-site organization by the addition of units through merger, aquisition or affiliation.

Disposition: The sale or closure of a community.

5-7c

Growth: Type of Growth by Communities Incremental Growth of Largest 25 Systems



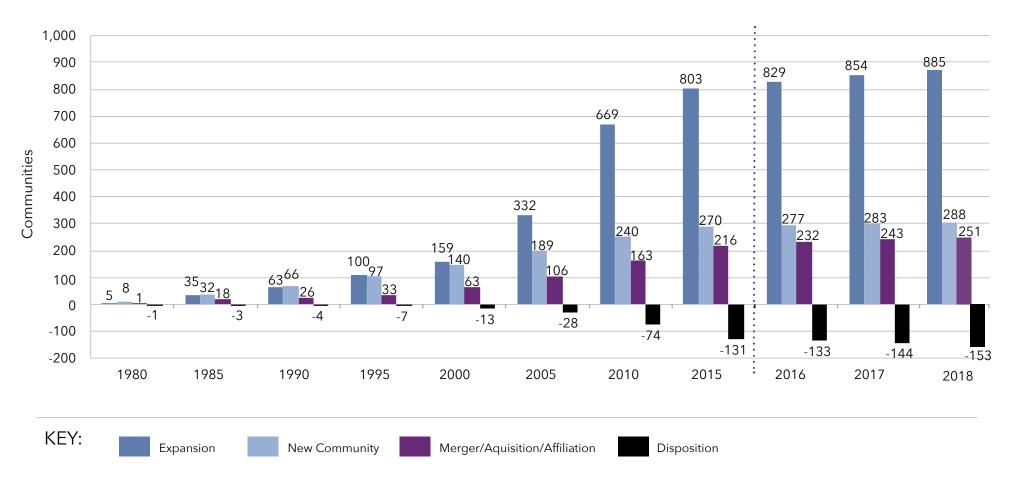
Note: Expansion to LZ 150 begins with data in year 2013 and Expansion to LZ 200 begins with data in year 2017.

Expansion: The addition of new units to an existing community. Note: If a new community is added to an existing campus, this is also considered an expansion.

New Community: Growth by the addition of units through construction of a new location.

Merger/Aquisition/Affiliation: Growth of a multi-site organization by the addition of units through merger, aquisition or affiliation.

Growth: Type of Growth by Communities *Cumulative Growth of Largest 50 Systems*



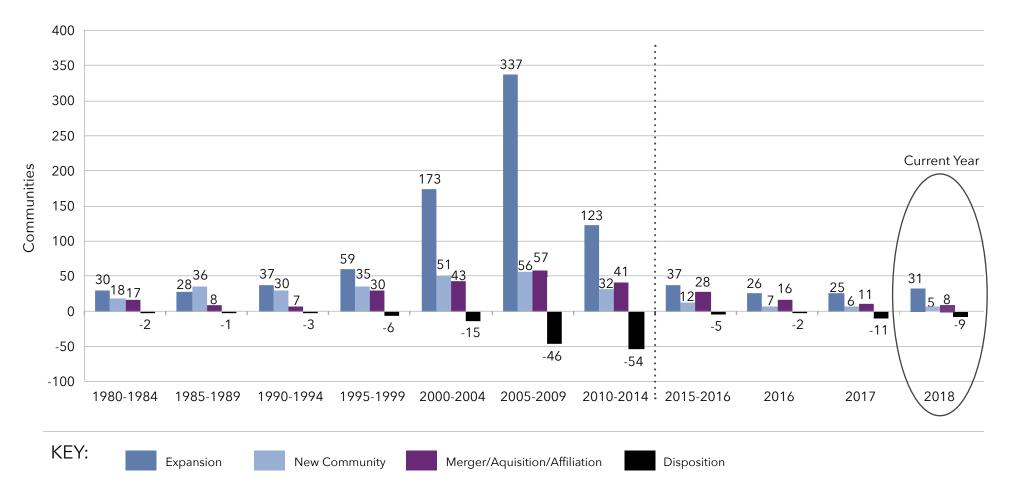
Note: Expansion to LZ 150 begins with data in year 2013 and Expansion to LZ 200 begins with data in year 2017.

Expansion: The addition of new units to an existing community. Note: If a new community is added to an existing campus, this is also considered an expansion.

New Community: Growth by the addition of units through construction of a new location.

Merger/Aquisition/Affiliation: Growth of a multi-site organization by the addition of units through merger, aquisition or affiliation.

Growth: Type of Growth by Communities Incremental Growth of Largest 50 Systems



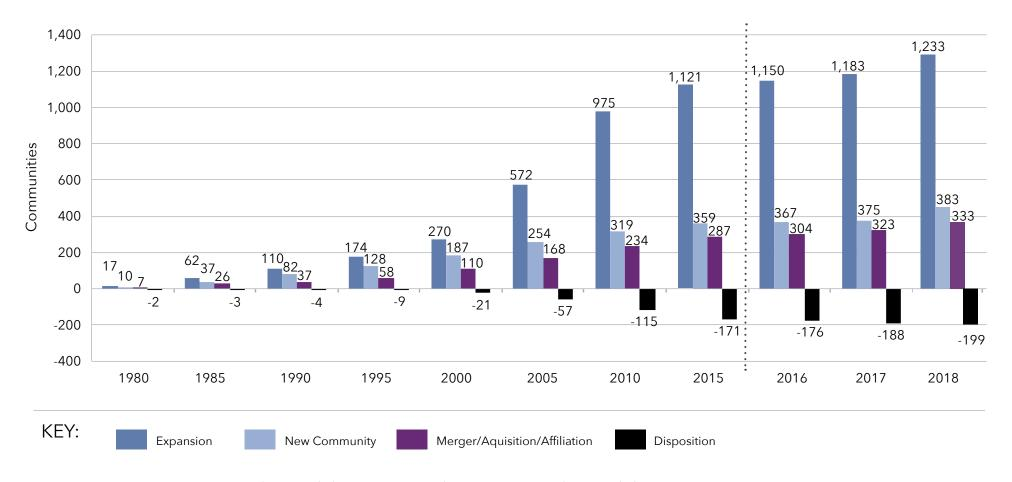
Note: Expansion to LZ 150 begins with data in year 2013 and Expansion to LZ 200 begins with data in year 2017.

Expansion: The addition of new units to an existing community. Note: If a new community is added to an existing campus, this is also considered an expansion.

New Community: Growth by the addition of units through construction of a new location.

Merger/Aquisition/Affiliation: Growth of a multi-site organization by the addition of units through merger, aquisition or affiliation.

Growth: Type of Growth by Communities *Cumulative Growth of Largest 100 Systems*



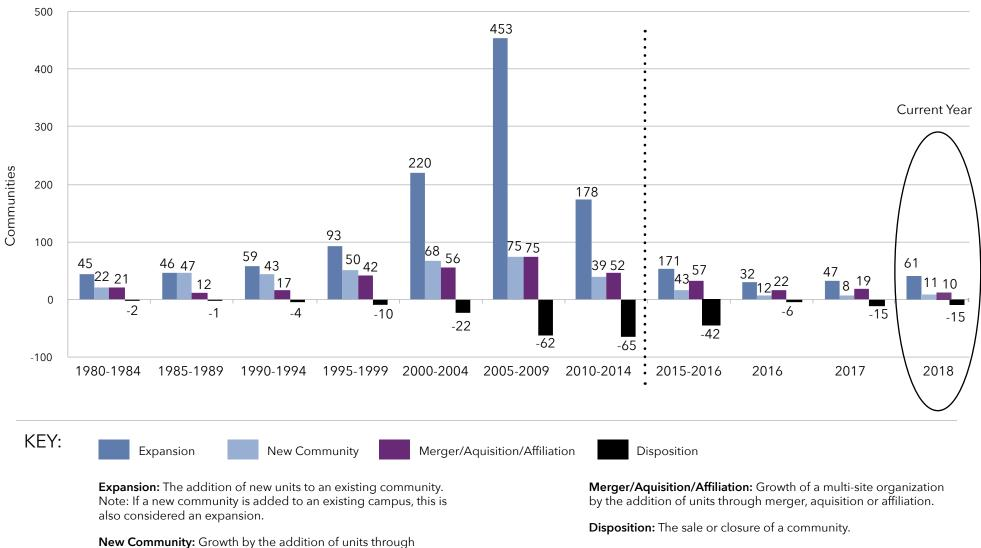
Note: Expansion to LZ 150 begins with data in year 2013 and Expansion to LZ 200 begins with data in year 2017.

Expansion: The addition of new units to an existing community. Note: If a new community is added to an existing campus, this is also considered an expansion.

New Community: Growth by the addition of units through construction of a new location.

Merger/Aquisition/Affiliation: Growth of a multi-site organization by the addition of units through merger, aquisition or affiliation.

Growth: Type of Growth by Communities Incremental Growth of Largest 100 Systems

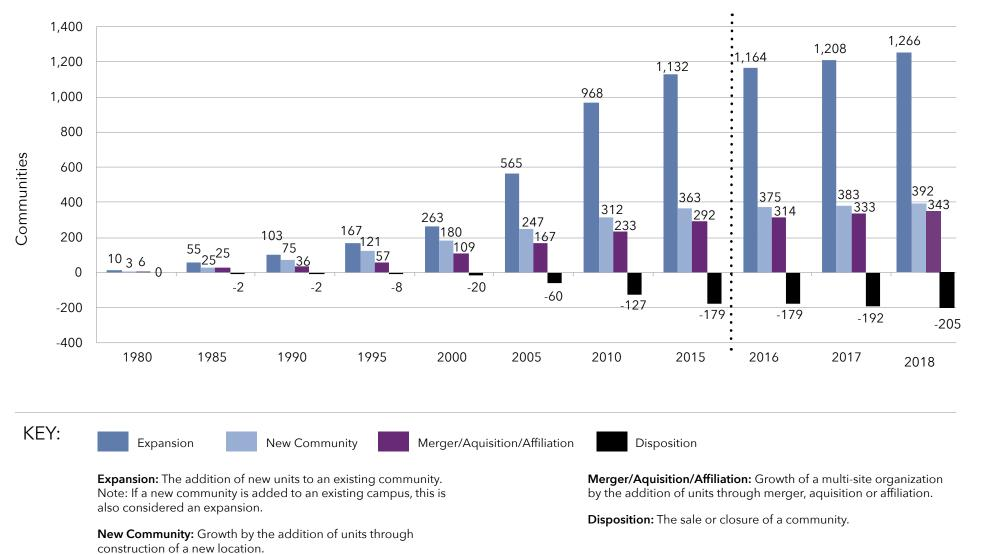


construction of a new location.

Note: Expansion to LZ 150 begins with data in year 2013 and Expansion to LZ 200 begins with data in year 2017.

210

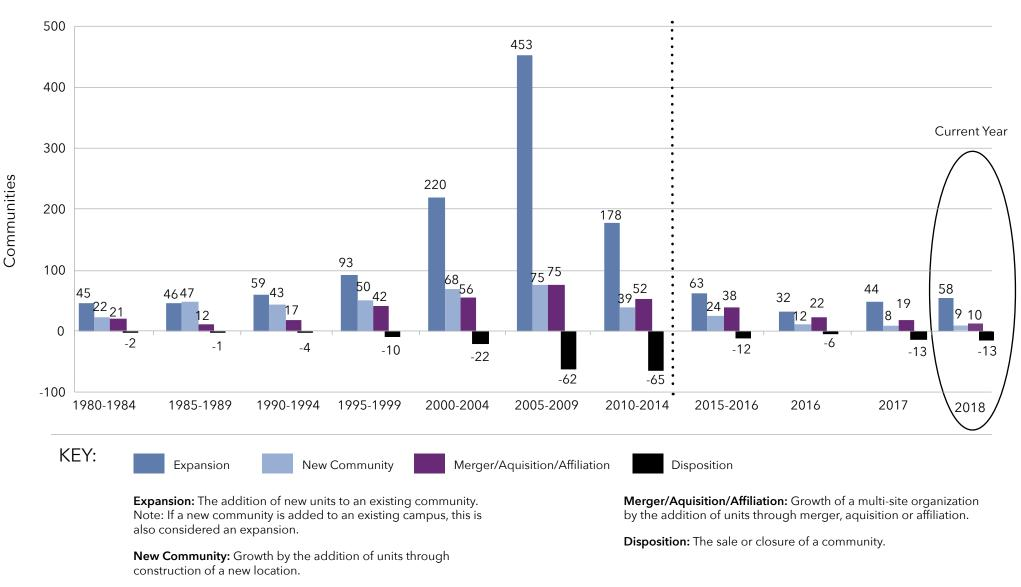
Growth: Type of Growth of Communities <u>Cumulative Growth of Largest</u> 150 Systems



Note: Expansion to largest 150 made in 2015

5-7i

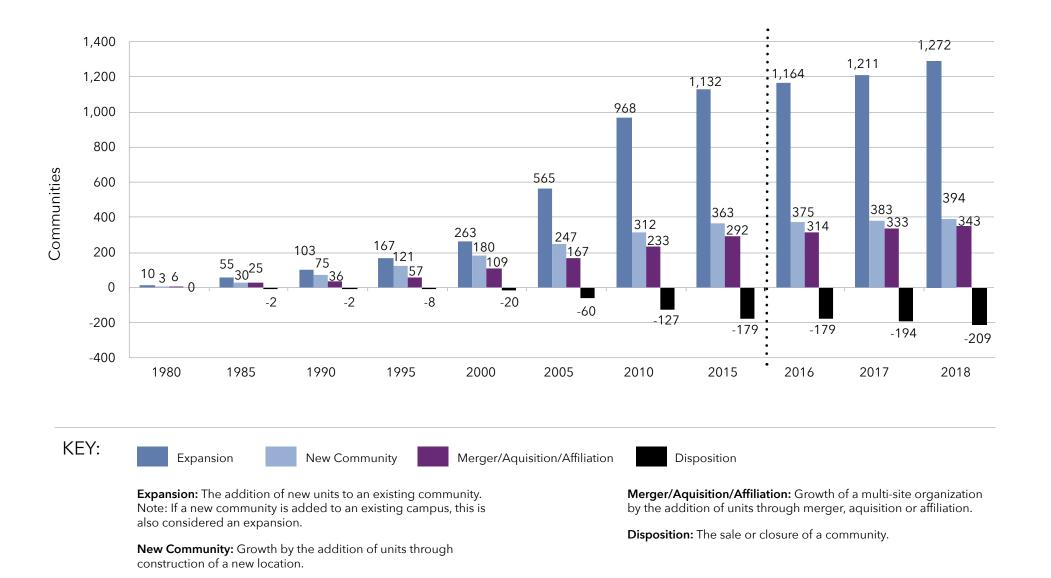
Growth: Type of Growth by Communities Incremental Growth of Largest 150 Systems



Note: Expansion to largest 150 made in 2015

Growth: Type of Growth by Communities *Cumulative Growth Of Largest 200 Systems*

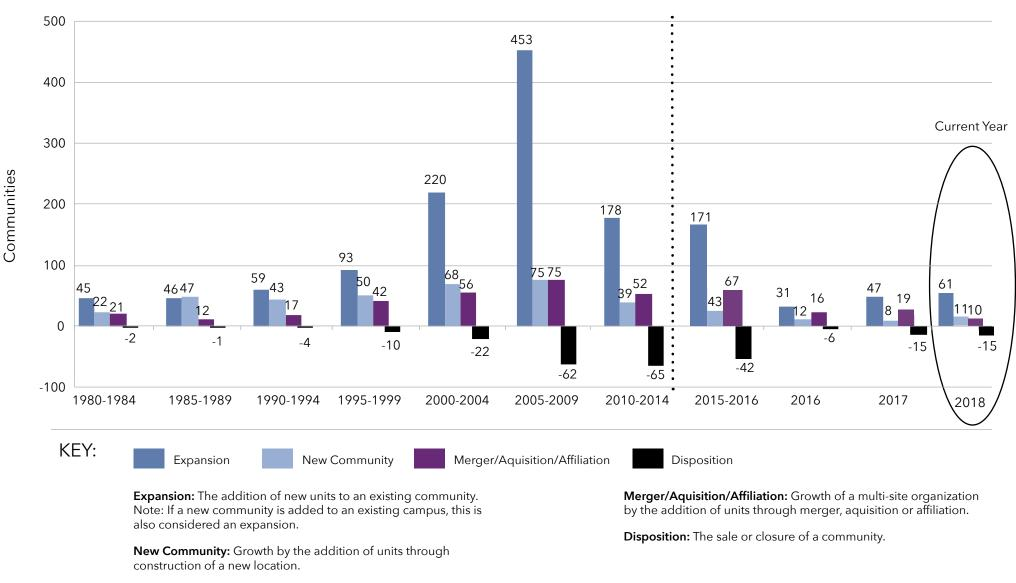
Note: Expansion to largest 150 made in 2015



5-7k

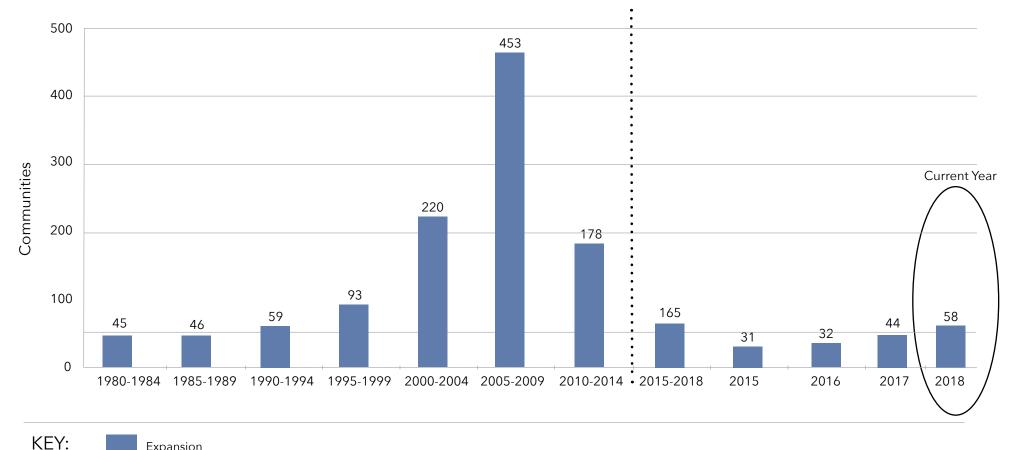
2019 LZ 200 213

Growth: Type of Growth by Communities Incremental Growth Of Largest 200 Systems



Note: Expansion to largest 150 made in 2015

Growth: Expansions Historical Growth



Expansion

Expansion: The addition of new units to an existing community. Note: If a new community is added to an existing campus, this is also considered an expansion.

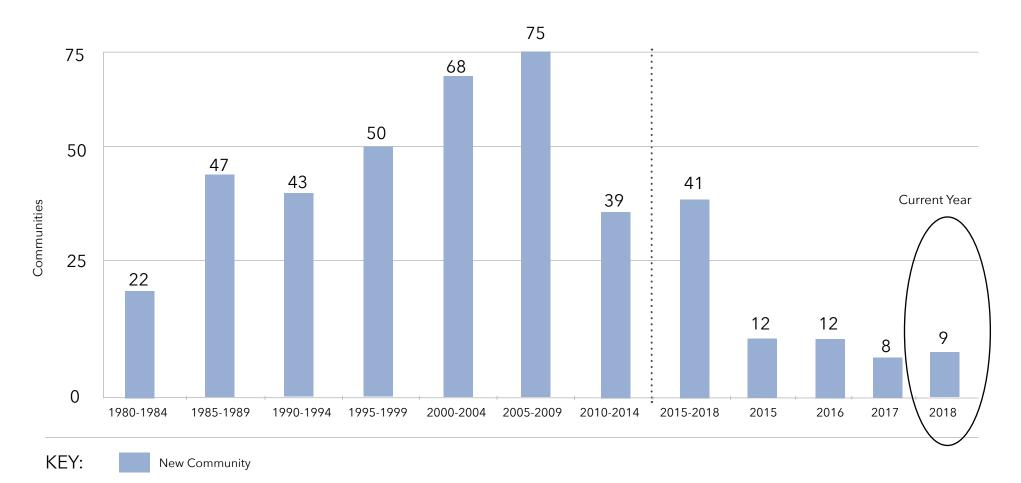
5-8a

Growth: Expansions 2018 Community Expansions

| 2019 Rank | System Name | Community | City | State | Community Type |
|-----------|--|-----------------------------------|-------------------|-------|-------------------|
| 1 | National Senior Campuses | Ashby Ponds | Loudon | VA | LPC |
| 1 | National Senior Campuses | Highland Springs | Dallas | ТХ | LPC |
| 1 | National Senior Campuses | Wind Crest | Highlands Ranch | СО | LPC |
| 1 | National Senior Campuses | Eagles Trace | Houston | ТХ | LPC |
| 1 | National Senior Campuses | Linden Ponds | Hingham | MA | LPC |
| 1 | National Senior Campuses | Fox Run | Novi | MI | LPC |
| 1 | National Senior Campuses | Maris Grove | Concord | PA | LPC |
| 1 | National Senior Campuses | Tall Grass Creek | Overland Park | KS | LPC |
| 4 | Presbyterian Homes and Services | Norris Square | Cottage Grove | MN | LPC |
| 12 | Westminster Communities of Florida | Westminster Place | Orlando | FL | IL |
| 12 | Westminster Communities of Florida | Magnolia Towers | Orlando | FL | IL |
| 12 | Westminster Communities of Florida | Westminster Oaks | Tallahassee | FL | LPC |
| 13 | Cassia fka Augustana Care/Elim Care | The Baptist Apartments | Bismarck | ND | AL |
| 17 | Asbury Communities | Asbury, Inc. | Maryville | TN | LPC |
| 21 | Front Porch Communities and Services | Wesley Palms | San Diego | CA | IL |
| 25 | Masonic Village of the Grand Lodge of Pennsylvania | Masonic Villages | Elizabethtown | PA | LPC |
| 30 | Shell Point Retirement Community | Shell Point | Fort Myers | FL | LPC |
| 44 | WesleyLife | Edgewater | West Des Moines | IA | LPC |
| 54 | Presbyterian Homes | The Moorings of Arlington Heights | Arlington Heights | IL | LPC |
| 55 | Buckner Retirement Services | Buckner Villas | Austin | TX | LPC |
| 55 | Buckner Retirement Services | Calder Woods | Beaumont | ТХ | LPC |
| 81 | Saint Therese | Redwoods | Woodbury | MN | IL |
| 83 | Felician Services | St. Anne Home | Greensburg | PA | NH |
| 96 | Christian Care Communities | Christian Health Center West | Lousiville | KY | NH |
| 97 | Menno Haven | Menno Haven | Chambersburg | PA | NH |
| 102 | Givens Estates | Givens Highland Farms | Black Mountain | NC | LPC |
| 117 | Life Enriching Communities | Twin Lakes | Cincinnati | ОН | LPC |

Note: Due to the high volume of expansions in 2018, the cut off was less than 30 total units. There were an additional 34 expansions in 2018.

Growth: New Communities Historical Growth



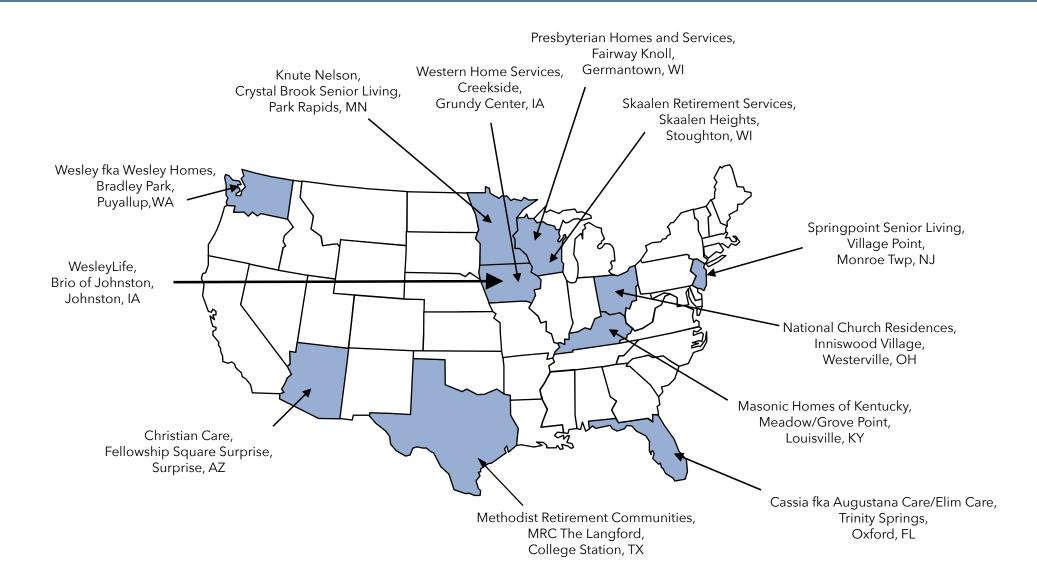
New Community: Growth by the addition of units through construction of a new location.

<u>5-9a</u>

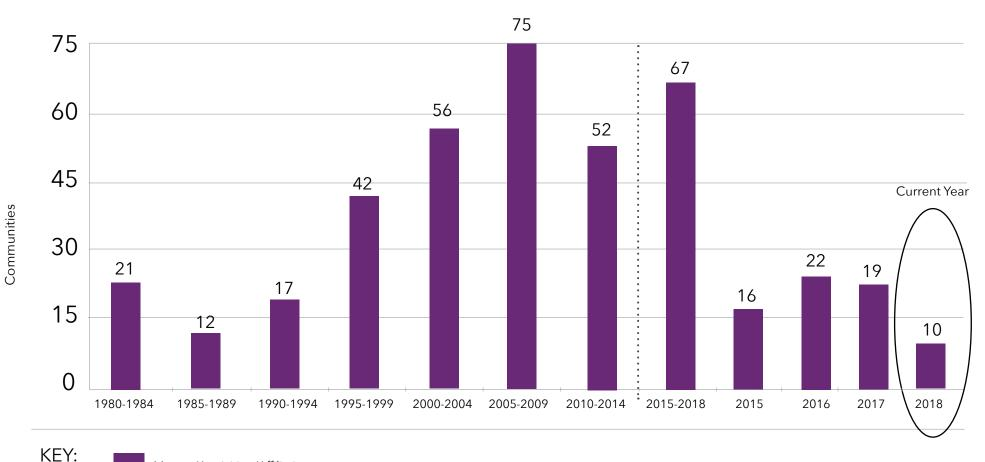
Growth: New Communities 2018 Community Openings

| 2019 Rank | System Name | Community | City | State | Community Type |
|-----------|-------------------------------------|-----------------------------|-----------------|-------|-------------------|
| 4 | Presbyterian Homes and Services | Fairway Knoll | Germantown | WI | IL |
| 13 | Cassia fka Augustana Care/Elim Care | Trinity Springs | Oxford | FL | AL |
| 24 | Springpoint Senior Living Inc. | Village Point | Monroe Twp | NJ | NH |
| 28 | Christian Care | Fellowship Square Surprise | Surprise | AZ | IL |
| 41 | National Church Residences | Inniswood Village | Westerville | ОН | IL |
| 44 | WesleyLife | Brio of Johnston | Johnston | IA | LPC |
| 76 | Methodist Retirement Communities | MRC The Langford | College Station | ТХ | IL |
| 92 | Western Home Services | Creekside | Grundy Center | IA | NH |
| 95 | Wesley fka Wesley Homes | Bradley Park | Puyallup | WA | II |
| 101 | Masonic Homes of Kentucky | Meadow/Grove Pointe | Louisville | KY | IL |
| 185 | Knute Nelson | Crystal Brook Senior Living | Park Rapids | MN | IL |
| 196 | Skaalen Retirement Services | Skaalen Heights | Stoughton | WI | AL |
| 137 | Emerald Communities | Heron's Key | Gig Harbor | WA | LPC |
| 197 | Colonial Senior Services, Inc. | Jamestowne Rehabilitation | Hamilton | ОН | NH |

Growth: New Communities 2018 Locations



Growth: Mergers/Acquisitions/Affiliations Historical Growth



5-10a

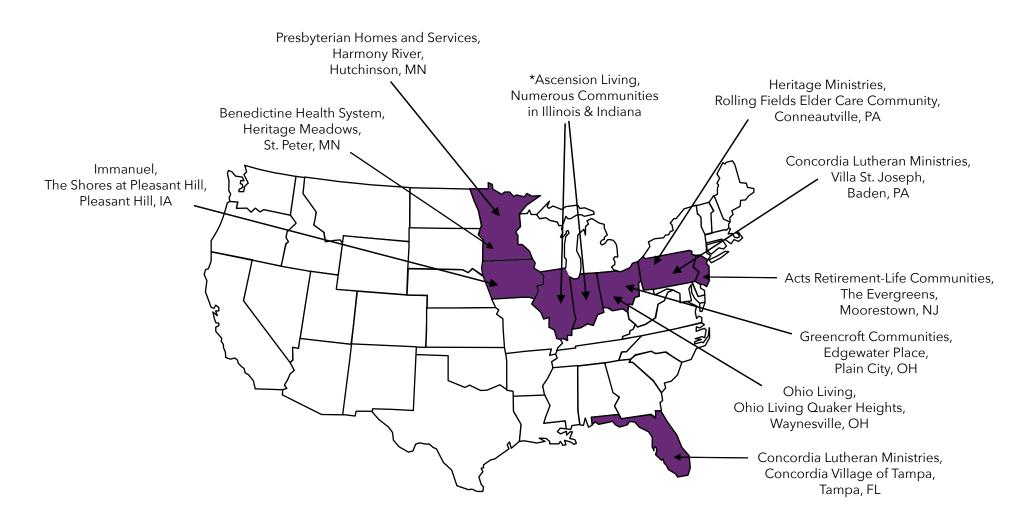
Merger/Aquisition/Affiliation

Merger/Aquisition/Affiliation: Growth of a multi-site organization by the addition of units through merger, aquisition or affiliation.

Growth: Mergers/Acquisitions/Affiliations 2018 Mergers/Acquisitions/Affiliations

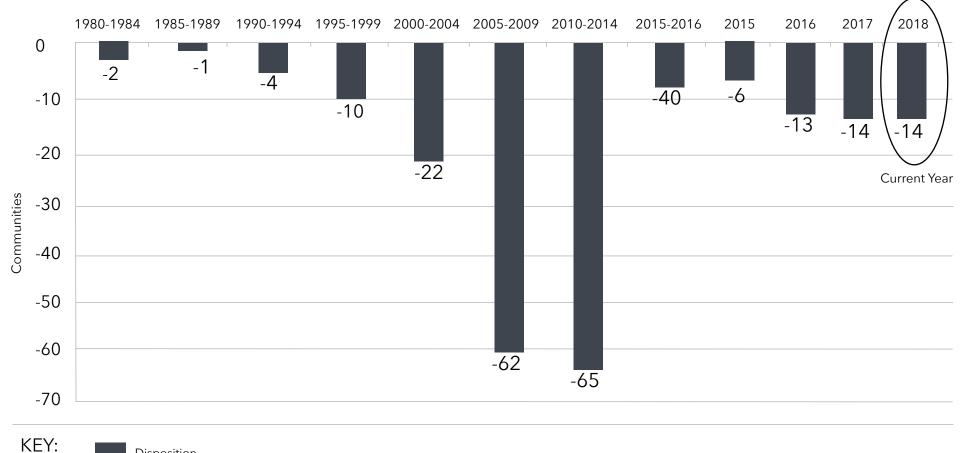
| 2019 Rank | System Name | Community | City | State | Community Type |
|-----------|---------------------------------|---|---------------|-------|-------------------|
| 3 | Acts Retirement-Services, Inc. | The Evergreens | Moorestown | NJ | LPC |
| 4 | Presbyterian Homes and Services | Harmony River | Hutchinson | MN | LPC |
| 5 | Ascension Living | Res Retirement Community | Chicago | IL | IL/AL |
| 5 | Ascension Living | Casa San Carlo Retirement Community | Northlake | IL | IL |
| 5 | Ascension Living | Resurrection Life Center | Chicago | IL | NH |
| 5 | Ascension Living | Villa Scalabrini Nursing & Rehab Center | Northlake | IL | NH |
| 5 | Ascension Living | Nazarethville | Des Plaines | IL | NH |
| 5 | Ascension Living | Sacred Heart Home | Avilla | IN | AL/NH |
| 5 | Ascension Living | St. Benedict Nursing & Rehab Center | Niles | IL | IL/NH |
| 5 | Ascension Living | Our Lady of Victory | Bourbonnais | IL | NH |
| 5 | Ascension Living | Bethlehem Woods Retirement Community | LaGrance Park | IL | IL/AL |
| 5 | Ascension Living | Merkle-Knipprath Countryside | Clifotn | IL | IL/NH |
| 5 | Ascension Living | St. Joseph Center | Freeport | IL | NH |
| 5 | Ascension Living | Heritage Village | Kankakee | IL | LPC |
| 5 | Ascension Living | Saint Anne Center | Rockford | IL | NH |
| 5 | Ascension Living | Maryhaven Nursing & Rehab Center | Glenview | IL | NH |
| 5 | Ascension Living | Resurrection Nursing & Rehab Center | Park Ridge | IL | NH |
| 5 | Ascension Living | Villa Franciscan | Joliet | IL | NH |
| 5 | Ascension Living | Fox Knoll | Aurora | IL | IL/AL |
| 5 | Ascension Living | McAuley Manor | Aurora | IL | NH |
| 5 | Ascension Living | Cor Mariae Center | Rockford | IL | LPC |
| 9 | Benedictine Health System | Heritage Meadows | St. Peter | MN | IL |
| 18 | Ohio Living | Ohio Living Quaker Heights | Waynesville | ОН | NH |
| 22 | Concordia Lutheran Ministries | Concordia Village of Tampa | Tampa | FL | LPC |
| 22 | Concordia Lutheran Ministries | Villa St. Joseph | Baden | PA | LPC |
| 37 | Greencroft Communities | Edgewater Place | Plain City | ОН | AL |
| 62 | Immanuel | The Shores at Pleasant Hill | Pleasant Hill | IA | LPC |
| 68 | Heritage Ministries | Rolling Fields Elder Care Community | Conneautville | PA | LPC |

Growth: Affiliations/Mergers/Acquisitions 2018 Locations



*See 5-10b for listing of Ascension Living Communities in Illinois & Indiana

Growth: Dispositions Historical Growth



Disposition

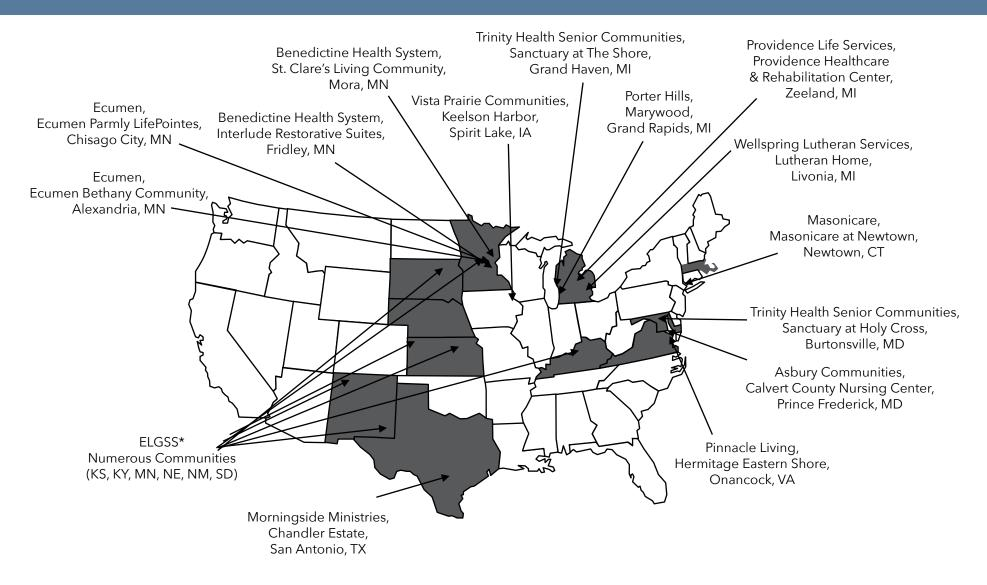
Disposition: The sale or closure of a community.

<u>5-1</u>1a

Growth: Dispositions 2018 Community Closures or Dispositions

| 2019 Rank | System Name | Community | City | State | Community Type |
|-----------|---|---|------------------|-------|-------------------|
| 2 | The Evangelical Lutheran Good Samaritan Society | Minneapolis GS Center | Minneapolis | KS | NH |
| 2 | The Evangelical Lutheran Good Samaritan Society | St. Francis GS Village | Saint Francis | KS | NH |
| 2 | The Evangelical Lutheran Good Samaritan Society | Jeffersontown GSS | Jeffersontown | KY | NH |
| 2 | The Evangelical Lutheran Good Samaritan Society | St. Peter (Grandview) | Brainerd | MN | IL |
| 2 | The Evangelical Lutheran Good Samaritan Society | Wymore GSS | Wymore | NE | NH |
| 2 | The Evangelical Lutheran Good Samaritan Society | Aztec GSC | Aztec | NM | LPC |
| 2 | The Evangelical Lutheran Good Samaritan Society | Lovington GSC | Lovington | NM | NH |
| 2 | The Evangelical Lutheran Good Samaritan Society | Selby GSC | Selby | SD | NH |
| 6 | Trinity Health Senior Communities | Sanctuary at Holy Cross | Burtonsville | MD | NH |
| 6 | Trinity Health Senior Communities | Sanctuary at The Shore | Grand Haven | MI | NH |
| 9 | Benedictine Health System | St. Clare's Living Community | Mora | MN | LPC |
| 9 | Benedictine Health System | Interlude Restorative Suites | Fridley | MN | NH |
| 17 | Asbury Communities | Calvert County Nursing Center | Prince Frederick | MD | NH |
| 33 | Ecumen | Ecumen Parmly LifePointes | Chisago City | MN | NH |
| 33 | Ecumen | Ecumen Bethany Community | Alexandria | MN | NH |
| 49 | Providence Life Services | Providence Healthcare & Rehabilitation Center | Zeeland | MI | NH |
| 58 | Masonicare | Masonicare at Newtown | Newtown | СТ | LPC |
| 70 | Pinnacle Living | Hermitage Eastern Shore | Onancock | VA | AL |
| 134 | Vista Prairie Communities | Keelson Harbor | Spirit Lake | IA | LPC |
| 138 | Morningside Ministries | Chandler Estate | San Antonio | ТХ | LPC |
| 150 | Wellspring Lutheran Services | Lutheran Home-Livonia | Livonia | MI | NH |
| 163 | Porter Hills | Marywood | Grand Rapids | MI | NH |
| 163 | Porter Hills | Marywood | Grand Rapids | MI | NH |

Growth: Dispositions 2018 Locations



*See 5-11b for list of The Evangelical Lutheran Good Samaritan Society (ELGSS) Communities

Chapter 6



Additional Listings

Three additional listings have been added to LZ 200 since its inaugural publication: single-campus senior living, affordable housing providers, and multi-site senior living that include affordable housing units. While some of the organizations on these lists may also appear in the LZ 200, these lists are composed of LeadingAge members that fit within these specific categories. Like the rest of the LZ 200, these are quantitative, not qualitative, listings. It should be noted that the affordable housing listings in Chapter 6 continue to reflect the largest 100 and were not expanded to the largest 200, as with the multi-site listings. However, the single-campus senior living listings have increased to the largest 150 and extends to the Over 150.

Single-Campus Senior Living Communities

A single-campus senior living community offers care at one location, or campus (Chart 6-1a). The single-campus communities are ranked by number of units. The single-campus organizations listed in Chapter 6.1a-e are not part of a system, but are single-site organizations. These organizations may offer additional services, such as homebased care in the greater community, but oversee only one facilitybased operation. The clear majority of these organizations are Life Plan Communities.

Chart 6-1c shows that 77% of these organizations offer some type of home-based care, either to residents or to individuals in the greater community. Figure 6-1d reveals that the majority of these organizations have adopted Electronic Medical/Health Records (EMR/EHR) and Electronic Point of Care/Point of Service (POC/POS) Documentation Systems.

Largest Individual Campuses

Added back into the publication last year is a listing of the largest 150 not-for-profit campuses in the country, regardless of whether they are a single-campus community or part of a multi-site organization within the LZ 200 (Chart 6-1f). The largest campus, Riderwood Village (MD), has a total of nearly 2,180 market-rate units.

Affordable Housing Providers

Using the LeadingAge Directory of Members and LeadingAge contact information, systems providing affordable (non-market-rate) and governmentsubsidized housing were researched and ranked according to the number of affordable housing units offered. This listing includes many organizations that are not on the LZ 200 multi-site senior living organization listing (Chart 6-2).

Systems by Total Market-Rate and Affordable Units

Chart 6-3 presents an aggregate ranking of unit types, market rate, and affordablility. This type of ranking better reflects the size and scope of each organization that provides residential options for seniors of varying income levels. For example, National Church Residences is ranked as LZ 200 #41 (Primary Ranking) with 1,649 total market-rate units; the organization is ranked #1 among this year's listing of affordable housing providers with 18,361 total affordable housing units (Chart 6-2), a decrease of roughly 1,748 affordable units in the past year. By aggregating these two categories of seniors housing, the organization is the largest among the LZ 200 with 20,010 total units.



| Rank | | | | Summary of Market Rate Units (as of 12/31/18) | | | | | | |
|------|---|----------------|-------|--|-------|-----|-----|-------|-------|-------|
| 2019 | Campus | City | State | Total | ILU | ALU | NCB | % ILU | % ALU | % NCB |
| 1 | Charlestown Community, Inc. | Catonsville | MD | 1,815 | 1,484 | 125 | 206 | 81.8% | 6.9% | 11.3% |
| 2 | John Knox Village | Lee's Summit | MO | 1,692 | 1,103 | 159 | 430 | 65.2% | 9.4% | 25.4% |
| 3 | The Mennonite Village | Albany | OR | 1,048 | 298 | 131 | 619 | 28.4% | 12.5% | 59.1% |
| 4 | Henry Ford Village | Dearborn | MI | 1,037 | 852 | 96 | 89 | 82.2% | 9.3% | 8.6% |
| 5 | The Hebrew Home at Riverdale | Riverdale | NY | 1,004 | 134 | 0 | 870 | 13.3% | 0.0% | 86.7% |
| 6 | Panorama | Lacey | WA | 981 | 787 | 39 | 155 | 80.2% | 4.0% | 15.8% |
| 7 | John Knox Village of Florida | Pompano Beach | FL | 930 | 667 | 64 | 199 | 71.7% | 6.9% | 21.4% |
| 8 | Cross Keys Village - The Brethren Home Community | New Oxford | PA | 904 | 511 | 123 | 270 | 56.5% | 13.6% | 29.9% |
| 9 | Brethren Village | Lititz | PA | 858 | 577 | 141 | 140 | 67.2% | 16.4% | 16.3% |
| 10 | Westminster Canterbury Richmond | Richmond | VA | 822 | 500 | 164 | 158 | 60.8% | 20.0% | 19.2% |
| 11 | Mennonite Home Communities | Lancaster | PA | 797 | 459 | 150 | 188 | 57.6% | 18.8% | 23.6% |
| 12 | Friendship Village Tempe | Tempe | AZ | 794 | 575 | 91 | 128 | 72.4% | 11.5% | 16.1% |
| 13 | Menorah Park Center for Senior Living | Cleveland | ОН | 790 | 200 | 230 | 360 | 25.3% | 29.1% | 45.6% |
| 14 | Charles E. Smith Life Communities | Rockville | MD | 783 | 149 | 78 | 556 | 19.0% | 10.0% | 71.0% |
| 15 | Luther Manor | Wauwatosa | WI | 732 | 366 | 156 | 210 | 50.0% | 21.3% | 28.7% |
| 16 | Lakeview Village | Lenexa | KS | 727 | 543 | 26 | 158 | 74.7% | 3.6% | 21.7% |
| 17 | The Center for Modern Aging at Glencroft | Glendale | AZ | 710 | 386 | 99 | 225 | 54.4% | 13.9% | 31.7% |
| 18 | Indiana Masonic Home | Franklin | IN | 702 | 120 | 317 | 265 | 17.1% | 45.2% | 37.7% |
| 19 | Atlantic Shores Cooperative Association | Virginia Beach | VA | 671 | 555 | 66 | 50 | 82.7% | 9.8% | 7.5% |
| 20 | Tel Hai Retirement Community | Honey Brook | PA | 656 | 441 | 87 | 128 | 67.2% | 13.3% | 19.5% |
| 21 | John Knox Village of Central Florida | Orange City | FL | 654 | 455 | 199 | 0 | 69.6% | 30.4% | 0.0% |
| 22 | The Beatitudes Campus | Phoenix | AZ | 651 | 458 | 121 | 72 | 70.4% | 18.6% | 11.1% |
| 23 | Copeland Oaks | Sebring | ОН | 640 | 325 | 125 | 190 | 50.8% | 19.5% | 29.7% |
| 24 | Miami Jewish Health | Miami | FL | 637 | 99 | 100 | 438 | 15.5% | 15.7% | 68.8% |
| 25 | Army Residence Community | San Antonio | ТХ | 634 | 465 | 78 | 91 | 73.3% | 12.3% | 14.4% |

| Rank | | | | Summary of Market Rate Units (as of 12/31/18) | | | | | | |
|------|--|----------------|-------|--|-----|-----|-----|-------|-------|-------|
| 2019 | Campus | City | State | Total | ILU | ALU | NCB | % ILU | % ALU | % NCB |
| 26 | Westminster-Canterbury on Chesapeake Bay | Virginia Beach | VA | 627 | 442 | 77 | 108 | 70.5% | 12.3% | 17.2% |
| 27 | La Posada at Park Centre Inc | Green Valley | AZ | 616 | 468 | 148 | 0 | 76.0% | 24.0% | 0.0% |
| 28 | Presbyterian Village North | Dallas | ТХ | 616 | 299 | 145 | 172 | 48.5% | 23.5% | 27.9% |
| 29 | Carolina Meadows, Inc. | Chapel Hill | NC | 607 | 443 | 78 | 86 | 73.0% | 12.9% | 14.2% |
| 30 | Twin Lakes Community | Burlington | NC | 594 | 422 | 56 | 116 | 71.0% | 9.4% | 19.5% |
| 31 | Kirby Pines | Memphis | TN | 590 | 426 | 74 | 90 | 72.2% | 12.5% | 15.3% |
| 32 | Altavita Village fka Air Force Village West | Riverside | CA | 589 | 440 | 90 | 59 | 74.7% | 15.3% | 10.0% |
| 33 | Springmoor Life Care Retirement Community | Raleigh | NC | 588 | 397 | 34 | 157 | 67.5% | 5.8% | 26.7% |
| 34 | VMP | Milwaukee | WI | 566 | 447 | 130 | 150 | 79.0% | 23.0% | 26.5% |
| 35 | St. Camillus | Wauwatosa | WI | 551 | 285 | 199 | 67 | 51.7% | 36.1% | 12.2% |
| 36 | Rolling Green Village | Greenville | SC | 544 | 420 | 50 | 74 | 77.2% | 9.2% | 13.6% |
| 37 | Casa de las Campanas | San Diego | CA | 540 | 371 | 72 | 97 | 68.7% | 13.3% | 18.0% |
| 38 | Masonic Care Community | Utica | NY | 535 | 135 | 80 | 320 | 25.2% | 15.0% | 59.8% |
| 39 | Royal Oaks Lifecare Community | Sun City | AZ | 532 | 360 | 172 | 0 | 67.7% | 32.3% | 0.0% |
| 40 | Cypress Cove at HealthPark Florida | Fort Myers | FL | 529 | 377 | 88 | 64 | 71.3% | 16.6% | 12.1% |
| 41 | Pine Run Community | Doylestown | PA | 525 | 288 | 147 | 90 | 54.9% | 28.0% | 17.1% |
| 42 | The Lutheran Home | Cape Girardeau | MO | 515 | 137 | 115 | 263 | 26.6% | 22.3% | 51.1% |
| 43 | Wesleyan Homes | Georgetown | TX | 513 | 247 | 266 | 0 | 48.1% | 51.9% | 0.0% |
| 44 | The Advent Christian Village | Dowling Park | FL | 510 | 309 | 40 | 161 | 60.6% | 7.8% | 31.6% |
| 45 | Londonderry Village | Palmyra | PA | 509 | 374 | 35 | 100 | 73.5% | 6.9% | 19.6% |
| 46 | Warm Hearth Village | Blacksburg | VA | 509 | 299 | 150 | 60 | 58.7% | 29.5% | 11.8% |
| 47 | Marquardt Village | Watertown | WI | 507 | 275 | 92 | 140 | 54.2% | 18.1% | 27.6% |
| 48 | Deerfield Episcopal Retirement Community, Inc. | Asheville | NC | 502 | 378 | 62 | 62 | 75.3% | 12.4% | 12.4% |
| 49 | Fleet Landing | Atlantic Beach | FL | 499 | 354 | 80 | 65 | 70.9% | 16.0% | 13.0% |
| 50 | Riddle Village | Media | PA | 495 | 360 | 49 | 86 | 72.7% | 9.9% | 17.4% |

| Rank | | | | Summary of Market Rate Units (as of 12/31/18) | | | | | | |
|------|---|------------------|-------|--|-----|-----|-----|-------|-------|-------|
| 2019 | Campus | City | State | Total | ILU | ALU | NCB | % ILU | % ALU | % NCB |
| 51 | The Estates at Carpenters | Lakeland | FL | 493 | 372 | 49 | 72 | 75.5% | 9.9% | 14.6% |
| 52 | Marquette | Indianapolis | IN | 493 | 314 | 77 | 102 | 63.7% | 15.6% | 20.7% |
| 53 | Williamsburg Landing, Inc. | Williamsburg | VA | 482 | 311 | 98 | 73 | 64.5% | 20.3% | 15.1% |
| 54 | Aldersgate United Methodist Retirement Community | Charlotte | NC | 479 | 247 | 107 | 125 | 51.6% | 22.3% | 26.1% |
| 55 | Montereau | Tulsa | OK | 475 | 328 | 73 | 74 | 69.1% | 15.4% | 15.6% |
| 56 | Horizon House | Seattle | WA | 471 | 367 | 104 | 0 | 77.9% | 22.1% | 0.0% |
| 57 | Virginia Mennonite Retirement Community | Harrisonburg | VA | 469 | 263 | 86 | 120 | 56.1% | 18.3% | 25.6% |
| 58 | Epworth Villa | Oklahoma City | OK | 467 | 264 | 116 | 87 | 56.5% | 24.8% | 18.6% |
| 59 | St Mark Village, Inc | Palm Harbor | FL | 465 | 257 | 177 | 31 | 55.3% | 38.1% | 6.7% |
| 60 | O'Connor Woods | Stockton | CA | 465 | 249 | 116 | 100 | 53.5% | 24.9% | 21.5% |
| 61 | The Good Samaritan Home of Quincy | Quincy | IL | 465 | 180 | 54 | 231 | 38.7% | 11.6% | 49.7% |
| 62 | Bridgewater Retirement Community | Bridgewater | VA | 463 | 250 | 86 | 127 | 54.0% | 18.6% | 27.4% |
| 63 | Masonic Village At Burlington | Burlington | NJ | 463 | 233 | 87 | 143 | 50.3% | 18.8% | 30.9% |
| 64 | White Horse Village | Newtown Square | PA | 462 | 335 | 68 | 59 | 72.5% | 14.7% | 12.8% |
| 65 | Paradise Valley Estates | Fairfield | CA | 459 | 321 | 78 | 60 | 69.9% | 17.0% | 13.1% |
| 66 | Carolina Village | Hendersonville | NC | 456 | 338 | 60 | 58 | 74.1% | 13.2% | 12.7% |
| 67 | Waterman Village | Mount Dora | FL | 456 | 259 | 77 | 120 | 56.8% | 16.9% | 26.3% |
| 68 | The Wesley Community | Saratoga Springs | NY | 456 | 60 | 40 | 356 | 13.2% | 8.8% | 78.1% |
| 69 | Mercy Ridge, Inc. | Timonium | MD | 455 | 408 | 47 | 0 | 89.7% | 10.3% | 0.0% |
| 70 | Orlando Senior Health Network | Orlando | FL | 455 | 200 | 87 | 168 | 44.0% | 19.1% | 36.9% |
| 71 | Lutheran Social Services of Upstate New York | Jamestown | NY | 446 | 136 | 96 | 214 | 30.5% | 21.5% | 48.0% |
| 72 | St. Paul Homes | Greenville | PA | 442 | 106 | 144 | 192 | 24.0% | 32.6% | 43.4% |
| 73 | Cornwall Manor | Cornwall | PA | 441 | 315 | 30 | 96 | 71.4% | 6.8% | 21.8% |
| 74 | North Hill | Needham | MA | 440 | 323 | 45 | 72 | 73.4% | 10.2% | 16.4% |
| 75 | Mt. San Antonio Gardens | Pomona | CA | 440 | 301 | 71 | 68 | 68.4% | 16.1% | 15.5% |

| 9 Rank | | | | Summary of Market Rate Units (as of 12/31/18) | | | | | | |
|--------|--|----------------|-------|--|-----|-----|-----|-------|-------|-------|
| 2019 | Campus | City | State | Total | ILU | ALU | NCB | % ILU | % ALU | % NCB |
| 76 | Arbor Acres United Methodist Retirement Community | Winston Salem | NC | 440 | 260 | 97 | 83 | 59.1% | 22.0% | 18.9% |
| 77 | Westminster | Austin | ТХ | 435 | 328 | 22 | 85 | 75.4% | 5.1% | 19.5% |
| 78 | Falcons Landing | Sterling | VA | 435 | 304 | 71 | 60 | 69.9% | 16.3% | 13.8% |
| 79 | Greenwood Village South | Greenwood | IN | 435 | 256 | 46 | 133 | 58.9% | 10.6% | 30.6% |
| 80 | Carol Woods | Chapel Hill | NC | 434 | 315 | 59 | 60 | 72.6% | 13.6% | 13.8% |
| 81 | The Trezevant Episcopal Home | Memphis | TN | 434 | 226 | 104 | 104 | 52.1% | 24.0% | 24.0% |
| 82 | The Forum at Rancho San Antonio | Cupertino | CA | 433 | 319 | 66 | 48 | 73.7% | 15.2% | 11.1% |
| 83 | Dunwoody Village | Newtown Square | PA | 430 | 268 | 61 | 101 | 62.3% | 14.2% | 23.5% |
| 84 | The Highlands at Wyomissing | Wyomissing | PA | 428 | 282 | 66 | 80 | 65.9% | 15.4% | 18.7% |
| 85 | CC Young | Dallas | ТХ | 424 | 225 | 111 | 88 | 53.1% | 26.2% | 20.8% |
| 86 | Laurel Lake Retirement Community | Hudson | ОН | 420 | 289 | 56 | 75 | 68.8% | 13.3% | 17.9% |
| 87 | Oak Hammock at the University of Florida | Gainesville | FL | 412 | 269 | 70 | 73 | 65.3% | 17.0% | 17.7% |
| 88 | Aldersgate Village | Торека | KS | 412 | 156 | 60 | 196 | 37.9% | 14.6% | 47.6% |
| 89 | Meadowood | Worcester | PA | 408 | 293 | 56 | 59 | 71.8% | 13.7% | 14.5% |
| 90 | Moravian Manor | Lititz | PA | 407 | 228 | 60 | 119 | 56.0% | 14.7% | 29.2% |
| 91 | Penney Retirement Community | Penney Farms | FL | 405 | 290 | 55 | 60 | 71.6% | 13.6% | 14.8% |
| 92 | Westminster Canterbury of Lynchburg, Inc | Lynchburg | VA | 405 | 239 | 61 | 105 | 59.0% | 15.1% | 25.9% |
| 93 | Bay Village of Sarasota, Inc. | Sarasota | FL | 401 | 284 | 22 | 95 | 70.8% | 5.5% | 23.7% |
| 94 | Well•Spring fka Well•Spring Retirement Community Inc. | Greensboro | NC | 401 | 261 | 70 | 70 | 65.1% | 17.5% | 17.5% |
| 95 | Peconic Landing at Southold, Inc | Greenport | NY | 398 | 296 | 42 | 60 | 74.4% | 10.6% | 15.1% |
| 96 | EdenHill Communities | New Braunfels | TX | 398 | 147 | 67 | 184 | 36.9% | 16.8% | 46.2% |
| 97 | Tabor Hills | Naperville | IL | 398 | 104 | 95 | 199 | 26.1% | 23.9% | 50.0% |
| 98 | Kahala Nui | Honolulu | НІ | 397 | 270 | 67 | 60 | 68.0% | 16.9% | 15.1% |
| 99 | Bishop Gadsden Episcopal Retirement Community | Charleston | SC | 395 | 260 | 89 | 46 | 65.8% | 22.5% | 11.6% |
| 100 | Mease Manor, Inc. | Dunedin | FL | 395 | 194 | 137 | 64 | 49.1% | 34.7% | 16.2% |

6-1a

| Rank | | | | Summary of Market Rate Units (as of 12/31/18) | | | | | | |
|------|---|------------------|-------|--|-----|-----|-----|-------|-------|-------|
| 2019 | Campus | City | State | Total | ILU | ALU | NCB | % ILU | % ALU | % NCB |
| 101 | Willamette View Inc | Portland | OR | 393 | 300 | 87 | 6 | 76.3% | 22.1% | 1.5% |
| 102 | Brandermill Woods | Midlothian | VA | 393 | 274 | 59 | 60 | 69.7% | 15.0% | 15.3% |
| 103 | Fellowship Senior Living | Basking Rdige | NJ | 392 | 257 | 81 | 54 | 65.6% | 20.7% | 13.8% |
| 104 | Pennswood Village | Newtown | PA | 391 | 301 | 37 | 53 | 77.0% | 9.5% | 13.6% |
| 105 | Galloway Ridge | Pittsboro | NC | 391 | 300 | 51 | 40 | 76.7% | 13.0% | 10.2% |
| 106 | Westminster-Canterbury of the Blue Ridge | Charlottesville | VA | 390 | 281 | 57 | 52 | 72.1% | 14.6% | 13.3% |
| 107 | Quarryville Presbyterian Retirement Community | Quarryville | PA | 390 | 211 | 69 | 110 | 54.1% | 17.7% | 28.2% |
| 108 | Foulkeways at Gwynedd | Gwynedd | PA | 387 | 252 | 89 | 46 | 65.1% | 23.0% | 11.9% |
| 109 | Homestead Village, Inc. | Lancaster | PA | 387 | 229 | 87 | 71 | 59.2% | 22.5% | 18.3% |
| 110 | Miriam Osborn Memorial Home Association | Rye | NY | 382 | 195 | 103 | 84 | 51.0% | 27.0% | 22.0% |
| 111 | Wesbury United Methodist Community | Meadville | PA | 382 | 81 | 91 | 210 | 21.2% | 23.8% | 55.0% |
| 112 | Pleasant View Communities fka Pleasant View Retirement Community | Manheim | PA | 381 | 152 | 96 | 133 | 39.9% | 25.2% | 34.9% |
| 113 | Tacoma Lutheran Retirement Community | Tacoma | WA | 380 | 142 | 51 | 187 | 37.4% | 13.4% | 49.2% |
| 114 | Snyder Village | Metamora | IL | 378 | 209 | 65 | 104 | 55.3% | 17.2% | 27.5% |
| 115 | Evergreen | Oshkosh | WI | 378 | 158 | 140 | 80 | 41.8% | 37.0% | 21.2% |
| 116 | Butterfield Trail Village, Inc. | Fayetteville | AR | 376 | 274 | 15 | 87 | 72.9% | 4.0% | 23.1% |
| 117 | The Meth-Wick Community Inc. | Cedar Rapids | IA | 373 | 247 | 61 | 65 | 66.2% | 16.4% | 17.4% |
| 118 | St. James Place | Baton Rouge | LA | 372 | 216 | 66 | 90 | 58.1% | 17.7% | 24.2% |
| 119 | Westminster Village North | Indianapolis | IN | 372 | 136 | 88 | 148 | 36.6% | 23.7% | 39.8% |
| 120 | Active Retirement Community, Inc. | South Setauket | NY | 367 | 247 | 60 | 60 | 67.3% | 16.3% | 16.3% |
| 121 | Peabody Retirement Community | North Manchester | IN | 367 | 57 | 118 | 192 | 15.5% | 32.2% | 52.3% |
| 122 | Dallas Retirement Village | Dallas | OR | 364 | 158 | 85 | 121 | 43.4% | 23.4% | 33.2% |
| 123 | Capital Manor | Salem | OR | 363 | 280 | 83 | 0 | 77.1% | 22.9% | 0.0% |
| 124 | Frederick Living | Frederick | PA | 362 | 166 | 135 | 61 | 45.9% | 37.3% | 16.9% |
| 125 | Brethren Hillcrest Homes | La Verne | CA | 357 | 226 | 72 | 59 | 63.3% | 20.2% | 16.5% |

| Rank | | | | Summary of Market Rate Units (as of 12/31/18) | | | | | | |
|------|--|-------------------|-------|--|-----|-----|-----|-------|-------|-------|
| 2019 | Campus | City | State | Total | ILU | ALU | NCB | % ILU | % ALU | % NCB |
| 126 | Plymouth Place | La Grange Park | IL | 357 | 182 | 91 | 84 | 51.0% | 25.5% | 23.5% |
| 127 | Brewster Place | Торека | KS | 356 | 231 | 28 | 97 | 64.9% | 7.9% | 27.2% |
| 128 | Friendship Village Columbus | Columbus | ОН | 356 | 201 | 80 | 75 | 56.5% | 22.5% | 21.1% |
| 129 | Pennybyrn at Maryfield, Inc. | High Point | NC | 353 | 180 | 48 | 125 | 51.0% | 13.6% | 35.4% |
| 130 | Broadmead, Inc. | Cockeysville | MD | 349 | 249 | 30 | 70 | 71.3% | 8.6% | 20.1% |
| 131 | The GreenFields | Lancaster | NY | 349 | 92 | 97 | 160 | 26.4% | 27.8% | 45.8% |
| 132 | The Hill at Whitemarsh | Lafayette Hill | PA | 348 | 260 | 28 | 60 | 74.7% | 8.0% | 17.2% |
| 133 | Sunnyside Village | Sarasota | FL | 342 | 226 | 56 | 60 | 66.1% | 16.4% | 17.5% |
| 134 | The Forest at Duke | Durham | NC | 341 | 249 | 34 | 58 | 73.0% | 10.0% | 17.0% |
| 135 | Meadowlark Hills | Manhattan | KS | 340 | 169 | 38 | 133 | 49.7% | 11.2% | 39.1% |
| 136 | Oklahoma Methodist Manor | Tulsa | ОК | 338 | 215 | 41 | 82 | 63.6% | 12.1% | 24.3% |
| 137 | Mayflower Retirement Center Inc. | Winter Park | FL | 337 | 246 | 31 | 60 | 73.0% | 9.2% | 17.8% |
| 138 | Wesley Commons | Greenwood | SC | 334 | 194 | 60 | 80 | 58.1% | 18.0% | 24.0% |
| 139 | Wake Robin Corporation | Shelburne | VT | 332 | 250 | 31 | 51 | 75.3% | 9.3% | 15.4% |
| 140 | The Pines at Davidson, Inc | Davidson | NC | 331 | 250 | 30 | 51 | 75.5% | 9.1% | 15.4% |
| 141 | Nazareth Living Center | St. Louis | MO | 329 | 100 | 108 | 121 | 30.4% | 32.8% | 36.8% |
| 142 | Westminster Village, Inc. | Bloomington | IL | 328 | 198 | 52 | 78 | 60.4% | 15.9% | 23.8% |
| 143 | Village On The Isle | Venice | FL | 327 | 204 | 64 | 59 | 62.4% | 19.6% | 18.0% |
| 144 | Shenandoah Valley Westminster Canterbury | Winchester | VA | 326 | 215 | 60 | 51 | 66.0% | 18.4% | 15.6% |
| 145 | Vicar's Landing | Ponte Vedra Beach | FL | 325 | 227 | 38 | 60 | 69.8% | 11.7% | 18.5% |
| 146 | Salemtowne | Winston-Salem | NC | 324 | 168 | 36 | 120 | 51.9% | 11.1% | 37.0% |
| 147 | Augsburg Village | Baltimore | MD | 324 | 135 | 58 | 131 | 41.7% | 17.9% | 40.4% |
| 148 | Southminster, Inc. | Charlotte | NC | 323 | 238 | 25 | 60 | 73.7% | 7.7% | 18.6% |
| 149 | Westminster Village | Normal | AZ | 321 | 238 | 23 | 60 | 74.1% | 7.2% | 18.7% |
| 150 | Carlyle Place | Macon | GA | 321 | 226 | 55 | 40 | 70.4% | 17.1% | 12.5% |
| | | | | | | | | 59.4% | 17.2% | 23.6% |

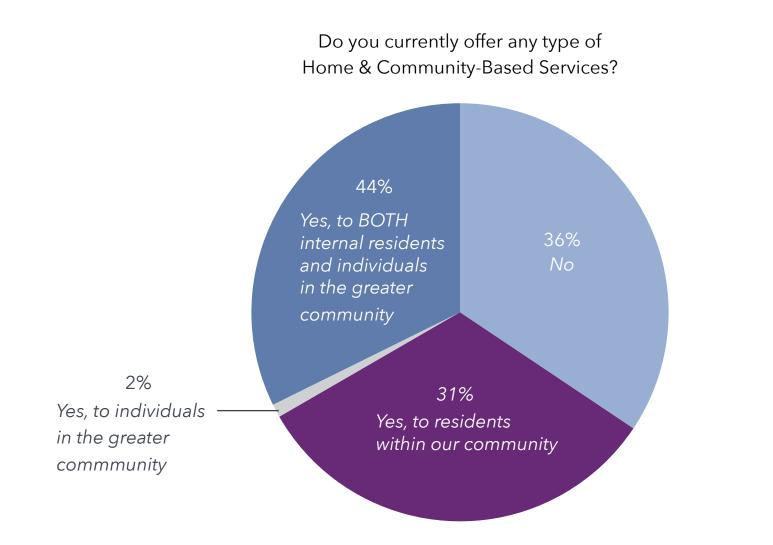
6-1a

Additional Listings: Single-Campus Senior Living Communities The Over 150

The LZ 150 stops at the 150th largest single-site campus, leaving a number of senior living communities just beyond the list's cut-off. The Over 150 represents organizations ranked from 151-200.

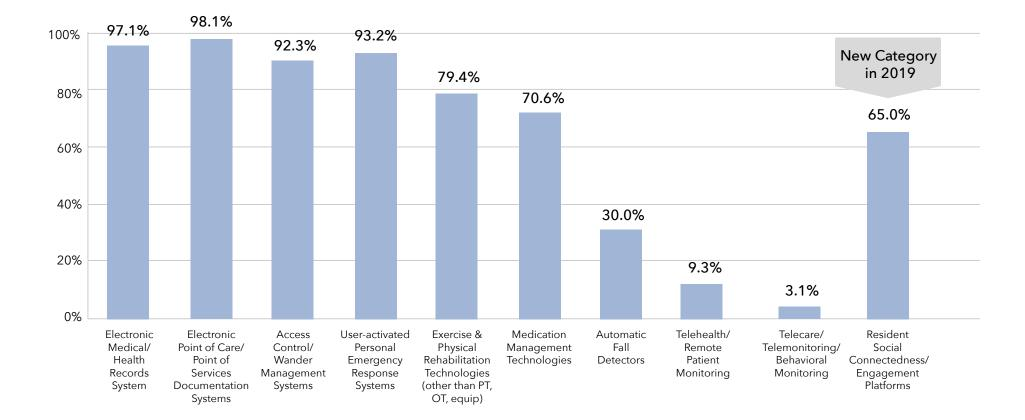
| Over 150 (320 to 285 Total Units) | Over 150 (282 to 240 Total Units) |
|--|---|
| Atherton Baptist Homes (CA) | Bartels Lutheran Home (IA) |
| Attic Angel Community (WI) | Beacon Hill at Eastgate (MI) |
| Bishop Drumm (IA) | Bethany Lutheran Health Services (IA) |
| Brevillier Village (PA) | Blakeford, Inc. (TN) |
| Brookhaven at Lexington (MA) | Brethren Care Village (OH) |
| Burcham Hills (MI) | Canterbury Court (GA) |
| California Armenian Homes and The Vineyards (CA) | Canterbury-on-the-Lake (MI) |
| Carleton-Willard Homes, Inc. (MA) | Central Baptist Village (IL) |
| Clare Oaks Senior Living (IL) | Channing House (CA) |
| Clement Manor, Inc. (WI) | Church of Christ Care Center (MI) |
| Duncaster, Inc. (CT) | Clark-Lindsey Village, Inc. (IL) |
| D'Youville Life & Wellness Community (MA) | Harbor's Edge (VA) |
| Edgewood (MA) | Hill View Retirement Community (OH) |
| Frasier (CO) | Holy Cross Village at Notre Dame (IN) |
| Ginger Cove (MD) | Keswick Multi-Care Center (MD) |
| Immanuel Lutheran Communities (MT) | Lambeth House (LA) |
| Piper Shores (ME) | Lourdes Senior Community (MI) |
| Spanish Cove Retirement Village (OK) | Milwaukee Catholic Home, Inc. (WI) |
| Spring Harbor at Green Island (GA) | Penick Village, Inc. (NC) |
| St. Martin's in the Pines (AL) | RiverMead (NH) |
| Swiss Village (IN) | Roland Park Place (MD) |
| The Methodist Oaks (SC) | South Carolina Episcopal Home at Still Hopes (SC) |
| The Sarah Community (MO) | Taylor Community (NH) |
| Waverly Heights Ltd. (PA) | The Briarwood Community (MA) |
| Woodland Pond at New Paltz (NY) | The Glen Retirement System (LA) |

Additional Listings: Single-Campus Senior Living Communities The Largest 150 Single-Campus Providers of HCBS



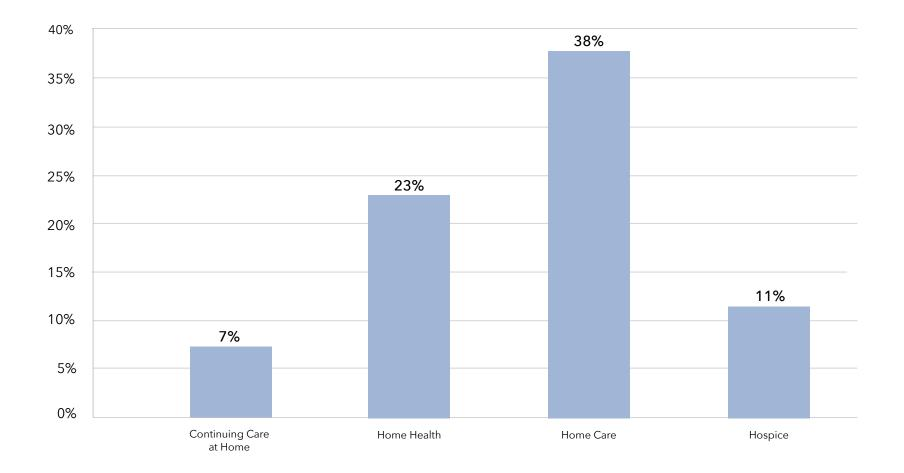
6-1c

Additional Listings: Single-Campus Senior Living Communities (Continued) Technology Adoption: The Largest 150 Single-Campus Providers



n = 71 (avg)

Additional Listings: The Largest 150 Single-Campus Senior Living Communities Offering: Hospice, Home Care, Home Health & Continuing Care at Home



n = 71 (avg)

| Rank | Rank | | | | | Summ | Summary of Market Rate Unit (as of 12/31/18) | | | | | |
|------|------|--|--|-----------------|-------|-------|---|-----|-----|----------|----------|----------|
| 2019 | 2018 | Campus | System/Health System Affiliation | City | State | Total | ILU | ALU | NCB | % ILU | % ALU | % NCB |
| 1 | 1 | Riderwood Village | National Senior Campuses | Silver Spring | MD | 2,169 | 1,809 | 246 | 114 | 83.4% | 11.3% | 5.3% |
| 2 | 3 | Shell Point Retirement Community | The Christian & Missionary Alliance Foundation, Inc. | Fort Myers | FL | 1,890 | 1,268 | 424 | 198 | 67.1% | 22.4% | 10.5% |
| 3 | 2 | Oak Crest | National Senior Campuses | Parkville | MD | 1,852 | 1,524 | 168 | 160 | 81.8% | 6.9% | 11.3% |
| 4 | 4 | Charlestown Community, Inc. | | Catonsville | MD | 1,815 | 1,484 | 125 | 206 | 81.8% | 6.9% | 11.3% |
| 5 | 5 | Greenspring Village | National Senior Campuses | Springfield | VA | 1,681 | 1,403 | 142 | 136 | 83.5% | 8.4% | 8.1% |
| 6 | 6 | Cedar Crest Village | National Senior Campuses | Pompton Plains | NJ | 1,649 | 1,455 | 81 | 113 | 88.2% | 4.9% | 6.9% |
| 7 | 7 | Ann's Choice | National Senior Campuses | Warminster | PA | 1,613 | 1,481 | 44 | 88 | 91.8% | 2.7% | 5.5% |
| 8 | 8 | John Knox Village | | Lee's Summit | MO | 1,606 | 996 | 180 | 430 | 63.0% | 9.8% | 27.2% |
| 9 | 9 | Brooksby Village | National Senior Campuses | Peabody | MA | 1,552 | 1,344 | 122 | 86 | 86.6% | 7.9% | 5.5% |
| 10 | 10 | Masonic Village at Elizabethtown | Masonic Villages of the Grand Lodge of Pennsylvania | Elizabethtown | PA | 1,547 | 961 | 133 | 453 | 62.1% | 8.6% | 29.3% |
| 11 | 12 | Maris Grove | National Senior Campuses | Glen Mills | PA | 1,294 | 1,117 | 89 | 88 | 86.3% | 6.9% | 6.8% |
| 12 | 14 | Fox Run | National Senior Campuses | Novi | MI | 1,279 | 1,147 | 88 | 44 | 89.7% | 6.9% | 3.4% |
| 13 | 11 | Seabrook Village | National Senior Campuses | Tinton Falls | NJ | 1,228 | 1,059 | 96 | 73 | 86.2% | 7.8% | 5.9% |
| 14 | 15 | Linden Ponds | National Senior Campuses | Hingham | MA | 1,218 | 1,086 | 110 | 22 | 89.2% | 9.0% | 1.8% |
| 15 | 13 | Asbury Methodist Village | Asbury Communities | Gaithersburg | MD | 1,200 | 810 | 133 | 257 | 82.2% | 9.2% | 8.5% |
| 16 | 22 | Ashby Ponds | National Senior Campuses | Ashburn | VA | 1,085 | 942 | 99 | 44 | 13.3% | 0.0% | 86.7% |
| 17 | 16 | Henry Ford Village | | Dearborn | MI | 1,041 | 856 | 96 | 89 | 79.2% | 5.1% | 15.7% |
| 18 | 17 | The Hebrew Home at Riverdale | | Riverdale | NY | 1,004 | 134 | 0 | 870 | 13.3% | 0.0% | 86.7% |
| 19 | 18 | Panorama | | Lacey | WA | 979 | 786 | 38 | 155 | 76.7% | 6.8% | 16.5% |
| 20 | 19 | John Knox Village of Florida, Inc. | | Pompano Beach | FL | 970 | 712 | 64 | 194 | 28.3% | 8.8% | 62.9% |
| 21 | 20 | Friendship Village of Schaumburg | Friendship Senior Options | Schaumburg | IL | 951 | 597 | 106 | 248 | 62.8% | 11.1% | 26.1% |
| 22 | 21 | Willow Valley Lakes Manor | Willow Valley Communities | Lancaster | PA | 934 | 706 | 143 | 85 | 61.0% | 20.1% | 18.9% |
| 23 | 32 | Wind Crest Village | National Senior Campuses | Highlands Ranch | СО | 909 | 908 | 0 | 0 | 56.5% | 11.0% | 32.6% |
| 24 | 23 | Cross Keys Village - The Brethren Home Community | | New Oxford | PA | 890 | 497 | 123 | 270 | 55.8% | 13.8% | 30.3% |
| 25 | 48 | Kissimmee Good Sam | The Evangelical Lutheran Good Samaritan Society | Kissimmee | FL | 884 | 675 | 39 | 170 | 41.6% | 0.0% | 58.4% |

| Rank | Rank | | | | | Summary of Market Rate Unit (as of 12/31/18) | | | | | | |
|------|------|---|------------------------------------|-----------------|-------|---|-----|-----|-----|-------|-------|----------|
| 2019 | 2018 | Campus | System/Health System Affiliation | City | State | Total | ILU | ALU | NCB | % ILU | % ALU | % NCB |
| 26 | 42 | Highland Springs | National Senior Campuses | Dallas | ΤХ | 869 | 869 | 0 | 0 | 72.4% | 11.5% | 16.1% |
| 27 | 24 | Westminster Canterbury Richmond | | Richmond | VA | 828 | 504 | 166 | 158 | 25.3% | 29.1% | 45.6% |
| 28 | 25 | St. John's Homes & Meadows | | Rochester | NY | 814 | 339 | 0 | 475 | 56.7% | 19.2% | 24.1% |
| 29 | 26 | Brethren Village | | Lititz | PA | 810 | 529 | 141 | 140 | 65.3% | 17.4% | 17.3% |
| 30 | 30 | Rogue Valley Manor | Pacific Retirement Services | Medford | OR | 806 | 605 | 97 | 104 | 65.9% | 18.4% | 15.7% |
| 31 | 27 | Mennonite Home Communities | | Lancaster | PA | 798 | 460 | 150 | 188 | 57.6% | 18.8% | 23.6% |
| 32 | 28 | Heritage Pointe | United Methodist Memorial Home | Warren | IN | 796 | 152 | 458 | 186 | 19.1% | 57.5% | 23.4% |
| 33 | 29 | Friendship Village of Tempe | | Tempe | AZ | 794 | 575 | 91 | 128 | 72.4% | 11.5% | 16.1% |
| 34 | 31 | Menorah Park Center for Senior Living | | Cleveland | OH | 790 | 200 | 230 | 360 | 25.3% | 29.1% | 45.6% |
| 35 | 33 | Charles E. Smith Life Communities | | Rockville | MD | 783 | 149 | 78 | 556 | 73.2% | 3.5% | 23.3% |
| 36 | 34 | Greencroft Goshen | Greencroft Communities | Goshen | IN | 778 | 409 | 129 | 240 | 52.6% | 16.6% | 30.8% |
| 37 | 35 | Glencroft Senior Living | | Glendale | AZ | 776 | 470 | 99 | 207 | 54.7% | 13.8% | 31.5% |
| 38 | 36 | Luther Manor | Luther Manor | Wauwatosa | WI | 762 | 381 | 158 | 223 | 50.0% | 20.7% | 29.3% |
| 39 | NR | The Wartburg Adult Care Community | | Mount Vernon | NY | 758 | 505 | 105 | 148 | 66.6% | 13.9% | 19.5% |
| 40 | 38 | Concordia at Cabot | Concordia Lutheran Ministries | Cabot | PA | 748 | 326 | 280 | 142 | 43.6% | 37.4% | 19.0% |
| 41 | 39 | Lakeview Village, Inc. | | Lenexa | KS | 747 | 549 | 26 | 172 | 73.5% | 3.5% | 23.0% |
| 42 | 43 | Western Home Communities Main Campus | Western Home Communities | Cedar Falls | IA | 747 | 407 | 200 | 140 | 82.7% | 9.8% | 7.5% |
| 43 | 41 | Indian River Estates East & West | Acts Retirement-Life Communities | Vero Beach | FL | 743 | 553 | 70 | 120 | 74.4% | 9.4% | 16.2% |
| 44 | 40 | Laclede Groves | Lutheran Senior Services | Webster Groves | MO | 742 | 360 | 132 | 250 | 48.5% | 17.8% | 33.7% |
| 45 | NR | Bethany Lutheran Village | | Dayton | OH | 739 | 383 | 109 | 247 | 51.8% | 14.7% | 33.4% |
| 46 | 44 | Passavant Retirement Community | Lutheran SeniorLife | Zelienople | PA | 729 | 256 | 214 | 259 | 70.4% | 18.6% | 11.0% |
| 47 | 46 | Willow Valley Manor North | Willow Valley Communities | Lancaster | PA | 711 | 472 | 107 | 132 | 53.4% | 16.8% | 29.8% |
| 48 | 37 | Otterbein Lebanon Retirement Community | Otterbein Senior Lifestyle Choices | Lebanon | ОН | 704 | 450 | 48 | 206 | 15.5% | 15.7% | 68.8% |
| 49 | 47 | Compass Park Indiana Masonic Home | | Franklin | IN | 702 | 120 | 317 | 265 | 73.5% | 12.2% | 14.3% |
| 50 | 49 | Atlantic Shores Cooperative Association | | Virginia Beach, | VA | 694 | 576 | 68 | 50 | 69.9% | 15.1% | 15.0% |

| Rank | Rank | | | | | Summ | | 1arket Ra 2/31/18 | te Units) | | | |
|-----------|------|--|------------------------------------|-----------------|-------|-------|-----|----------------------|---------------|--------|-------|----------|
| 2019 Rank | 2018 | Campus | System/Health System Affiliation | City | State | Total | ILU | ALU | NCB | % ILU | % ALU | % NCB |
| 51 | NR | MorseLife | | West Palm Beach | FL | 688 | 284 | 94 | 310 | 41.3% | 13.7% | 45.1% |
| 52 | 81 | Eagle's Trace | National Senior Campuses | Houston | ТΧ | 686 | 686 | 0 | 0 | 100.0% | 0.0% | 0.0% |
| 53 | 50 | Augustana Care Minneapolis | Cassi fka Augustana Care/Elim Care | Minneapolis | MN | 671 | 366 | 0 | 305 | 54.5% | 0.0% | 45.5% |
| 54 | 51 | Waverly Gardens | Presbyterian Homes & Services | North Oaks | MN | 669 | 77 | 429 | 163 | 11.5% | 64.1% | 24.4% |
| 55 | 53 | Tel Hai Retirement Community | | Honey Brook | PA | 665 | 439 | 87 | 139 | 66.0% | 13.1% | 20.9% |
| 56 | 52 | Raybrook Manor | Holland Home | Grand Rapids | MI | 665 | 299 | 265 | 101 | 45.0% | 39.8% | 15.2% |
| 57 | 54 | St. Ann's Community | St. Ann's Community | Rochester | NY | 662 | 120 | 120 | 422 | 18.1% | 18.1% | 63.7% |
| 58 | 55 | John Knox Village of Central Florida | | Orange City | FL | 654 | 455 | 49 | 150 | 69.6% | 7.5% | 22.9% |
| 59 | 56 | The Beatitudes Campus | | Phoenix | AZ | 652 | 459 | 121 | 72 | 72.2% | 13.0% | 14.8% |
| 60 | 57 | LindenGrove Communities | | Brookfield | WI | 650 | 0 | 189 | 461 | 76.2% | 23.8% | 0.0% |
| 61 | 63 | Landis Homes | Landis Communities | Lititz | PA | 646 | 462 | 81 | 103 | 74.7% | 15.3% | 10.0% |
| 62 | 59 | Army Residence Community | | San Antonio | ТХ | 637 | 468 | 78 | 91 | 67.6% | 3.1% | 29.4% |
| 63 | 58 | Miami Jewish Health | | Miami | FL | 637 | 99 | 100 | 438 | 45.0% | 27.3% | 27.7% |
| 64 | 60 | Loretto Brighton Campus | Loretto | Syracuse | NY | 633 | 0 | 79 | 554 | 0.0% | 12.5% | 87.5% |
| 65 | 61 | The Village in Gainesville | SantaFe Senior Living | Gainesville | FL | 630 | 497 | 133 | 0 | 78.9% | 21.1% | 0.0% |
| 66 | 62 | Garden Spot Village | Garden Spot Communities | New Holland | PA | 628 | 542 | 86 | 0 | 58.6% | 17.3% | 24.1% |
| 67 | 64 | Carolina Meadows, Inc. | | Chapel Hill | NC | 616 | 447 | 79 | 90 | 72.6% | 12.8% | 14.6% |
| 68 | 66 | Fellowship Square-Tucson Campus | Christian Care | Tucson | AZ | 615 | 555 | 60 | 0 | 69.9% | 9.1% | 21.0% |
| 69 | 65 | NewBridge on the Charles | Hebrew SeniorLife | Dedham | MA | 615 | 256 | 91 | 268 | 41.6% | 14.8% | 43.6% |
| 70 | 67 | Westminster Canterbury on Chesapeake Bay | | Virginia Beach | VA | 613 | 442 | 171 | 0 | 46.9% | 30.9% | 22.2% |
| 71 | 68 | La Posada at Park Centre Inc. | | Green Valley | AZ | 612 | 468 | 144 | 0 | 76.5% | 23.5% | 0.0% |
| 72 | 70 | Messiah Village | Messiah Lifeways | Mechanicsburg | PA | 610 | 275 | 157 | 178 | 45.1% | 25.7% | 29.2% |
| 73 | 71 | Copeland Oaks | | Sebring | ОН | 609 | 300 | 119 | 190 | 34.5% | 28.6% | 36.9% |
| 74 | NR | Ohio Living Breckenridge Village | Ohio Living | Willoughby | ОН | 603 | 453 | 42 | 108 | 75.1% | 7.0% | 17.9% |
| 75 | 72 | Brookview | Menno Haven | Chambersburg | PA | 599 | 358 | 89 | 152 | 59.8% | 14.9% | 25.4% |

| Rank | Rank | | | | | Summ | | 1arket Ra 12/31/18 | ate Units 3) | | | |
|------|------|---|--|---------------|-------|-------|-----|-----------------------|-----------------|-------|-------|----------|
| 2019 | 2018 | Campus | System/Health System Affiliation | City | State | Total | ILU | ALU | NCB | % ILU | % ALU | % NCB |
| 76 | 73 | Kirby Pines | | Memphis | TN | 590 | 426 | 74 | 90 | 72.2% | 12.5% | 15.3% |
| 77 | 75 | Altavita | | Riverside | CA | 589 | 440 | 90 | 59 | 72.2% | 9.1% | 18.7% |
| 78 | 74 | Springmoor Life Care Retirement Community | | Raleigh | NC | 589 | 398 | 18 | 173 | 51.7% | 36.1% | 12.2% |
| 79 | 85 | Moorings Park | Moorings Park | Naples | FL | 584 | 402 | 76 | 106 | 68.8% | 13.0% | 18.2% |
| 80 | 77 | Oakwood Village University Woods | Oakwood Lutheran Senior Ministries | Madison | WI | 577 | 382 | 100 | 95 | 68.8% | 13.1% | 18.1% |
| 81 | 76 | Concordia Village of Tampa | Concordia Lutheran Ministries | Tampa | FL | 577 | 249 | 165 | 163 | 43.2% | 28.6% | 28.2% |
| 82 | 79 | Twin Lakes Community | | Burlington | NC | 572 | 400 | 52 | 120 | 77.2% | 9.2% | 13.6% |
| 83 | 82 | Asbury Bethany Village | Asbury Communities | Mechanicsburg | PA | 569 | 400 | 100 | 69 | 70.3% | 17.6% | 12.1% |
| 84 | 84 | The Philadelphia Protestant Home | | Philadelphia | PA | 567 | 266 | 175 | 126 | 46.9% | 30.9% | 22.2% |
| 85 | 86 | Otterbein Franklin Retirement Community | Otterbein Senior Lifestyle Choices | Franklin | ОН | 563 | 264 | 91 | 208 | 46.9% | 16.2% | 36.9% |
| 86 | 78 | Bristol Village | National Church Residences | Waverly | ОН | 558 | 455 | 46 | 57 | 81.5% | 8.2% | 10.2% |
| 87 | 87 | Fellowship Square-Phoenix Campus | Christian Care | Phoenix | AZ | 558 | 404 | 86 | 68 | 72.4% | 15.4% | 12.2% |
| 88 | 97 | Croasdaile Village | The United Methodist Retirement Homes | Durham | NC | 557 | 413 | 30 | 114 | 25.2% | 15.0% | 59.8% |
| 89 | 88 | East Ridge Retirement Village | SantaFe Senior Living | Cutler Bay | FL | 557 | 247 | 176 | 134 | 44.3% | 31.6% | 24.1% |
| 90 | 89 | Presbyterian Village North | Presbyterian Communities and Services | Dallas | ТХ | 556 | 250 | 75 | 231 | 45.0% | 13.5% | 41.5% |
| 91 | NR | Richfield Retirement Community | | Salem | VA | 555 | 76 | 164 | 315 | 54.9% | 28.0% | 17.1% |
| 92 | 126 | Asbury Place Maryville | Asbury Communities | Maryville | TN | 554 | 261 | 92 | 201 | 47.1% | 16.6% | 36.3% |
| 93 | 91 | Masonicare at Ashlar Village | Masonicare | Wallingford | СТ | 553 | 362 | 191 | 0 | 56.9% | 25.0% | 18.1% |
| 94 | 90 | Friendship Village Sunset Hills | Friendship Village | St. Louis | MO | 551 | 372 | 61 | 118 | 67.5% | 11.1% | 21.4% |
| 95 | 92 | St. Camillus | | Wauwatosa | WI | 551 | 285 | 199 | 67 | 51.7% | 36.1% | 12.2% |
| 96 | 93 | St. Andrew's Estates North & South | Acts Retirement-Life Communities | Boca Raton | FL | 550 | 426 | 35 | 89 | 77.5% | 6.4% | 16.2% |
| 97 | 94 | Carroll Lutheran Village | Lutheran Social Ministries of Maryland fka Carroll Lutheran Village | Westminster | MD | 549 | 396 | 50 | 103 | 26.6% | 22.3% | 51.1% |
| 98 | 95 | Mayflower Gardens | Retirement Housing Foundation | Lancaster | CA | 548 | 500 | 0 | 48 | 91.2% | 0.0% | 8.8% |
| 99 | 96 | The Mennonite Village | | Albany | OR | 547 | 321 | 131 | 95 | 58.7% | 23.9% | 17.4% |
| 100 | 145 | Fountainview at Eisenburg Village | Los Angeles Jewish Home | Reseda | CA | 545 | 108 | 271 | 166 | 19.8% | 49.7% | 30.5% |

| Rank | Rank | | | | | | | larket Ra 2/31/18 | | | | |
|------|------|--|---|-------------------|-------|-------|-----|----------------------|-----|-------|-------|----------|
| 2019 | 2018 | Campus Sys | stem/Health System Affiliation | City | State | Total | ILU | ALU | NCB | % ILU | % ALU | % NCB |
| 101 | 98 | Rolling Green Village | | Greenville | SC | 544 | 420 | 50 | 74 | 77.2% | 9.2% | 13.6% |
| 102 | NR | Medford Leas | | Medford | NJ | 543 | 401 | 75 | 67 | 73.8% | 13.8% | 12.3% |
| 103 | 100 | The RiverWoods at Exeter The | RiverWoods Group | Exeter | NH | 542 | 393 | 71 | 78 | 72.5% | 13.1% | 14.4% |
| 104 | 101 | Phoebe Allentown Phoe | bebe Ministries | Allentown | PA | 541 | 88 | 58 | 395 | 16.3% | 10.7% | 73.0% |
| 105 | 102 | Casa de las Campanas | | San Diego | CA | 539 | 372 | 72 | 95 | 69.0% | 13.4% | 17.6% |
| 106 | 103 | Good Samaritan Village of Hastings The | Evangelical Lutheran Good Samaritan Society | Hastings | NE | 537 | 306 | 51 | 180 | 57.0% | 9.5% | 33.5% |
| 107 | 104 | Royal Oaks Life Care Community | | Sun City | AZ | 535 | 360 | 175 | 0 | 67.3% | 32.7% | 0.0% |
| 108 | 105 | Masonic Care Community | | Utica | NY | 535 | 135 | 80 | 320 | 25.2% | 15.0% | 59.8% |
| 109 | 106 | Mission Ridge / St. John's Lutheran Home St. J | John's Lutheran Ministries | Billings | MT | 534 | 122 | 226 | 186 | 22.8% | 42.3% | 34.8% |
| 110 | 107 | Westminster Place Pres | sbyterian Homes, Inc. | Evanston | IL | 531 | 255 | 88 | 188 | 48.0% | 16.6% | 35.4% |
| 111 | 133 | The Moorings of Arlington Heights Pres | sbyterian Homes, Inc. | Arlington Heights | IL | 530 | 268 | 163 | 99 | 50.6% | 30.8% | 18.7% |
| 112 | 109 | Luther Acres Senior-Living Community | nercare | Lititz | PA | 528 | 352 | 70 | 106 | 66.7% | 13.3% | 20.1% |
| 113 | 108 | Magnolia Manor of Americus Mag | gnolia Manor | Americus | GA | 528 | 105 | 187 | 236 | 19.9% | 35.4% | 44.7% |
| 114 | 110 | Windsor Park Manor Cov | venant Retirement Communities | Carol Stream | IL | 527 | 349 | 101 | 77 | 66.2% | 19.2% | 14.6% |
| 115 | 113 | Blue Skies of Texas East Blue | e Skies of Texas | San Antonio | ТΧ | 525 | 371 | 78 | 76 | 70.7% | 14.9% | 14.5% |
| 116 | 111 | Pine Run Community | | Doylestown | PA | 525 | 288 | 147 | 90 | 54.9% | 28.0% | 17.1% |
| 117 | 112 | Westminster Place - Presbyterian Homes Pres | sbyterian Homes, Inc. | Evanston | IL | 525 | 235 | 191 | 99 | 44.8% | 36.4% | 18.9% |
| 118 | 114 | Cristwood Retirement Community CRIS | STA Senior Living | Seattle | WA | 524 | 276 | 81 | 167 | 52.7% | 15.5% | 31.9% |
| 119 | 115 | Fleet Landing | | Atlantic Beach | FL | 523 | 354 | 99 | 70 | 67.7% | 18.9% | 13.4% |
| 120 | 116 | Boutwells Landing Pres | sbyterian Homes & Services | Oak Park Heights | MN | 520 | 316 | 96 | 108 | 60.8% | 18.5% | 20.8% |
| 121 | 143 | Lutheran Home Luth | neran Life Communities | Arlington Heights | IL | 520 | 0 | 136 | 384 | 0.0% | 26.2% | 73.8% |
| 122 | 117 | Givens Estates Campus Give | ens Estates | Asheville | NC | 518 | 387 | 61 | 70 | 74.7% | 11.8% | 13.5% |
| 123 | 118 | Londonderry Village | | Palmyra | PA | 518 | 378 | 40 | 100 | 73.0% | 7.7% | 19.3% |
| 124 | NR | Wesley Willows Wes | sley Willows | Rockford | IL | 517 | 260 | 166 | 91 | 50.3% | 32.1% | 17.6% |
| 125 | NR | Cardinal Carberry Campus Card | dinal Ritter Senior Services | Saint Louis | МО | 517 | 207 | 80 | 230 | 40.0% | 15.5% | 44.5% |

| Rank | Rank | | | | | Summ | | arket Ra 2/31/18 | te Units) | | | |
|----------|------|--|--|------------------------|-------------|--------------|------------|---------------------|---------------|----------------|----------------|--------------|
| 2019 | 2018 | C | Custom // Lookh Custom Affiliation | City | Ctata | Tetel | ILU | ALU | NCB | % ILU | % ALU | % NCB |
| ∼ 126 | 119 | Campus The Lutheran Home | System/Health System Affiliation | City Cape Girardeau | State MO | Total 515 | 110 137 | ALU 115 | 263 | % ILU 26.6% | % ALU 22.3% | NСВ 51.1% |
| 120 | 120 | Wesleyan Homes | | Georgetown | TX | 513 | 247 | 82 | 184 | 48.1% | 16.0% | 35.9% |
| 127 | 120 | Wesley Homes Des Moines | Wesley fka Wesley Homes | Des Moines | WA | 512 | 325 | 39 | 148 | 63.5% | 7.6% | 28.9% |
| | | | Homewood Retirement Centers | | | 512 | 296 | 39 96 | | 57.8% | 18.8% | 23.4% |
| 129 | 122 | | Homewood Retirement Centers | Hanover | PA | | - | - | 120 | | | |
| 130 | | The Advent Christian Village | | Dowling Park | FL | 510 | 309 | 40 | 161 | 60.6% | 7.8% | 31.6% |
| 131 | | The Buckingham | Senior Quality Lifestyles Corporation | Houston | TX | 510 | 308 | 110 | 92 | 60.4% | 21.6% | 18.0% |
| 132 | | Warm Hearth Village | | Blacksburg | VA | 509 | 299 | 150 | 60 | 58.7% | 29.5% | 11.8% |
| 133 | | Menno Village | Menno Haven | Chambersburg | PA | 509 | 224 | 89 | 196 | 44.0% | 17.5% | 38.5% |
| 134 | 127 | The Holmstad | Covenant Retirement Communities | Batavia | IL | 506 | 354 | 62 | 90 | 70.0% | 12.3% | 17.8% |
| 135 | 128 | 5 | Covenant Retirement Communities | Northbrook | 505 | 505 | 354 | 58 | 93 | 70.1% | 11.5% | 18.4% |
| 136 | 129 | The Holmstad | Covenant Retirement Communities | Batavia | IL | 504 | 352 | 62 | 90 | 69.8% | 12.3% | 17.9% |
| 137 | 130 | Walker Campus | Walker Methodist | Minneapolis | MN | 504 | 128 | 0 | 376 | 25.4% | 0.0% | 74.6% |
| 138 | 132 | Deerfield Episcopal Retirement Community, Inc. | | Asheville | NC | 502 | 378 | 62 | 62 | 75.3% | 12.4% | 12.4% |
| 139 | 134 | Riddle Village | | Media | PA | 499 | 364 | 49 | 86 | 72.9% | 9.8% | 17.2% |
| 140 | 136 | Breton Woods | Holland Home | Kentwood | MI | 497 | 424 | 15 | 58 | 85.3% | 3.0% | 11.7% |
| 141 | 135 | Havenwood Heritage Heights | United Church of Christ Retirement Community, Inc. | Concord | NH | 497 | 347 | 55 | 95 | 69.8% | 11.1% | 19.1% |
| 142 | NR | Manor Park | | Midland | ΤХ | 496 | 161 | 173 | 162 | 32.5% | 34.9% | 32.7% |
| 143 | NR | Meramec Bluffs | Lutheran Senior Services | Ballwin | МО | 495 | 289 | 78 | 128 | 58.4% | 15.8% | 25.9% |
| 144 | 142 | The Estates at Carpenters | | Lakeland | FL | 493 | 372 | 49 | 72 | 75.5% | 9.9% | 14.6% |
| 145 | 140 | Plantation Estates | Acts Retirement-Life Communities | Matthews | NC | 493 | 353 | 60 | 80 | 71.6% | 12.2% | 16.2% |
| 146 | 141 | Marquette | | Indianapolis | IN | 493 | 314 | 77 | 102 | 63.7% | 15.6% | 20.7% |
| 147 | NR | St. Joseph of the Pines Villas / Pine Knolls | Trinity Health Senior Communities | Southern Pines | NC | 493 | 288 | 40 | 165 | 58.4% | 8.1% | 33.5% |
| 148 | 138 | Beacon Hill | Lifespace Communities | Lombard | IL | 491 | 381 | 0 | 110 | 77.6% | 0.0% | 22.4% |
| 149 | NR | Presbyterian Homes and Services | Presbyterian Homes & Services (NY) | New Hartford | NY | 486 | 148 | 138 | 200 | 30.5% | 28.4% | 41.2% |
| 150 | 146 | | | Seattle | WA | 483 | 378 | 105 | 0 | 78.3% | 21.7% | 0.0% |
| | | | | | | | | | | 58.6% | 16.4% | 25.0% |

Additional Listings: Affordable Housing Providers The Largest Not-for-Profit Providers of Affordable Housing

| 2019 Aff Hsg Rank | 2018 Aff Hsg Rank | | | | |
|----------------------|----------------------|---|-------|--------|-------------|
| | пѕу капк | System Name | State | Units | Communities |
| 1 | 1 | National Church Residences | OH | 18,361 | 269 |
| 2 | 2 | Retirement Housing Foundation | CA | 11,984 | 137 |
| 3 | 3 | Volunteers of America | VA | 10,937 | 181 |
| 4 | 4 | Mercy Housing Inc. | СО | 8,206 | 125 |
| 5 | 5 | Christian Church Homes of Northern California | CA | 5,052 | 61 |
| 6 | 6 | Sustainable Housing for Ageless Generations (SHAG) | WA | 4,830 | 26 |
| 7 | 8 | HumanGood | CA | 4,781 | 59 |
| 8 | 7 | Elderly Housing Development and Operations Corporation | FL | 4,412 | 54 |
| 9 | 9 | Satellite Affordable Housing Associates | CA | 3,000 | 52 |
| 10 | 12 | Presby's Inspired Life | PA | 2,467 | 36 |
| 11 | 10 | TELACU Residential Management | CA | 2,399 | 33 |
| 12 | 11 | Christopher Homes | LA | 2,392 | 20 |
| 13 | 13 | Catholic Housing Management | FL | 2,246 | 14 |
| 14 | 16 | United Church Homes, Inc. | OH | 2,221 | 52 |
| 15 | 15 | CARING Housing Ministries | CA | 2,127 | 9 |
| 16 | 14 | Westminster Communities of Florida | FL | 2,043 | 10 |
| 17 | 17 | Wesley Living fka Wesley Housing Corporation of Memphis | TN | 2,000 | 28 |
| 18 | 18 | Embrace Living Communities | IL | 1,848 | 28 |
| 19 | 19 | Catholic Charities of Baltimore | MD | 1,790 | 24 |
| 20 | 20 | Springpoint Senior Living Inc. | NJ | 1,785 | 18 |
| 21 | 21 | Episcopal Retirement Services | ОН | 1,718 | 27 |
| 22 | 22 | Salvation Army Silvercrest Management of California | СА | 1,678 | 19 |
| 23 | 23 | Presbyterian Villages of Michigan | MI | 1,570 | 23 |
| 24 | 24 | Catholic Charities of the Archdiocese of Chicago | IL | 1,539 | 16 |
| 25 | 25 | The Evangelical Lutheran Good Samaritan Society | SD | 1,437 | 33 |

Additional Listings: Affordable Housing Providers (Continued) The Largest Not-for-Profit Providers of Affordable Housing

| 2019 Aff Hsg Rank | 2018 Aff Hsg Rank | | | 11.5 | |
|----------------------|----------------------|--|-------|-------|-------------|
| | | System Name | State | Units | Communities |
| 26 | 26 | Oklahoma City Housing Authority | OK | 1,396 | 10 |
| 27 | 27 | Victory Housing, Inc. | MD | 1,347 | 16 |
| 28 | 28 | Lutheran Social Services of Illinois | IL | 1,255 | 17 |
| 29 | 29 | New Samaritan Corporation | CT | 1,251 | 31 |
| 30 | 30 | Menorah Housing Foundation | CA | 1,221 | 18 |
| 31 | 31 | 2Life Communities fka Jewish Community Housing for the Elderly | MA | 1,200 | 4 |
| 32 | 32 | Selfhelp Community Services, Inc. | NY | 1,169 | 11 |
| 33 | 33 | Presbyterian Senior Living | PA | 1,140 | 17 |
| 34 | 34 | Pacific Retirement Services, Inc. | OR | 1,045 | 25 |
| 35 | 35 | Presbyterian SeniorCare Network | PA | 1,041 | 23 |
| 36 | 46 | Covia Communities | CA | 911 | 8 |
| 37 | 36 | Union Labor Retirement Association | OR | 900 | 6 |
| 38 | 37 | Wesley Woods Senior Living | GA | 890 | 5 |
| 39 | 38 | Lutheran Social Services of Central Ohio | ОН | 888 | 21 |
| 40 | 39 | Eskaton | CA | 828 | 13 |
| 41 | 41 | Christian Care Communities | KY | 783 | 11 |
| 42 | 40 | Hebrew SeniorLife, Inc. | MA | 765 | 3 |
| 43 | 42 | Avesta Housing | ME | 742 | 34 |
| 44 | 43 | Graceworks Lutheran Services | ОН | 708 | 18 |
| 45 | 44 | DePaul Housing Management Corporation | NY | 704 | 14 |
| 46 | 45 | Genacross Lutheran Services | ОН | 697 | 12 |
| 47 | 47 | Aging True | FL | 637 | 4 |
| 48 | NR | Cardinal Ritter Senior Services | MO | 622 | 10 |
| 49 | 48 | Sequoia Living fka Northern California Presbyterian Homes & Services | CA | 599 | 3 |
| 50 | 52 | Ecumen | MN | 580 | 12 |

Additional Listings: Affordable Housing Providers (Continued) The Largest Not-for-Profit Providers of Affordable Housing

| 2019 Aff | 2018 Aff | | | | |
|----------|----------|--|-------|-------|-------------|
| Hsg Rank | Hsg Rank | System Name | State | Units | Communities |
| 51 | 49 | St. Andrew's Resources for Seniors | MO | 566 | 12 |
| 52 | 50 | The New Jewish Home | NY | 550 | 5 |
| 53 | 51 | Community Housing Management Services | CA | 548 | 11 |
| 54 | 53 | Lesley Senior Communities | CA | 534 | 5 |
| 55 | 54 | Christian Concern Communities | PA | 516 | 6 |
| 56 | 55 | Presbyterian Homes of Georgia | GA | 510 | 3 |
| 57 | 56 | Lutheran Senior Services | MO | 495 | 6 |
| 58 | 59 | LSC Service Corp | ОН | 492 | 3 |
| 59 | 57 | Plano Community Home Sponsored Properties | TX | 474 | 4 |
| 60 | 58 | Jewish Senior Life of Metropolitan Detroit | MI | 445 | 4 |
| 61 | 60 | Lutheran Social Ministries of New Jersey, Inc. | NJ | 428 | 5 |
| 62 | 62 | Jewish Community Housing Corporation | NJ | 369 | 3 |
| 63 | 63 | Bethany Community Services, Inc. | MA | 364 | 3 |
| 64 | 79 | Givens Estates | NC | 362 | 2 |
| 65 | 100 | Loretto | NY | 361 | 8 |
| 66 | 64 | Trinity Health Senior Communities | MI | 361 | 6 |
| 67 | 66 | Phoebe Ministries | PA | 356 | 8 |
| 68 | 67 | Greencroft Communities | IN | 352 | 3 |
| 69 | 65 | Council for Jewish Elderly | IL | 342 | 5 |
| 70 | 68 | Samaritas | MI | 340 | 5 |
| 71 | 69 | Christian Care Management, Inc. | AZ | 339 | 3 |
| 72 | NR | Goodwill Industries Suncoast | FL | 335 | 5 |
| 73 | 70 | Diakon Lutheran Social Ministries | PA | 335 | 4 |
| 74 | 72 | Covenant Health, Inc. | MA | 332 | 1 |
| 75 | 71 | Family Housing Management Company | FL | 326 | 3 |

Additional Listings: Affordable Housing Providers (Continued) The Largest Not-for-Profit Providers of Affordable Housing

| 2019 Aff | 2018 Aff | | | | |
|----------|----------|--|-------|-------|-------------|
| Hsg Rank | Hsg Rank | System Name | State | Units | Communities |
| 76 | 61 | NCBA Housing Management Corporation | DC | 325 | 6 |
| 77 | 73 | Spokane Baptist Association Homes | WA | 321 | 2 |
| 78 | 74 | Methodist Retirement Communities | ТХ | 319 | 5 |
| 79 | 75 | Elderly Housing Management Corp.,Inc. | FL | 314 | 2 |
| 80 | 76 | United Methodist Communities | NJ | 300 | 5 |
| 81 | 77 | Presbyterian Homes and Services | MN | 289 | 3 |
| 82 | 81 | Ebenezer Society | MN | 274 | 3 |
| 83 | 82 | Porter Hills | MI | 270 | 6 |
| 84 | 88 | Transforming Age | WA | 259 | 8 |
| 85 | 83 | Santa Clara Methodist Retirement Foundation | CA | 254 | 2 |
| 86 | 84 | United Church Homes and Services | NC | 252 | 7 |
| 87 | 85 | Sholom | MN | 250 | 3 |
| 88 | 86 | Wellspring Lutheran Services | MI | 231 | 5 |
| 89 | NR | Immanuel | NE | 230 | 2 |
| 90 | 87 | United Methodist Retirement Communities, Inc. | MI | 228 | 3 |
| 91 | 78 | Lutheran SeniorLife | PA | 217 | 6 |
| 92 | 89 | Miravida Living, Inc. | WI | 217 | 3 |
| 93 | NR | Los Angeles Jewish Home | CA | 210 | 2 |
| 94 | 80 | Christian Health Care Center | NJ | 199 | 3 |
| 95 | NR | Woodmere Senior Housing and Crescent Park Senior Housing | NJ | 198 | 2 |
| 96 | 90 | Lutheran Social Services Group | NY | 196 | 6 |
| 97 | 91 | Asbury Communities, Inc. | MD | 187 | 2 |
| 98 | 92 | Saint Elizabeth Community | RI | 183 | 2 |
| 99 | NR | Avinity fka Twin Cities City Christian Homes | MN | 178 | 2 |
| 100 | NR | Jewish Senior Housing & Healthcare | NJ | 178 | 2 |

Additional Listings: Multi-Site Senior Living Providers Ranked by Total Market-Rate and Affordable Senior Living Units

| 2019 Combined MR & AFF | 2019 LZ200 | | | | | | | |
|------------------------------|---------------|--|-------|--------|--------|-------|-------|--------|
| Rank | Rank | System Name | State | Total | ILU | ALU | NCB | AFF |
| 1 | 1 | National Senior Campuses | MD | 20,513 | 17,764 | 1,556 | 1,193 | 0 |
| 2 | 41 | National Church Residences | ОН | 20,010 | 851 | 566 | 232 | 18,361 |
| 3 | 2 | The Evangelical Lutheran Good Samaritan Society | SD | 17,994 | 5,038 | 2,179 | 9,340 | 1,437 |
| 4 | 10 | Retirement Housing Foundation | CA | 16,081 | 2,645 | 841 | 611 | 11,984 |
| 5 | 26 | Volunteers of America | VA | 13,417 | 595 | 868 | 1,017 | 10,937 |
| 6 | 8 | HumanGood | CA | 9,495 | 2,911 | 887 | 916 | 4,781 |
| 7 | 3 | Acts Retirement Services, Inc. | PA | 8,626 | 6,121 | 980 | 1,525 | 0 |
| 8 | NR | Mercy Housing Inc. | СО | 8,206 | 0 | 0 | 0 | 8,206 |
| 9 | 4 | Presbyterian Homes and Services | MN | 8,113 | 3,994 | 2,352 | 1,478 | 289 |
| 10 | 5 | Ascension Living | MO | 7,881 | 1,957 | 1,203 | 4,562 | 159 |
| 11 | 6 | Trinity Health Senior Communities | MI | 6,738 | 2,228 | 1,102 | 3,047 | 361 |
| 12 | 12 | Westminster Communities of Florida | FL | 5,977 | 2,642 | 511 | 781 | 2,043 |
| 13 | NR | Christian Church Homes of Northern California | CA | 5,052 | 0 | 0 | 0 | 5,052 |
| 14 | 7 | Covenant Living Communities & Services | IL | 4,901 | 3,116 | 842 | 943 | 0 |
| 15 | NR | Sustainable Housing for Ageless Generations (SHAG) | WA | 4,830 | 0 | 0 | 0 | 4,830 |
| 16 | 15 | Presbyterian Senior Living | PA | 4,741 | 1,920 | 547 | 1,134 | 1,140 |
| 17 | 9 | Benedictine Health System | MN | 4,561 | 720 | 1,398 | 2,443 | 0 |
| 18 | NR | Elderly Housing Development and Operations Corporation | FL | 4,412 | 0 | 0 | 0 | 4,412 |
| 19 | 24 | Springpoint Senior Living Inc. | NJ | 4,331 | 1,753 | 302 | 491 | 1,785 |
| 20 | 20 | Pacific Retirement Services, Inc. | OR | 4,129 | 2,311 | 380 | 393 | 1,045 |
| 21 | 16 | Lutheran Senior Services | МО | 4,055 | 1,679 | 744 | 1,137 | 495 |
| 22 | 11 | Lifespace, Inc. | IA | 4,014 | 3,011 | 174 | 829 | 0 |
| 23 | 13 | Cassia fka Augustana Care/Elim Care | MN | 4,004 | 522 | 1,512 | 1,886 | 84 |
| 24 | 14 | The Kendal Corporation | PA | 3,640 | 2,516 | 612 | 512 | 0 |
| 25 | 57 | United Church Homes, Inc. | ОН | 3,602 | 336 | 275 | 770 | 2,221 |

Additional Listings: Multi-Site Senior Living Providers (Continued) Ranked by Total Market-Rate and Affordable Senior Living Units

| 2019 Combined MR & AFF Rank |]2019 LZ200 Rank | System Name | State | Total | ILU | ALU | NCB | AFF |
|--------------------------------------|------------------------|---|-------|-------|-------|-------|-------|-------|
| 26 | 17 | Asbury Communities, Inc. | MD | 3,540 | 2,120 | 501 | 732 | 187 |
| 27 | 18 | Ohio Living | ОН | 3,473 | 1,747 | 575 | 987 | 164 |
| 28 | 100 | Presby's Inspired Life | PA | 3,382 | 463 | 192 | 260 | 2,467 |
| 29 | 19 | The Carmelite System, Inc. | NY | 3,129 | 144 | 421 | 2,564 | 0 |
| 30 | NR | Satellite Affordable Housing Associates | CA | 3,000 | 0 | 0 | 0 | 3,000 |
| 31 | 21 | Front Porch Communities and Services | CA | 2,919 | 2,108 | 193 | 518 | 100 |
| 32 | 61 | Presbyterian Villages of Michigan | MI | 2,840 | 917 | 251 | 102 | 1,570 |
| 33 | 27 | Diakon Lutheran Social Ministries | PA | 2,745 | 918 | 531 | 961 | 335 |
| 34 | 28 | Christian Care Management, Inc. | AZ | 2,738 | 1,911 | 420 | 68 | 339 |
| 35 | 22 | Concordia Lutheran Ministries | PA | 2,712 | 912 | 1,137 | 663 | 0 |
| 36 | 33 | Ecumen | MN | 2,689 | 376 | 1,391 | 342 | 580 |
| 37 | 46 | Presbyterian SeniorCare Network | PA | 2,632 | 396 | 520 | 675 | 1,041 |
| 38 | 23 | Otterbein SeniorLife fka Otterbein Senior Lifestyle Choices | ОН | 2,626 | 1,123 | 476 | 1,027 | 0 |
| 39 | 25 | Masonic Villages of the Grand Lodge of Pennsylvania | PA | 2,509 | 1,566 | 259 | 684 | 0 |
| 40 | 47 | Covia Communities | CA | 2,500 | 1,076 | 137 | 376 | 911 |
| 41 | NR | TELACU Residential Management | CA | 2,399 | 0 | 0 | 0 | 2,399 |
| 42 | NR | Christopher Homes | LA | 2,392 | 0 | 0 | 0 | 2,392 |
| 43 | 45 | Hebrew SeniorLife, Inc. | MA | 2,357 | 659 | 119 | 814 | 765 |
| 44 | 51 | Eskaton | CA | 2,334 | 392 | 688 | 426 | 828 |
| 45 | 29 | Presbyterian Manors of Mid-America, Inc. | KS | 2,325 | 920 | 563 | 842 | 0 |
| 46 | 160 | Episcopal Retirement Services | ОН | 2,294 | 267 | 115 | 194 | 1,718 |
| 47 | NR | Catholic Housing Management | FL | 2,246 | 0 | 0 | 0 | 2,246 |
| 48 | 37 | Greencroft Communities | IN | 2,189 | 639 | 588 | 610 | 352 |
| 49 | 30 | Shell Point Reitrement Community | FL | 2,183 | 1,406 | 449 | 328 | 0 |
| 50 | 31 | Christian Horizons | MO | 2,181 | 383 | 312 | 1,486 | 0 |

Additional Listings: Multi-Site Senior Living Providers (Continued) Ranked by Total Market-Rate and Affordable Senior Living Units

| 2019 Combined | 2019 | | | | | | | |
|------------------|---------------|--|-------|-------|-------|-------|-------|-------|
| MR & AFF Rank | LZ200 Rank | System Name | State | Total | ILU | ALU | NCB | AFF |
| 51 | 32 | Senior Quality Lifestyle Corporation | TX | 2,139 | 1,236 | 462 | 441 | 0 |
| 52 | NR | CARING Housing Ministries | CA | 2,127 | 0 | 0 | 0 | 2,127 |
| 53 | 35 | Franciscan Communities, Inc. | IL | 2,084 | 739 | 436 | 770 | 139 |
| 54 | 38 | Transforming Age | WA | 2,076 | 1,177 | 578 | 62 | 259 |
| 55 | 34 | Willow Valley Communities | PA | 2,049 | 1,552 | 214 | 283 | 0 |
| 56 | 40 | Loretto | NY | 2,045 | 210 | 551 | 923 | 361 |
| 57 | NR | Wesley Living fka Wesley Housing Corporation of Memphis | TN | 2,000 | 0 | 0 | 0 | 2,000 |
| 58 | 42 | Covenant Health, Inc. | MA | 1,968 | 0 | 364 | 1,272 | 332 |
| 59 | NR | Embrace Living Communities | IL | 1,848 | 0 | 0 | 0 | 1,848 |
| 60 | 36 | Homewood Retirement Centers | MD | 1,838 | 1,115 | 272 | 451 | 0 |
| 61 | NR | Catholic Charities of Baltimore | MD | 1,790 | 0 | 0 | 0 | 1,790 |
| 62 | 39 | ArchCare | NY | 1,782 | 0 | 59 | 1,723 | 0 |
| 63 | 96 | Christian Care Communities | KY | 1,713 | 365 | 160 | 405 | 783 |
| 64 | 49 | Providence Life Services | IL | 1,687 | 725 | 801 | 0 | 161 |
| 65 | NR | Salvation Army Silvercrest Management of California | CA | 1,678 | 0 | 0 | 0 | 1,678 |
| 66 | 43 | Bethesda Senior Living Communities | СО | 1,621 | 155 | 1,466 | 0 | 0 |
| 67 | 44 | WesleyLife | IA | 1,594 | 765 | 338 | 491 | 0 |
| 68 | 48 | Lutheran Life Communities | IL | 1,551 | 408 | 360 | 783 | 0 |
| 69 | 93 | Sequoia Living fka Northern California Presbyterian Homes & Services | CA | 1,545 | 702 | 103 | 141 | 599 |
| 70 | NR | Catholic Charities of the Archdiocese of Chicago | IL | 1,539 | 0 | 0 | 0 | 1,539 |
| 71 | 50 | Baptist Village Communities | ОК | 1,521 | 939 | 257 | 325 | 0 |
| 72 | 72 | Phoebe Ministries | PA | 1,519 | 370 | 259 | 534 | 356 |
| 73 | 62 | Immanuel | NE | 1,498 | 645 | 393 | 230 | 230 |
| 74 | 52 | Magnolia Manor, Inc. | GA | 1,483 | 339 | 335 | 809 | 0 |
| 75 | 53 | Mississippi Methodist Senior Services, Inc. | MS | 1,459 | 788 | 338 | 320 | 13 |

Additional Listings: Multi-Site Senior Living Providers (Continued) Ranked by Total Market-Rate and Affordable Senior Living Units

| 2019 Combined MR & AFF | 2019 LZ200 | | | | | | | |
|------------------------------|---------------|---------------------------------------|-------|-------|-----|-----|-----|-------|
| Rank | Rank | System Name | State | Total | ILU | ALU | NCB | AFF |
| 76 | 58 | Masonicare | CT | 1,430 | 651 | 309 | 366 | 104 |
| 77 | 54 | Presbyterian Homes | IL | 1,411 | 854 | 196 | 361 | 0 |
| 78 | 76 | Methodist Retirement Communities | TX | 1,407 | 504 | 331 | 253 | 319 |
| 79 | 109 | St. Andrew's Resources for Seniors | MO | 1,405 | 379 | 179 | 281 | 566 |
| 80 | 55 | Buckner Retirement Services, Inc. | ТХ | 1,398 | 829 | 280 | 289 | 0 |
| 81 | 56 | Bethesda Health Group, Inc. | MO | 1,396 | 733 | 78 | 585 | 0 |
| 82 | NR | Oklahoma City Housing Authority | ОК | 1,396 | 0 | 0 | 0 | 1,396 |
| 83 | 110 | The New Jewish Home | NY | 1,388 | 24 | 0 | 814 | 550 |
| 84 | 187 | Wesley Woods Senior Living | GA | 1,367 | 361 | 93 | 23 | 890 |
| 85 | NR | Victory Housing, Inc. | MD | 1,347 | 0 | 0 | 0 | 1,347 |
| 86 | 75 | Lutheran SeniorLife | PA | 1,340 | 489 | 192 | 442 | 217 |
| 87 | 65 | SpiriTrust Lutheran | PA | 1,323 | 557 | 315 | 344 | 107 |
| 88 | 59 | SantaFe Senior Living Inc. | FL | 1,306 | 876 | 316 | 114 | 0 |
| 89 | 60 | Lutheran Service Carolinas | NC | 1,302 | 311 | 259 | 732 | 0 |
| 90 | 63 | Wesley Enhanced Living | PA | 1,297 | 629 | 246 | 360 | 62 |
| 91 | 157 | Genacross Lutheran Services | ОН | 1,295 | 142 | 171 | 285 | 697 |
| 92 | 73 | Walker Methodist | MN | 1,280 | 579 | 212 | 349 | 140 |
| 93 | 102 | Givens Estates | NC | 1,256 | 673 | 91 | 130 | 362 |
| 94 | NR | Lutheran Social Services of Illinois | IL | 1,255 | 0 | 0 | 0 | 1,255 |
| 95 | NR | New Samaritan Corporation | СТ | 1,251 | 0 | 0 | 0 | 1,251 |
| 96 | NR | Menorah Housing Foundation | CA | 1,221 | 0 | 0 | 0 | 1,221 |
| 97 | 64 | BHI Senior Living, Inc. | IN | 1,220 | 289 | 611 | 320 | 0 |
| 98 | 66 | Friendship Senior Options | IL | 1,215 | 751 | 181 | 283 | 0 |
| 99 | 91 | United Church Homes and Services | NC | 1,205 | 535 | 90 | 328 | 252 |
| 100 | 67 | American Baptist Homes of the Midwest | MN | 1,200 | 374 | 209 | 617 | 0 |



Closing Thoughts

In closing, the largest not-for-profit senior living organizations continue to grow and evolve with the changing landscape. This year, we had a number of single-site providers grow into multi-site organizations and join the LZ 200 primary rankings. We continue to see that for today's not-for-profits, growth is primarily being driven through community expansions and affiliations. Providers remain committed to home and community-based service platforms and the largest providers of those services continue to grow their annual revenue obtained from these services. Technology adoption will continue to be tracked as providers maintain existing platforms and explore investments into emerging solutions. It is our hope that this publication fully captures the behaviors and patterns of today's not-for-profit senior living providers and serves to enhance awareness among providers, business firms, associations, and other related partners.



200 200 200 200 200 200 200 200 200



The nation's 200 largest not-for-profit senior living multi-sites, government-subsidized housing multi-sites and single campuses

2019



